


年報 2006 Annual Report

(STOCK CODE 股份代號: 349)







# 事回顧 Event Highlights

# 一月 January

- 參與Barclays Bank PLC 所發行之[Innobond Series II」分銷活動。
- Participated in the distribution of "Innobond Series II", which was issued by Barclays Bank PLC.

### 三月 March

- 搬遷擴充銅鑼灣分行,並於該分行設立證券服務
- 成為少數首批向個人客戶提供人民幣往來賬戶服 務之香港銀行。
- 成功與中國工商銀行香港分行信用卡業務合併。
- 為香港按揭證券有限公司安排歷來首項綜合利率
- Relocated and expanded our Causeway Bay Branch in which a Securities Services Centre was established.
- Became one of the first few banks in Hong Kong to introduce RMB Current Account service to personal customers.
- Successfully merged with the credit card business of ICBC, Hong Kong Branch.
- Arranged a debut Composite Interest Rate Notes Issue for The Hong Kong Mortgage Corporation Limited.

# 五月 May

- 擔任中國銀行有限公司首次公開招股之其中 -家收款銀行。
- Acted as one of the receiving banks for the IPO of Bank of China Limited.

PHINES (A) ICBC

#### 八月 August



#### 三月 March



# 二月 February

- 獲香港社會服務聯會頒發「商界展關懷」 標誌。
- 參與香港明愛舉辦之「2006明愛新春慈善 步行」活動。
- Awarded the "Caring Company" status by The Hong Kong Council of Social Service.
- Participated in the Walkathon 2006 of Caritas-Hong Kong

# 四月 April

- 為冠君產業信託之72億港元銀團貸款擔任 牽頭經辦人,以收購中環花旗銀行廣場。 這是當時香港歷來最大之房地產投資信託 融資。
- Acted as Lead Manager of HK\$7.2 billion syndicated Ioan for Champion REIT to acquire Citibank Plaza in Central. This was the largest ever REIT related financing in Hong Kong.

# 六月 June

- 搬遷及擴充北角分行。為恆基兆業地產有限公司之1百33億5千萬 港元銀團貸款擔任牽頭經辦人。這是當時 歷來最大之港元銀團貸款。
- · Relocated and expanded our North Point Branch.
- Acted as Lead Manager of HK\$13.35 billion syndicated loan for Henderson Land Development Company Limited. This was the largest Hong Kong dollar syndicated loan in history.

# 七月 July

- 本銀行舉辦第三屆中國遊學團[中原古都-河 南遊學團」。共有50名參加者包括中學生、 社工、教師及銀行員工,參加為期七天之遊 學團,舉辦成功,
- · Organised the Bank's third China Study Tour entitled "Ancient Capitals in Central Plains -Henan Study Tour". 50 participants including secondary school students, social workers, teachers and bank staff joined the 7-day study tour, which was concluded successfully.

# 九月 September

- 推出電子化首次公開招股服務,客戶反應 良好。
- 參與由香港按揭證券有限公司發行之「香港 按揭證券有限公司零售債券」分銷活動
- 主辦中國房地產投資講座,地點為中環新旗
- · Launched e-IPO services, which are well received by customers.
- Participated in the distribution of "HKMC Retail Bond", which was issued by The Hong Kong Mortgage Corporation Limited.
- Organised a China Property Investment Seminar, which was held in our new flagship branch at Central

### 十一月 November

- 聯同按揭證券有限公司管理集團之全資附屬公司Bauhinia MBS Limited 合作,安排首批部分無擔保按揭證券發行。
- 贊助慈善舞蹈表演《笑傲江湖》,籌得善款惠澤香港明愛及香港 無蹈團
- 擔任中國通信服務有限公司首次公開招股之主要收款銀行。
- Joined the management group of Hong Kong Mortgage Corporation Limited's wholly-owned subsidiary, Bauhinia MBS Limited, to arrange the first-ever partially un-guaranteed mortgage-backed securities
- Charity Dance Performance "The Smiling, Proud Wanderer" was held to raise fund for Caritas-Hong Kong and Hong Kong Dance Company.
- Acted as the main receiving bank for the IPO of China Communications Services Corporation Limited.



# 八月 August

- 主席姜建清博士主持中環分行開幕典禮。 搬遷擴充後,該分行已成為本銀行旗艦分 行,更特設財富管理中心。
- 設立全新葵芳分行。
- Chairman Dr. Jiang Jianqing officiated the grand opening of the relocated and expanded Central Branch, our flagship branch in which a dedicated Wealth Management Centre was established.
- Established a brand new Kwai Fong Branch.

# 十月 October

- 獨家為一項國際銀團安排6億港元無追索權
- 銀團貸款,在香港國際機場毗鄰興建酒店。 獲委任為中國工商銀行有限公司首次公開 招股之主要收款銀行及唯一外幣賬戶開立 銀行。
- 全體員工與銀行客戶踴躍支持明愛籌款賣 物會及售賣抽獎券活動,為香港明愛籌募
- Solely arranged a HK\$600 million non-recourse syndicated loan for an international consortium to build a hotel next to the Hong Kong International
- Appointed as the main receiving bank and the sole foreign currency account opening bank for the IPO of Industrial and Commercial Bank of China
- · Actively participated in the Caritas bazaar and raffle ticket sales by all staff and customers to raise fund for Caritas-Hong Kong.

# 十二月 December

- 獲財資市場公會委任為其中一家為路透有限公司提供每日報價 之銀行,以便計算美元/港元即期匯率及人民幣掉期伸引利率 定價。
- 擔任民安(控股)有限公司首次公開招股之主要收款銀行。
- Appointed by the Treasury Markets Association ("TMA") as one of the contributing banks to provide the price quotes for Reuters Limited to calculate the Spot USD/HKD and RMB Swap Offer Rate ("CNY SOR") Fixings on a daily basis.
- Acted as the main receiving bank for the IPO of The Ming An (Holdings) Company Limited.



# 目錄

2	銀行簡介	3	Company Profile
4	公司資料	5	Corporate Information
6	財務概況	6	Financial Performance
13	主席獻辭	31	Chairman's Statement
15	管理層討論與分析	33	Management's Discussion & Analysis
25	董事及高層管理人員簡歷	45	Biographical Details of Directors & Senior Management
48	董事會報告	48	Report of the Directors
58	企業管治報告	58	Corporate Governance Report
68	獨立核數師報告書	68	Independent Auditors' Report
70	綜合損益表	70	Consolidated Income Statement
71	綜合資產負債表	71	Consolidated Balance Sheet
72	資產負債表	72	Balance Sheet
73	綜合權益變動表	73	Consolidated Statement of Changes in Equity
74	綜合現金流量表	74	Consolidated Cash Flow Statement
76	賬目附註	76	Notes to the Accounts
178	附加財務資料	178	Supplementary Financial Information
192	股東週年大會通告	192	Notice of Annual General Meeting
196	分行、附屬及聯營公司	196	Branches, Subsidiaries and Associate

Contents

# Company Profile

#### INDUSTRIAL AND COMMERCIAL BANK OF CHINA (ASIA) LIMITED

Industrial and Commercial Bank of China (Asia) Limited ("ICBC (Asia)"), a group member of Industrial and Commercial Bank of China Limited ("ICBC") enjoys ample support in various areas such as funding, settlement, information technology and credit card business.

ICBC (Asia), formerly known as Union Bank of Hong Kong Limited, was established in Hong Kong in 1964 and publicly listed in 1973 (Stock Code: 349). Over the years, the Bank offered new and diversified banking services to its customers. Following the Bank's change of name to "Industrial and Commercial Bank of China (Asia) Limited" on 21 August 2000, the Bank has become a member of ICBC.

In July 2001, ICBC injected the corporate banking business of its Hong Kong Branch into ICBC (Asia). By doing so, it expanded ICBC (Asia)'s customer base, improved its deposits and loans portfolio and also diversified its product mix. Such transfer of business therefore led to a substantial enhancement of the competitive edge of ICBC (Asia). The Bank has since become the flagship of ICBC in developing overseas business.

ICBC (Asia) acquired Fortis Bank Asia HK's retail and commercial banking operations on 30 April 2004. Fortis Bank Asia HK has been renamed Belgian Bank and become a wholly-owned subsidiary of ICBC (Asia). In October 2005, Belgian Bank, Hong Kong Branch is legally merged into ICBC (Asia). In 2005, ICBC (Asia) acquired Chinese Mercantile Bank which becomes a wholly-owned subsidiary and focuses on RMB business.

On 23 November 2005, ICBC (Asia) was assigned A2/Prime-1 long-term/short-term deposit ratings and D+ Bank Financial Strength Rating (BFSR) by Moody's Investors Service.

With the nationwide branch network, leadership and expertise provided by ICBC, ICBC (Asia) will continue to offer a range of banking and financial services, including various types of deposits and loans, trade finance, remittance, settlement, commercial and industrial finance, syndicated loans, inward and outward bills of exchange, China business advisory and financial services, securities business and bullion brokerage services as well as insurance agency services.

# **Corporate Information**

#### **BOARD OF DIRECTORS**

Jiang Jianqing (Chairman) Wang Lili (Vice Chairman)

**Zhu Qi** (Managing Director & Chief Executive Officer)

**Chen Aiping** (Non-executive Director)

Wong Yuen Fai

(Director & Deputy General Manager)

**Zhang Yi** (Director & Deputy General Manager)

Damis Jacobus Ziengs (Non-executive Director)

Wong Yue Chim, Richard, S.B.S., J.P.

(Independent Non-executive Director)

Tsui Yiu Wa, Alec

(Independent Non-executive Director)

Yuen Kam Ho, George, FHKIoD

(Independent Non-executive Director)

#### COMPANY SECRETARY

Cheng Pui Ling, Cathy

#### **AUDIT COMMITTEE**

Wong Yue Chim, Richard, S.B.S., J.P.

(Independent Non-executive Director & Chairman)

Yuen Kam Ho, George, FHKIoD

(Independent Non-executive Director & Alternate Chairman)

Tsui Yiu Wa, Alec

(Independent Non-executive Director)

Chen Aiping (Non-executive Director)

#### REMUNERATION COMMITTEE

Yuen Kam Ho, George, FHKIoD

(Independent Non-executive Director & Chairman)

Wong Yue Chim, Richard, S.B.S., J.P.

(Independent Non-executive Director)

Tsui Yiu Wa, Alec

(Independent Non-executive Director)

Chen Aiping (Non-executive Director)

Damis Jacobus Ziengs (Non-executive Director)

#### NOMINATION COMMITTEE

Tsui Yiu Wa, Alec

(Independent Non-executive Director & Chairman)

Yuen Kam Ho, George, FHKIoD

(Independent Non-executive Director)

Chen Aiping (Non-executive Director)

#### SENIOR MANAGEMENT

Zhu Qi (Managing Director & Chief Executive Officer)

Wong Yuen Fai

(Director & Deputy General Manager)

**Zhang Yi** (Director & Deputy General Manager)

Kong Xiang Guo (Deputy General Manager)

**Fung Siu Ming** 

(Deputy General Manager & Chief Risk Officer)

Leung Ming Hym, Peter

(Assistant General Manager & Chief Financial Officer)

#### **SOLICITORS**

Herbert Smith

23/F., Gloucester Tower

15 Queen's Road Central

Hong Kong

Telephone: 2845 6639

Facsimile: 2845 9099

#### **AUDITORS**

**Ernst & Young** 

18/F., Two International Finance Centre

8 Finance Street

Central

Hong Kong

Telephone: 2846 9888

Facsimile: 2868 4432

#### REGISTRAR

**Tengis Limited** 

26/F., Tesbury Centre

28 Queen's Road East

Wanchai

Hong Kong

Telephone: 2980 1888

Facsimile: 2810 8185

#### REGISTERED OFFICE

33/F., ICBC Tower

3 Garden Road, Central

Hong Kong

Telephone: 2588 1188 Facsimile: 2805 1166

Telex: 73264 ICBCA HX Post Box: GPO Box 872

SWIFT: UBHKHKHH

English version of this Annual Report can be accessed through the internet at: http://www.icbcasia.com/eng/

investor/report/report\_a.shtml

# 財務概況 Financial Performance

二零零六年財務摘要	2006 Financial Highlights
-----------	---------------------------

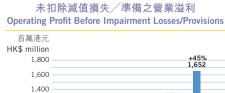
<b>全年</b> (百萬港元)	For the Year (in HK\$ million)	2006	2005	變動百分比 % Change	
淨利息收入	Net Interest Income	Net Interest Income		1,316	41%
淨收費及佣金收入	Net Fee and Commission Income		1,853 562	403	39%
其他營業收入	Other Operating Income		182	314	-42%
營業支出	Operating Expenses		945	890	6%
貸款減值損失	Impairment Losses on Loans				
	and Advances		132	6	2100%
除税前溢利	Profit before Tax		1,603	1,208	33%
税項	Tax		357	227	57%
股東應佔溢利	Profit Attributable to Equity Holders	S	1,246	981	27%
於年結日(百萬港元)	At Year End (in HK\$ million)		2006	重報 As restated 2005	變動百分比 % Change
			75,746		
貸款及墊款		Loans and Advances		70,406	8%
資產總值		Total Assets		115,782	26%
存款總額	Total Deposits		108,345	70,341	54%
股東權益總額	Total Equity		11,085	9,870	12%
財務比率	Financial Ratios		2006	2005	
資本充足比率(經調整)	Capital Adequacy (Adjusted)		16.0%	15.7%	
全年平均流動資金比率	Average Liquidity for the Year		44.1%	36.5%	
成本對收入比率	Cost to Income		36.4%	43.8%	
貸款對存款比率	Loans to Deposits		68.6%	97.4%	
財務誌要	Financial Calendar				
公佈末期業績	Final Results Announcement	二零零十	年三月二十日	20 M	arch 2007
年報寄發日期	Posting Date for Annual Report				oril 2007
暫停股份登記期間	Share Register Closing Period	·			May 2007
股東週年大會日期	Date of Annual General Meeting				ay 2007
股息派發日期	Dividend Payment Date	二零零七年六月八日前後			about
•	-			une 2007	

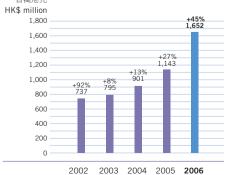
#### Financial Performance 財務概況

五年財務概況 F	ive Y	ear S	ummary
----------	-------	-------	--------

— 1 X3 35 15050						
全年(百萬港元)	For the Year (in HK\$ million)	2006	2005	2004	2003	2002
淨利息收入 淨收費及佣金收入 其他營業收入 營業支出 呆壞賬(回撥)/撥備	Net Interest Income Net Fee and Commission Income Other Operating Income Operating Expenses (Write-back of)/Charge for Bad	1,853 562 182 945	1,316 403 314 890	1,275 271 99 744	823 262 59 314	689 329 62 307
貸款減值損失	and Doubtful Debts Impairment Losses on Loans	-	_	(22)	129	182
除税前溢利 税項 股東應佔溢利	and Advances Profit before Tax Tax Profit Attributable to Equity	132 1,603 357	6 1,208 227	936 176	- 645 123	- 571 96
双来感口 <u></u> 一种	Holders	1,246	981	760	522	475
每股計(港元)	Per Share (in HK\$)	2006	2005	2004	2003	2002
每股基本盈利 每股股息	Basic Earnings per Share Dividend per Share	1.11 0.66	0.91 0.53	0.80 0.45	0.71 0.38	0.69 0.35
於年結日(百萬港元)	At Year End (in HK\$ million)	2006	重報 As restated 2005	2004	2003	2002
貸款及墊款 資產總額 存款總額 股東資金	Loans and Advances Total Assets Total Deposits The Equity Holders' Funds	75,746 146,392 108,345 11,085	70,406 115,782 70,341 9,870	62,740 99,344 63,404 8,541	41,811 75,320 42,307 5,917	32,874 62,262 40,180 5,907
財務比率	Financial Ratios	2006	重報 As restated 2005	2004	2003	2002
資本充足比率(經調整) 全年平均流動資本 貸款對資產總額比率 貸款對資產總額比率 減值貸款/不履約貸款比率 組合/一般撥備覆蓋率* 成本對收率 派息比率 平均資產回報率 平均資通股本回報率	Capital Adequacy (Adjusted) Average Liquidity for the Year Loans to Deposits Loans to Total Assets Impaired Loan/NPL ratio Collective/General Provision Coverage* Cost to Income Dividend Payout Return on Average Assets Return on Average Common Equity	16.0% 44.1% 68.6% 51.7% 1.2% 0.8% 36.4% 59.5% 1.0% 12.4%	15.7% 36.5% 97.4% 61.0% 0.9% 0.8% 43.8% 60.6% 0.9%	17.4% 37.8% 94.9% 63.2% 1.3% 0.8% 41.9% 62.0% 0.9% 10.3%	16.7% 41.3% 96.0% 55.5% 1.7% 0.8% 27.4% 66.4% 0.8% 10.2%	17.8% 35.9% 80.0% 52.8% 0.9% 28.5% 61.0% 1.0%

<sup>\*</sup> 包括「法定儲備」







<sup>\*</sup> Including "Regulatory Reserve"

# 財務概況 Financial Performance

posits

1.	按類別劃分	1.	By Type	2006	2005
	活期		Current	3.7%	4.9%
	儲蓄		Savings	12.4%	14.5%
	定期		Fixed	83.9%	80.6%
	合計		Total	100.0%	100.0%
2.	按剩餘到期日劃分	2.	By Remaining Maturity	2006	2005
	須於要求時即時償還		Repayable on Demand	16.1%	19.5%
	三個月或以下		Three Months or Less	80.8%	76.9%
	一年或以下但超過三個	月	One Year or Less, but Over Three Months	2.8%	2.9%
	五年或以下但超過一年		Five Years or Less, but Over One Year	0.3%	0.7%
	合計		Total	100.0%	100.0%
3.	按貨幣劃分	3.	By Currency	2006	2005
	港元		HKD	55.1%	51.9%
	美元		USD	42.5%	39.7%
	其他		Others	2.4%	8.4%
	合計		Total	100.0%	100.0%
其他	也營業收入	Oth	ner Operating Income		
				2006	2005
外匯	<b>正</b> 交易收益淨額	Net	Gain from Foreign Exchange Activities	70.5%	63.4%
證券			Gain from Securities, Derivatives and		
其	其他金融工具	С	ther Financial Instruments	2.5%	29.8%
投資	資證券之股息收入	Divi	dend Income from Investments in Securities	1.4%	1.1%
其他	也.	Oth	ers	25.6%	5.7%
合計	+	Tota	al	100.0%	100.0%





#### Financial Performance 財務概況

#### 貸款組合\*

#### Loan Portfolio\*


1.	按行業劃分 1	. By Industry Sectors	2006	2005
	在香港使及發發力學與一個 在香港 的	Loans for Use in Hong Kong Industry, Commercial and Financial Property Development Property Investment Financial Concerns Stockbrokers Wholesale and Retail Trade Civil Engineering Works Manufacturing Transport and Transport Equipment Electricity, Gas and Telecommunications Hotels, Boarding House & Catering Others	5.9% 17.9% 5.2% 0.2% 2.9% 0.5% 4.4% 10.8% 1.3% 1.5% 6.4%	6.2% 15.5% 5.4% 0.1% 2.4% 1.2% 9.1% 13.7% 1.7% 1.8% 7.5%
	個人 購買「居者有其屋 計劃」、「私人「制計」計劃」計劃計劃計劃計劃計劃計劃 建穿其之位定宅	Individuals Loans for the purchases of flats in Home Ownership Scheme, Private Sector Participation Scheme and Tenants Purchase Schemes Loans for the purchase of Other Residential Properties Credit Card Advances Others Trade Finance Loans for Use outside Hong Kong Total	0.2% 14.4% 0.1% 1.8% 7.5% 19.0% 100.0%	0.2% 16.8% 0.1% 1.4% 8.0% 8.9% 100.0%
2.	按剩餘到期日劃分	2. By Remaining Maturity	2006	2005
	須於要求時即時償還 一年或以下 五年或以下但超過一年 超過五年 並無限期 合計	Repayable on Demand One Year or Less Five Years or Less, but Over One Year Over Five Years Undated Total	9.0% 20.5% 40.1% 30.1% 0.3% 100.0%	7.2% 22.9% 38.3% 30.6% 1.0% 100.0%
3.	按貨幣劃分	3. By Currency	2006	2005
	港元 美元 其他 合計	HKD USD Others Total	76.3% 19.9% 3.8% 100.0%	79.0% 18.0% 3.0% 100.0%

<sup>\*</sup> 不包括商業票據及銀行同業及其他金融機構貸款





<sup>\*</sup> Excluding Trade Bills and Advances to Banks and Other Financial Institutions



勇结

Collaboration





DR. JIANG JIANQING

CHAIRMAN

# Chairman's Statement

The expansion of China economy accelerated the economic integration between China and Hong Kong, and thus strengthened Hong Kong's position being the international financial hub. Meanwhile, following the Hong Kong economy's broad-based upturn, the property price, consumer spending and even employment prospects showed solid improvement, which have provided a great opportunity for the banking industry. Given ample funds in the banking system and global and local economy maintaining the upward trend, the overall asset quality of the banking sector remained stable. However, the abundant funds triggered keen competition in interest rate, which also posed a challenging year for the business operation and development of the local banking industry.

The Group's audited consolidated profit after tax was HK\$1.246 million in 2006, representing an increase of 27%. The Group's consolidated total assets were HK\$146.4 billion, representing an increase of 26% over last year. In 2006, the Group's consolidated total customer deposits amounted to HK\$108.3 billion, representing an increase of 54% over last year. The Group implemented the credit risk management policy strictly in order to refine the management mechanism and efficiency. Consequently, the impaired loan ratio (previously stated as "Non-performing loan ratio") remained in low level at 1.2%.

The Group is dedicated to business diversification with one of the strategies as "Vertical and Horizontal Expansion on Top of Solid Foundation". Our Group remains as the leading bank in the local corporate syndication finance market. In order to explore more sources of income, we are expanding our business to international corporations and markedly developing corporate acquisition and merger financing services. We successfully served as the receiving bank of Initial Public Offering (IPO) business for many major China corporations, these experiences firmly established our expertise in the receiving bank business of IPO issues. In view of continued opening and the steady reformation of financial policies in China and mainland enterprises targeting Hong Kong to raise funds, our Group will continue to develop capital market businesses to expand our source of revenue.

In January 2007, Chinese Mercantile Bank, a wholly-owned subsidiary of ICBC (Asia), gained approval from China Banking Regulatory Commission to operate the RMB banking business. The Group will focus on enhancing business development in the coming year, especially the business potential between Hong Kong and China to expand its sources of revenue. We will capitalize on the advantages of parent company – Industrial and Commercial Bank of China and reinforce the relationship with our shareholders Fortis Group in order to establish the compelling advantages of customer relationships in China, Hong Kong and Europe.

The Bank's parent company, Industrial and Commercial Bank of China was successfully listed on the stock markets of Shanghai and Hong Kong simultaneously on 27 October 2006, marking the largest public offering activity in the world. This has also written a new chapter in the evolution of the China financial market. The Group has also benefited from the successful listing of its parent company and the brand of Industrial and Commercial Bank of China has been further established in Hong Kong. The Group will focus on strengthening relationship with its customers and will soon launch "Elite Club" designed for high-end customers. In this connection, the same brand used in mainland China will be adopted so as to achieve the objective of "Most Outstanding Chinese Wealth Management Brand in the World".

Looking forward in 2007, the management and staff of ICBC (Asia) are full of confidence. We strongly believe that through cooperation with branches of our parent company, we will play an even more effective role in Hong Kong. The Bank will strengthen its cooperation with local credit card acquiring merchants, with various promotional packages focusing on our unique Dual Currency Card, Xplore VISA and various affinity cards. The Group will continue to upgrade the computer platform, introduce new customer relationship management system and work with the professional management and the sales team to enhance its brand image and increase its profits. The Group will also strengthen its overall competitive edge with the ultimate goal of becoming one of the leading commercial banks in Hong Kong, as a result to maximize return for our customers and shareholders.

Dr. Jiang Jianging Chairman

20 March 2007



# 高級管理人員 SENIOR MANAGEMENT

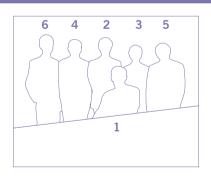
- 1. 朱琦先生(董事總經理暨行政總裁)
- 2. 黃遠輝先生(董事暨副總經理)
- 3. 張懿先生(董事暨副總經理)
- 4. 孔祥國先生(副總經理)
- 5. 馮兆明先生(副總經理暨風險總監)
- 6. 梁銘謙先生(助理總經理暨財務總監)
- 1. Mr. Zhu Qi (Managing Director & Chief Executive Officer)
- 2. Mr. Wong Yuen Fai

(Director & Deputy General Manager)

3. Mr. Zhang Yi

(Director & Deputy General Manager)

- **4. Mr. Kong Xiang Guo** (Deputy General Manager)
- **5. Mr. Fung Siu Ming** (Deputy General Manager & Chief Risk Officer)
- 6. Mr. Leung Ming Hym, Peter (Assistant General Manager & Chief Financial Officer)



#### **OVERVIEW**

During the past year, there has been an overall improvement in the economy in Hong Kong, which was evidenced by a 6.8% economic growth in 2006. Increasing consumer spending led to an optimistic business environment, and resulted in a rising demand for bank loans particularly from small and medium sized enterprises. It has also been an exceptionally good year for the stock market as a whole, with a robust demand from investors for shares offered by IPOs. The market sentiment reached the hike in October 2006 at the time of the listing of our parent bank, ICBC. Through the enhancement in the awareness of the general public of the ICBC brand name, our bank has been successful in taking advantage of unprecedented business opportunities.

#### FINANCIAL REVIEW

The Group has achieved a consolidated profit attributable to equity holders of HK\$1,246 million for the year ended 31 December 2006, representing an increase of 27% as compared to HK\$981 million in 2005.


Net interest income for the year ended December 2006 increased HK\$537 million or 41% to HK\$1,853 million. The improvement was attributable to a strong growth of money market placements during 2006, coupled with the widening of overall net interest margin from 1.19% to 1.45%.

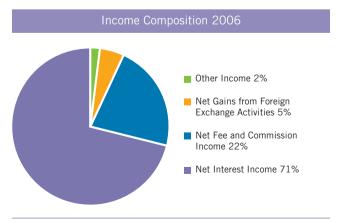
Total net fee and commission income and other operating income increased slightly by 4% to HK\$745 million from HK\$717 million for 2005. The increase was mainly due to the gain on mark-to-market of derivatives, together with an increase in fees and commission income, mainly from acting as a receiving bank for the robust IPO business throughout the year. Overall, the ratio of total net fee and commission and other operating income to the total operating income decreased to 29%, compared with 35% for 2005.

Operating expenses increased HK\$55 million or 6% to HK\$945 million from HK\$890 million for 2005. The cost to income ratio dropped from 43.8% to 36.4%, mainly due to the huge increase in net interest income, together with effective cost control over the year, as well as cost synergy effect coming in place after the merger with Belgium Bank, Hong Kong Branch in October 2005.

The consolidated impairment losses for loans and advances and held-to-maturity securities were HK\$138 million for the year.

The Group realised a HK\$83 million gain from disposal of investment securities, an increase of 27% as compared to HK\$65 million for 2005.





Share of profit from an associated company reached HK\$6 million, which came from China Ping An Insurance (Hong Kong) Company Limited, representing an increase of 2,107% as compared to HK\$0.3 million for 2005.

#### **BALANCE SHEET**

The consolidated total assets of the Group reached HK\$146,392 million as at 31 December 2006, representing an increase of HK\$30,610 million or 26% as compared to HK\$115,782 million as at 31 December 2005.

Consolidated total loans and advances increased by HK\$5,340 million or 8% to HK\$75,746 million as at 31 December 2006, as compared to HK\$70,406 million as at 31 December 2005.

Total customer deposits amounted to HK\$98,023 million, representing an increase of 61% as compared to HK\$60,990 million as at 31 December 2005.

Total certificates of deposits issued amounted to HK\$10,322 million, representing an increase of 10% as compared to HK\$9,351 million as at 31 December 2005. These deposits can provide the Bank with long-term and low cost funding.

#### CAPITAL AND LIQUIDITY MANAGEMENT

At the end of 2006, the adjusted consolidated capital adequacy ratio for the Group was 16.0% (2005: 15.7%). The Group maintained an adequate level of capital in 2006 and the average liquidity ratio amounted to 44.1% (2005: an average of 36.5%).

#### **ASSET QUALITY**

Consolidated impaired loans increased by HK\$237 million to HK\$898 million as at 31 December 2006, as compared to HK\$661 million as at 31 December 2005. As a result, the consolidated impaired loan ratio was up from 0.9% to 1.2%.



ICBC (Asia) introduced a package of RMB and Mainland-related services.

As at 31 December 2006, the cumulative loan impairment allowances aggregated to HK\$432 million (2005: HK\$477 million). This included HK\$201 million (2005: HK\$267 million) of individual impairment allowances and HK\$231 million (2005: HK\$210 million) of collective impairment allowances. The decrease of the impairment allowance was mainly due to the improvement of assets quality and the adoption of HKAS 39.

Overdue loans decreased from HK\$340 million as at 31 December 2005 to HK\$203 million as at 31 December 2006, which represents 0.2% of advances to customers.

#### **RETAIL BANKING BUSINESS**

2006 was a fruitful year for our Retail Banking business. We leveraged on our expanded branch network to actively acquire

new customers. Our retail customer deposit base grew significantly while the interest margin of loans improved. Profit contribution from our Retail Banking business grew significantly to HK\$283.8 million in 2006 as compared to HK\$165.7 million in 2005.

The residential mortgage business among banks in Hong Kong remained highly competitive. A major bank launched a massive rate-cut residential mortgage promotional campaign in February 2006, which triggered reaction of rate re-pricing from most other banks in order to protect their respective market share. The volume of our newly acquired retail mortgage business in 2006 maintained more or less the same



ICBC (Asia) Central Branch opening ceremony.

level as that in 2005. However, due to an increase in refinancing, our residential mortgage loan balance outstanding suffered a slight decrease.

Our loan portfolio of hire purchase and leasing business recorded a moderate growth with good net interest income generated attributable to our pro-active approach to successfully capture market opportunities. Our market share on taxi and public light bus financing expanded further to rank us among the top 4 in the market.

Our bank continued to ride on our edge to develop and promote Mainland China related banking products and services. In addition to deposit account service for "designated merchants" launched in 2005, RMB current account service was launched to better serve the active cross-border customers.

The Hong Kong stock market was particularly active during 2006, which led to a remarkable increase in our brokerage income. We also endeavored to enhance our wealth management services and to expand the range of investment products offered to customers. New products distributed in 2006 include 4 batches of certificate of deposit issued by our bank, 13 structured products that linked to stock prices or credit performance, 1 capital guaranteed fund and 1 retail bond. The sale of structured investment products and mutual funds amounted to over HK\$1 billion, with exceptionally good result attained in the sale of equity-linked products. In addition, we continued to grow and develop our insurance business by cross-selling to existing and new customers. Several new life insurance products were introduced to provide customers with a better selection of life protection and savings plans.

During 2006, we acted as the receiving bank for the IPO of 15 PRC enterprises, including those of Industrial and Commercial Bank of China, Bank of China, The Ming An (Holdings), China Communications Services, Shanghai Jin Jiang Int'l Hotel and Zhaojin Mining Industry. Such success solidified our role as a major player in local IPO receiving bank business.

In the information technology area, a new system called risk profiling-products matching system (RPPM) was developed for front office use. This system helps improve our sales delivery process with enhanced risk management and service quality to customers.

Since our successful integration of Belgian Bank, Hong Kong Branch in October 2005, we completed the merger of 4 branches in overlapping areas with minimal attrition of customers and business. Moreover, we expanded and relocated our



ICBC (Asia) hire purchase and leasing business maintains stable growth.

Causeway Bay Branch, North Point Branch and Central Branch in March, June and August 2006 respectively to provide a more comfortable branch environment with diversified banking facilities such as Securities Investment Centre to our customers, which eventually improved the business development capability of the branches. We also upgraded the Central Branch as our flagship branch by developing a new style and sizable Wealth Management Centre. Furthermore, in August 2006, we opened a brand new Kwai Fong Branch in the busy commercial mall of Kwai Chung Plaza. By the end of 2006, about one fifth of our branches adopted new branch design theme which strengthens our unified bank image and was well accepted by our customers.

To strengthen our branch management, we not only held regular meeting at different levels and branch visits to communicate the market dynamics and update our business development, but we also developed a Sale Target Management System to monitor the key performance of our relationship managers and branches. This system has effectively enhanced the marketing performance and efficiency of our retail business.

In 2007, we shall continue to actively acquire new target customers and deposits, and our focus will be to further develop the high net worth customer base by offering a well packaged wealth management business. Through cross selling, we shall be developing and solidifying our various retail banking businesses.

For our mortgage business in Hong Kong, we expect that after the upgrade and improvement of our computer systems, we shall be able to provide more versatile products and services like "Wise Mortgage" to our valued customers so as to maintain our market share. It is expected that the Hong Kong property market will become very active in 2007, and that mortgage business will increase 20% to 30% as a whole. As market interest rate will remain at a low level, we expect that competition for mortgage business will remain keen. Nevertheless, we shall strive in 2007 to grow our mortgage business significantly as compared to 2006.

Our mortgage business in Mainland China is expected to grow steadily in 2007 despite of the macroeconomic tuning policy since we shall continue our strategy to develop the high-end target customers markets. Other than the well-developed market in Beijing, Shanghai, Guangdong (such as Zhongshan, Dongguan, Changping, etc.), we had successfully cooperated with our parent bank to extend our market to Hainan and Jiangsu Provinces. Cities like Hangzhou, Xian and Suzhou are new markets targeted where negotiation is in progress. Besides, we shall put particular emphasis on RMB business through Chinese Mercantile Bank, our wholly-owned subsidiary in the Mainland China.

We shall enhance our electronic channel services including improving the existing personal internet banking services and offering new internet securities services functionalities, automated phone securities services, and commercial internet banking.

To enhance the competitive edge on wealth management products and services, we shall continue to develop different types of investment products and line up with different financial institutions to offer diversified investment products for customers. Our bank will also design different promotion offers to further sustain the growth of wealth management business.

To summarise our plan for 2007, we aim to upgrade our IT system platform, to improve the new Customer Relationship Management System and Sales Target Management System to raise our marketing capability and quality, and to provide more comprehensive, convenience and quality banking services to our different segments of customers. Moreover our branch network rationalisation program will continue so as to create a comprehensive and well-covered network.

#### TREASURY AND MARKETS

Profit contribution from our Treasury & Markets ("T&M") business amounted to HK\$304 million in 2006 as compared to HK\$397.6 million in 2005, the decrease of which was mainly attributable to the effect of rising U.S. short-term interest rate over the decreasing long-term interest rate which had adversely affected the performance of our debt securities portfolio. Notwithstanding the difficult market conditions, we managed to capture valuable business opportunities at the time of the listing of ICBC in Hong Kong in October 2006. For instance, our bank was appointed to act as the sole Foreign Currency Account Opening Bank for ICBC's IPO. At the same time, we had developed various equity-linked products in order to capitalise on strong investor sentiment and robust investors' demand for ICBC shares.

To capture the demand arising from the increasing popularity of investment products with steady income, we successfully launched an array of related treasury products, which were well received by our clients. Although T&M was a small department, we succeeded in providing customized services for domestic and Mainland clients by using the mechanism of cross-selling through other departments. By leveraging the Bank's retail and corporate distribution channels, the number of treasury customers increased dramatically in 2006.

In collaboration with our parent bank, we rolled out a variety of sophisticated treasury products geared to Mainland customers' needs, thus deepening our market penetration and enriching clients' investment portfolio. The pluralism of products and the cross-selling pattern are in favor of the different product requirements of our clients, as well as the future development of the bank.

In the area of capital markets, we have actively participated in a number of primary deals. Besides, given the cooperation with The Hong Kong Mortgage Corporation Limited ("HKMC") for issuing regular retail bonds, we successfully and solely managed HKMC's 2-year Composite Interest Rate Notes issue in the first guarter of 2006. The issue was the first ever Composite Rate Note in Hong Kong where the coupon was computed on the basis of the weighted average of all Hong Kong dollar interestbearing liabilities of retail banks. This enabled us to promote product diversification in the Hong Kong debt market. We also joined the HKMC to launch the first-ever partially un-guaranteed mortgaged-backed securities issue as Co-Lead Manager in the fourth quarter of 2006. The deal was successfully issued and

attracted an overwhelming demand.

We have been appointed by the Treasury Markets Association as one of the contributing banks to provide the price quotes for Reuters Limited to calculate the USD interest rate fixings in Hong Kong interbank market and RMB Swap Offer Rate ("CNY SOR") fixings on a daily basis.

In anticipation of the further opening of RMB banking business, such as the issuance of RMB-denominated bonds in Hong Kong, we shall equip and prepare ourselves for new business opportunities and challenges.



ICBC (Asia) arranged a debut Composite Interest Rate Notes Issue for HKMC.

We shall also continue to develop and expand the range of treasury-related products and services that are tailored for customers' needs. Last but not least, we shall continue to collaborate closely with our parent bank and Chinese Mercantile Bank to grow our Mainland China and cross-border businesses, deliver superior services to customers and to create value to our bank as a whole.

#### COMMERCIAL BANKING

In 2006, our Commercial Banking business recorded a profit contribution of HK\$587 million as compared to HK\$387 million in 2005. Benefiting from unabated global and local economic boom, loan advances and deposits saw strong growth by 28% and 42% respectively as a result of increasing commercial activities of our Commercial Banking clients.

Our business approach remained to be totally customer-oriented and solution-driven to serve our target groups, of which Small and Medium Enterprises (SME) are our prime focus. To make our services more versatile, we offer specialised expertise through our European Banking, Indian Banking and Diamond Trade Finance units. Due to the strong presence of our parent bank in Mainland China and our established connection in Europe, cross-border co-operations contributed significantly to our business growth. We also leveraged on Macau's flourishing economy to capture business opportunities by successfully participating in project finance business there.

One of our key elements of success is our ability to provide an "one stop" service to our clients. We offer a wide variety of products and services, e.g. trade finance, factoring, derivatives, equipment and machinery finance, commercial loans, IPO finance, internet banking and other tailor-made services to take care of different needs of customers in different sectors.

Our merger with Belgian Bank, Hong Kong Branch in October 2005 continued to pay off with synergy effect coming in place not only in operation but also in use of manpower.

In light of our successful marketing strategies and well-identified portfolio focus, we are confident that 2007 will be another challenging but rewarding year for our Commercial Banking business through the unreserved endeavour of our professional relationship managers.



ICBC launched outdoor advertising in Hong Kong

#### CORPORATE AND INVESTMENT BANKING

Profit contribution from our Corporate and Investment Banking business amounted to HK\$334.4 million in 2006 as compared to HK\$283.8 million in 2005. The remarkable increase was attributable partly to the profit derived from the disposal of part of our portfolio of equity securities. In addition, the deposit base of our Corporate Banking clients grew significantly, which contributed to a reduction in our funding cost. In 2006, we continued to be among the leading arrangers of syndicated loan in Hong Kong. During the year, we arranged general purpose syndicated loans for Cheung Kong, China Overseas Land & Investment, CITIC Pacific, Guangzhou Investment,

Hang Lung Properties, Henderson Land, Hongkong Land, Hopewell, Hutchison Whampoa, Investcorp, Kerry Properties, Lenovo, PCCW, PCCW-HongKong Telephone, Shanghai Industrial Investment, Shenzhen Investment, Shougang Concord Grand, Shun Tak, Sino Land and Sun Hung Kai Properties. In addition, we continued to enhance our position in value-added transactions, and accomplished cheering results. Highlights of selected value-added transactions arranged by us during the year are as follows:

Merger and Acquisition Finance:

US\$250 million syndicated loan for GS Capital Partners, a Goldman Sachs managed fund, to acquire a minority stake in Hana Bank, South Korea.

US\$53 million syndicated loan for a US multinational to acquire a glass fiber factory in Mainland China.

US\$2,000 million syndicated loan for India's Reliance Group to build an oil refinery in India.

HK\$600 million syndicated loan for an international consortium to build a hotel nearby to the Hong Kong International Airport.

Infrastructure Finance:

US\$50 million bilateral loan to a Hong Kong incorporated company to acquire a toll road in Zhejiang Province, Mainland

Property Development Finance:

HK\$4,400 million syndicated loan for Sino Land to develop a residential property at Wu Kai Sha.

HK\$1,730 million syndicated loan for an international property fund to develop a luxury residential property in Macau.

Real Estate Investment Trust Finance:

HK\$7,200 million syndicated loan for Champion REIT to acquire the Citibank Plaza, Central.

US\$135 million bridge loan for a Special Purpose Vehicle to acquire a Grade A office property in Beijing, to prepare for its planned REIT listing.

We have also always made deliberate effort in leveraging our corporate customer base to promote the Bank's other businesses. In 2006 we pushed our momentum further to pitch for main IPO receiving bank position and were honored to be appointed by China Communications Services and The Ming An (Holdings), for which the IPOs were of overwhelming success.

For 2007, China property finance, REIT related finance, aviation and ship finance, merger and acquisition finance, project finance, natural resources finance and infrastructure finance will be our leading products. Building expertise, expanding market coverage, maximizing resources, and promoting cross-selling to benefit other units of our bank will lead our Corporate Banking business through to excellence.

#### FINANCIAL INSTITUTIONS

Our Financial Institutions business had achieved tremendous success in 2006, with a 34% growth in revenue. Transactional banking business continued to be the main and stable source of recurrent income. Despite the intense competition in the overall Financial Institutions industry, we were successful not only to protect our market share but also to maintain the business momentum.

Throughout the year, we had made tremendous effort of building a new business platform. A new Non-Bank Financial Institutions Section was formed to diversify the client base as well as to expand the product deliveries. Since the implementation in the middle of 2006, the result was very encouraging. In particular, many non-bank financial institutions established account relationships with us and various new products, such as IPO related financing, custodial services, credit and treasury related services were introduced and implemented with these clients.

In 2007, we shall continue our effort to improve the recurrent income level by incorporating more value-added features to transactional banking business, and shall maximize the utilization of newly introduced products/services by expanding the market coverage.

#### **CREDIT CARD BUSINESS**

Benefited from the merger with the credit card business of ICBC, Hong Kong Branch during the year, our overall credit card business had remarkable achievements in 2006 with a 40% and 115% growth in outstanding balance and turnover. While active credit card customers grew by 15%, average balance per borrowing card and average turnover per active card grew by 14% and 73% respectively.

Our strategic focus is to build the credit card business as an integral part of our Retail Banking business and to tap into resources, supports and business opportunities of common customer base from all other business lines. This helped to reduce the card acquisition cost by 89% and 20% for existing and new merchants respectively in 2006. The Credit Card Centre also shared solocard database with other business lines for cross selling of our bank products.

The cross-border collaboration allows us to ride on the extensive network / facilitation of our parent bank to gain a competitive edge in Mainland China, where holders of our Dual Currency Card are able to enjoy mutual merchant offers and ATM supports. Alternatively, locally acquiring merchants are lined up to offer discount programs to huge number of ICBC card customers visiting Hong Kong.



ICBC (Asia) credit card centre offers discount programs to huge number of ICBC card customers visiting Hong Kong

Innovative marketing programs were launched in 2006 to boost card acquisition and utilization. Lucky draws, jackpots, buffet tickets, traveling packages, leisure activities and generous bonus points benefits were offered and were all well received by customers. We had further streamlined the autopay arrangement for RMB payment and our Dual Currency Card had incorporated the Octopus Automatic Add Value Service.

In 2007, we shall strive to further improve our efficiency and service quality, which will ultimately contribute to revenue generation. Also, to further diversify our product range, we shall begin the issue of chip cards and China Unionpay (CUP) cards.

#### CHINESE MERCANTILE BANK

Chinese Mercantile Bank (CMB) made great progress in 2006. As at 31 December 2006, CMB's total assets amounted to HK\$1,854 million, representing an increase of HK\$333 million or 22% over the end of 2005. Net profit for 2006 amounted to HK\$23 million, representing an increase of HK\$21 million or 1,025% from HK\$2 million in 2005. CMB had made best use of the synergy with our bank by integrating the resources in Hong Kong and Mainland China.

During 2006, CMB further improved its corporate governance. An independent director joined its board of directors and a new supervisor was nominated by our bank. In January 2007, CMB obtained its approval of the RMB Business License from China Banking Regulatory Commission, which allows CMB to better serve its existing and potential customers in future.

To take the advantage of prosperous future of the banking sector in the Mainland China, an additional capital of RMB390 million will be injected into CMB. Afterward, the total capital of CMB will be further strengthened and increased to RMB1,100 million.

#### **HUMAN RESOURCES**

The number of staff of the Bank as at 31 December 2006 was 1,324. We completed the merger with the credit card business of ICBC, Hong Kong Branch in 2006, and the relevant workforce was smoothly integrated into our bank during the second quarter of the year.

We believe that a well-motivated and skilful workforce is our most treasured asset. To this end, we have enhanced our recruitment effort during 2006, by holding recruitment days as well as taking part in job fairs with the objective to attract talents. We had also introduced business-oriented training programs to enhance



ICBC (Asia) organized staff Annual Dinner

the skill and widen the knowledge of our staff in order to meet its operational needs. In addition, our key executives had participated in various management workshops to upgrade their managerial expertise.

At the same time, we recognise the need to promote good employer-employee relationship with a view to foster a sense of belonging among staff members. We offer support to our Staff Association to organise and promote various recreational and social gathering activities for the staff, including picnics, buffet gatherings, interest classes, sports events and our Annual Dinner.

#### CORPORATE SOCIAL RESPONSIBILITY

The Hong Kong Council of Social Service awarded our bank with the Caring Company "5-Year Award Logo" in recognition of our achievements on various social services and commitment in the community in the past 5 years. The Caring Company Logo recognizes private companies with business operations in Hong Kong that demonstrated good corporate citizenship.




ICBC (Asia) held the third study tour

We were honored and appointed again as the Chairman of the Caritas Fund Raising Committee for the year 2006-07. Our bank and our staff volunteers were again committed to support Caritas-Hong Kong by soliciting donations from its business partners and customers through various fund raising activities including donation boxes at our branches, a TV charity show, sales of Caritas raffle tickets, and seven bazaars. In November 2006, we sponsored a charity dance performance "The Smiling, Proud Wanderer" at the Grand Theatre of The Hong Kong Culture Centre, which raised a record amount of over HK\$1.2 million. Moreover, we also donated part of the retail-spending revenue of the Caritas-Hong Kong MasterCard, the affinity card issued by us for Caritas-Hong Kong, as an alternate channel to raise donation fund.

In addition, the third Study Tour entitled "Ancient Capitals in Central Plains - Henan Study Tour" was successfully held in July 2006. 38 students nominated either by their schools or Caritas-Hong Kong had participated in the Tour, most of them were subsidised by our bank and our business partners. This Tour provided the students with a good opportunity to better understand the history and culture of China.

In 2007, we shall continue to provide support to community service to demonstrate our good corporate citizenship and help the less privileged to work towards the harmonious development of our society.



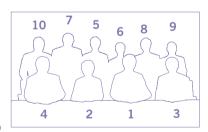
事 学 Professional





### **Board of Directors**

- 1. **Dr. Jiang Jianqing** (Chairman)
- 2. Ms. Wang Lili (Vice Chairman)
- 3. Mr. Zhu Qi (Managing Director & Chief Executive Officer)
- 4. Mr. Chen Aiping (Non-executive Director)
- **5. Mr. Wong Yuen Fai** (Director & Deputy General Manager )
- **6. Mr. Zhang Yi** (Director & Deputy General Manager)
- 7. Mr. Damis Jacobus Ziengs (Non-executive Director)
- 8. Professor Wong Yue Chim, Richard, S.B.S., J.P. (Independent Non-executive Director)
- 9. Mr. Tsui Yiu Wa, Alec (Independent Non-executive Director)
- 10. Mr. Yuen Kam Ho, George, FHKIOD (Independent Non-executive Director)



# Biographical Details of Directors & Senior Management

#### Dr. Jiang Jianqing (Chairman)

Dr. Jiang, aged 54, was appointed as the Chairman and a Director of the Bank in June 2000. Dr. Jiang graduated from Shanghai University of Finance and Economics, and received a Master's Degree in engineering and a Doctorate Degree in management, respectively after finishing postgraduate and doctorate courses at Shanghai Jiaotong University. Dr. Jiang has over 28 years of banking experience and he is the Chairman of Industrial and Commercial Bank of China Limited.

#### Ms. Wang Lili (Vice Chairman)

Ms. Wang, aged 55, was appointed as the Vice Chairman and a Director of the Bank in December 2002. Ms. Wang is the Vice President of Industrial and Commercial Bank of China Limited, primarily responsible for matters relating to the assets and liabilities management, corporate banking business, international business, financial market business and legal affairs. Ms. Wang graduated from Nankai University and received a MBA Degree from the University of Birmingham of United Kingdom. Ms. Wang has over 31 years of banking experience and was awarded a Certificate of Competence for Professor in the banking field. She is also the Chairman of the Board of Directors of ICBC (London) Limited.

#### Mr. Zhu Qi (Managing Director and Chief Executive Officer)

Mr. Zhu, aged 46, was appointed as a Director of the Bank in June 2000 and the Managing Director and Chief Executive Officer of the Bank in October 2001. He was also appointed as the Chairman of Chinese Mercantile Bank, a wholly-owned subsidiary of the Bank, in August 2005. Mr. Zhu is a Director of certain other wholly-owned subsidiaries of the Bank, namely, ICBC (Asia) Bullion Company Limited and ICBC (Asia) Nominee Limited. He is also a Director of China Ping An Insurance (Hong Kong) Company Limited, an associate of the Bank, and the Deputy Chairman of ICEA Finance Holdings Limited, the Chairman of Industrial and Commercial International Capital Limited and a Director of The Tai Ping Insurance Company, Limited. Mr. Zhu graduated from Middle China Economy and Financial University with a Bachelor's Degree and a Master's Degree in Economics. He has over 20 years of banking experience.

#### Mr. Chen Aiping (Non-executive Director)

Mr. Chen, aged 48, was appointed as a Director of the Bank in December 2002. Mr. Chen holds a Bachelor of Arts Degree from Wuhan University and a Master of Business Administration (International) Degree from The University of Hong Kong. He has over 21 years of banking experience and is the General Manager of the International Business Department of Industrial and Commercial Bank of China Limited. He is also the Chairman of Industrial and Commercial Bank of China Luxembourg S.A. and a Director of Xiamen International Bank and ICEA Finance Holdings Limited.

#### Mr. Wong Yuen Fai (Director, Deputy General Manager and Alternate Chief Executive)

Mr. Wong, aged 51, joined the Bank as a Deputy General Manager in July 2004 and was appointed as a Director and an Alternate Chief Executive of the Bank in August 2004. Mr. Wong was also appointed as a Director of ICBC (Asia) Bullion Company Limited and ICBC (Asia) Nominee Limited, wholly-owned subsidiaries of the Bank, and a Director of China Ping An Insurance (Hong Kong) Company Limited, an associate of the Bank, in July 2004. Mr. Wong is also appointed as a Director of Chinese Mercantile Bank, a wholly-owned subsidiary of the Bank in August 2005. Mr. Wong is an associate member of The Chartered Institute of Bankers (UK) and The Institute of Chartered Secretaries and Administrators (UK). He holds a Master's Degree in Applied Finance from the Macquarie University, Australia. Mr. Wong has 33 years of banking experience. Prior to joining the Bank, Mr. Wong was the Chief Executive Officer of Standard Chartered Bank, China from January 2001 to June 2003. Mr. Wong is currently a member of the Hong Kong Housing Authority, a member of the Hong Kong Town Planning Board, a member of the Disciplinary Panel A of the Hong Kong Institute of Certified Public Accountants, a member of the Banking Advisory Committee and the Chairman of Friends of the Earth (HK).

# Biographical Details of Directors & Senior Management

#### Mr. Zhang Yi (Director, Deputy General Manager and Alternate Chief Executive)

Mr. Zhang, aged 44, joined the Bank as an Assistant General Manager in January 2003 and was promoted as a Deputy General Manager of the Bank in December 2003. Mr. Zhang was appointed as a Director and an Alternate Chief Executive of the Bank in March 2005. Mr. Zhang was also appointed as a Director of Chinese Mercantile Bank and ICBC (Asia) Investment Holdings Limited (formerly known as ICBC (Asia) Futures Limited), wholly-owned subsidiaries of the Bank, in December 2005 and June 2006 respectively. Mr. Zhang graduated from Shanghai University of Finance & Economics with a Master's Degree in Money & Banking and qualified as a Senior Economist. Prior to joining the Bank, Mr. Zhang was the General Manager of Financial Planning Department of Industrial and Commercial Bank of China Limited, Shanghai Municipal Branch.

#### Mr. Damis Jacobus Ziengs (Non-executive Director)

Mr. Ziengs (also known as Dennis Jacobus Ziengs), aged 57, was appointed as a Director of the Bank in May 2004. Mr. Ziengs is currently the Chief Executive Officer, Asia of Fortis Insurance International and is responsible for the strategic development and management of Fortis' insurance activities in Asia. He is also a Non-executive Director of a number of companies associated with Fortis. He has over 33 years' experience in international banking, having held various management and executive positions in major American and European financial institutions, including Deutsche Bank AG, Rabobank Group, ABN-AMRO Group and Continental Bank Group. Before joining Fortis in 2002, Mr. Ziengs was a member of the Divisional Board ("Bereichsvorstand") of the Corporates and Real Estate Division of Deutsche Bank AG in Frankfurt, Germany. Mr. Ziengs holds a Master's and a Bachelor's Degrees in Business Administration from the University of Oregon, USA and a Degree in Business from The Netherlands School of Business.

#### Professor Wong Yue Chim, Richard, S.B.S., J.P. (Independent Non-executive Director)

Professor Wong, aged 54, was appointed as an Independent Non-executive Director of the Bank in July 2000. Professor Wong is the Chairman of the Audit Committee of the Bank. Professor Wong graduated from University of Chicago with a Bachelor's and a Master's Degrees in Economics and also a Doctorate in Economics. Professor Wong is the Deputy Vice-Chancellor and Chair of Economics of The University of Hong Kong. He has been active in advancing economic research on policy issues in Hong Kong and the PRC. Professor Wong was awarded the Silver Bauhinia Star in 1999 by the Government of the HKSAR for his contributions in education, housing, industry and technology development.

#### Mr. Tsui Yiu Wa, Alec (Independent Non-executive Director)

Mr. Tsui, aged 57, was appointed as an Independent Non-executive Director of the Bank in August 2000. Mr. Tsui is the Chairman of the Nomination Committee of the Bank. Mr. Tsui graduated from University of Tennessee with a Bachelor of Science Degree and a Master of Engineering Degree in Industrial Engineering. He has completed the Program for Senior Managers in Government at the John F. Kennedy School of Government at Harvard University. Mr. Tsui is currently the Chairman of WAG Worldsec Corporate Finance Limited and also the Vice-Chairman of China Mergers and Acquisition Association. Prior to his current appointment, he was the Adviser and Council Member of the Shenzhen Stock Exchange from July 2001 to June 2002 and was the Chief Executive of Regent Pacific Group Limited, a Hong Kong listed investment company, from August 2000 to February 2001. He was also the Chairman of Hong Kong Securities Institute from December 2001 to December 2004. He joined The Stock Exchange of Hong Kong Limited in 1994 as an Executive Director of the Finance and Operations Services Division and became the Chief Executive from 1997 to 2000. He was also the Chief Operating Officer of Hong Kong Exchanges and Clearing Limited from March 2000 to July 2000 and the General Manager (Finance, Technology & Human Resources), and then Assistant Director (Licensing), and at the same time the General Manager (Human Resources) of the Securities and Futures Commission of Hong Kong from 1989 to 1993. Mr. Tsui also involved in numerous government and community activities, including being a former Chairman of the Supervisory Committee of Tracker Fund of Hong Kong and the Organizing Committee of Independent Commission Against Corruption Professional Ethics Programme for the Securities, Futures and Investments Sectors, a former member of the Standing Committee on Company Law Reform, the Hong Kong Trade Development Council Financial Services Advisory Committee, The Community Chest of Hong Kong Corporate and Employee Contribution Programme Organizing Committee Banking and Finance Group, the Banking and Finance Industry Training Board of the Vocational Training Council and the Investment Sub-Committee of the Government Committee of the Beat Drugs Fund Association.

# Biographical Details of Directors & Senior Management

#### Mr. Yuen Kam Ho, George, FHKIoD (Independent Non-executive Director)

Mr. Yuen, aged 62, was appointed as an Independent Non-executive Director of the Bank in April 2003. Mr. Yuen is the Chairman of Remuneration Committee and the Alternate Chairman of Audit Committee of the Bank, Mr. Yuen is currently an independent non-executive director of Tradelink Electronic Commerce Limited and Leroi Holdings Limited, both are the Hong Kong listed company. He graduated from The University of Hong Kong with a Bachelor's Degree (Honors) in Economics and Political Science. Mr. Yuen has attended post-graduate studies in marketing management at the International Marketing Institute, Cambridge, Massachusetts, U.S.A. and has completed the Hong Kong Administrators Course (commissioned by the Hong Kong Government) in public administration and international relations at Oxford University, the United Kingdom, and the International Executive Program in INSEAD. France respectively. In June 2003, Mr. Yuen was admitted to the Leadership in Development Program organized by Kennedy School of Government, Harvard University. In June 2004, Stanford University, California, U.S.A. had also invited Mr. Yuen to participate in its "Corporate Governance" forum and in early 2006 the University awarded a fellowship to Mr. Yuen as a non-profit leader at its Centre for Social Innovation. Mr. Yuen was Chief Executive of The Better Hong Kong Foundation from September 1997 to August 2006 and is now its advisor. Prior to his joining the Foundation, he was the Assistant Director/Acting Deputy Director of the Information Services Department of the Hong Kong Government. Mr. Yuen plays an active role in organizing significant business conferences in Hong Kong and also takes part in numerous government and community activities, including being a board member of the East-West Strategic Development Commission and a member of the Central Policy Unit ("CPU") of the HKSAR Government. He also sits on the CPU Panel on the Pan-Pearl River Delta Panel. Mr. Yuen is currently a member of The Chinese People's Political Consultative Conference, Guangxi Autonomous Region, China, an advisor of the Institute of Finance and Trade Economics, Chinese Academy of Social Sciences, an advisor of The Shanghai Academy of Social Sciences, China, and an advisor of The Board of International Investment of Guangzhou Municipality, China. Mr. Yuen is a Fellow of the Hong Kong Institute of Directors, a member of the British Institute of Management and the Institute of Marketing, U.K., and was also commended by the U.S. President, George W. Bush for his efforts in support of coalition's campaign against global terrorism.

#### Mr. Kong Xiang Guo (Deputy General Manager)

Mr. Kong, aged 50, joined the Bank as a Deputy General Manager in March 2005. Mr. Kong was appointed as a Director of ICBC (Asia) Bullion Company Limited and ICBCA (C.I.) Limited, wholly-owned subsidiaries of the Bank, and the Chairman of UB China Business Management Co. Ltd., a wholly-owned subsidiary of the Bank, in April 2005. Mr. Kong graduated from The State University of New York at Buffalo with a Master's Degree in Business Administration. Mr. Kong is a senior economist and has over 25 years of experience in banking industry. Prior to joining the Bank, Mr. Kong had served Industrial and Commercial Bank of China Limited for more than 20 years in its domestic and overseas branches.

#### Mr. Fung Siu Ming (Deputy General Manager and Chief Risk Officer)

Mr. Fung, aged 54, was appointed as the Chief Risk Officer of the Bank on 10 October 2005, the appointed day for the merger of the Bank and Belgian Bank, Hong Kong Branch, and was promoted as a Deputy General Manager of the Bank in January 2006. Mr. Fung is a director of ICBC (Asia) Wa Pei Nominees Limited and ICBC (Asia) Trustee Company Limited, wholly-owned subsidiaries of the Bank. Mr. Fung holds a Bachelor's Degree in Social Sciences and Law from The University of Hong Kong. Mr. Fung has over 31 years of local banking experience specialized in bank lending and credit risk management.

#### Mr. Leung Ming Hym, Peter (Assistant General Manager and Chief Financial Officer)

Mr. Leung, aged 44, joined the Bank in July 2001 and was appointed as an Assistant General Manager and the Chief Financial Officer since March 2007. Mr. Leung was also appointed as a Director of ICBC (Asia) Investment Holdings Limited and ICBCA (C.I.) Limited, wholly-owned subsidiaries of the Bank, in June 2006 and February 2007 respectively. Mr. Leung holds a Bachelor's Degree in Accounting and Financial Analysis from University of Newcastle upon Tyne, UK and a Bachelor's Degree in Laws from University of London, UK. Mr. Leung is a fellow member of the Hong Kong Institute of Certified Public Accountants and the Association of Chartered Certified Accountants (UK). He is also an associate member of The Institute of Chartered Accountants in England and Wales. Mr. Leung has over 15 years of experience in corporate finance.



多数

Commitment



### 董事會報告

# Report of the Directors

中國工商銀行(亞洲)有限公司(「本銀行」)董事會謹此提呈本銀行及本集團(本銀行連同其附屬公司統稱「本集團」)截至二零零六年十二月三十一日止年度之年報及經審核賬日。

#### 主要業務及分部業務分析

本銀行之主要業務為提供銀行、財務及其他財務相關服務,而各附屬公司之主要業務則載於賬目附註29。

本集團於本年度按業務種類及市場劃分之業績分析載於賬 目附註5。

#### 業績及分派

本集團截至二零零六年十二月三十一日止年度之業績載於 第70頁之綜合損益表。

董事已宣佈並於二零零六年九月十一日派發每股普通股0.20港元之中期股息,股息總額為224,252,000港元。

董事建議派發每股普通股0.46港元之末期股息,股息總額 為515,779,000港元。

#### 儲備

本集團及本銀行之儲備於年內之變動詳情載於賬目附註 37。

#### 捐款

本集團於本年度內之慈善及其他捐款總額為952,000港 元。

#### 物業及設備

本集團及本銀行之物業及設備變動詳情載於賬目附註27。

#### 股本

本銀行之股本變動詳情載於賬目附註36。

#### 可供分派儲備

本銀行於二零零六年十二月三十一日根據香港公司條例第79B條計算之可供分派儲備為2,474,542,000港元。

The Directors of Industrial and Commercial Bank of China (Asia) Limited (the "Bank") have pleasure in submitting their annual report together with the audited accounts of the Bank and the Group (the Bank together with its subsidiaries hereinafter referred to as the "Group") for the year ended 31 December 2006.

# PRINCIPAL ACTIVITIES AND SEGMENTAL ANALYSIS OF OPERATIONS

The principal activities of the Bank are the provision of banking, financial and other financial related services. The principal activities of the subsidiaries are shown in Note 29 to the accounts.

An analysis of the Group's performance for the year by business and geographical segments is set out in Note 5 to the accounts.

#### **RESULTS AND APPROPRIATIONS**

The results of the Group for the year ended 31 December 2006 are set out in the consolidated income statement on page 70.

The Directors have declared an interim dividend of HK\$0.20 per ordinary share, totaling HK\$224,252,000 which was paid on 11 September 2006.

The Directors recommend the payment of a final dividend of HK\$0.46 per ordinary share, totaling HK\$515,779,000.

#### **RESERVES**

Movements in the reserves of the Group and of the Bank during the year are set out in Note 37 to the accounts.

#### **DONATIONS**

Charitable and other donations made by the Group during the year amounted to HK\$952.000.

#### PROPERTY, PLANT AND EQUIPMENT

Details of the movements in property, plant and equipment of the Group and of the Bank are set out in Note 27 to the accounts.

#### **SHARE CAPITAL**

Details of the movements in share capital of the Bank are set out in Note 36 to the accounts.

#### **DISTRIBUTABLE RESERVES**

Distributable reserves of the Bank at 31 December 2006, calculated under section 79B of the Hong Kong Companies Ordinance, amounted to HK\$2,474,542,000.

# 董事會報告

# Report of the Directors

#### 五年財務摘要

以下為本集團過去五個財政年度之業績、資產及負債概

#### **FIVE YEARS FINANCIAL SUMMARY**

A summary of the results and of the assets and liabilities of the Group for the last five financial years is set out below.

			重報 As restated			
		2006 千港元 HK\$'000	2005 千港元 HK\$'000	2004 千港元 HK\$'000	2003 千港元 HK\$'000	2002 千港元 HK\$'000
業績	Results					
股東應佔溢利	Profit attributable to equity holders	1,245,592	980,601	760,391	522,130	474,635
資產及負債	Assets and liabilities					
資產總額 負債總額	Total assets Total liabilities	146,391,759 135,306,456	115,781,677 105,911,823	99,343,650 85,454,003	75,319,624 65,224,015	62,261,989 53,100,345
股東權益總額	Total equity	11,085,303	9,869,854	13,889,647	10,095,609	9,161,644
		146,391,759	115,781,677	99,343,650	75,319,624	62,261,989

#### 購買、出售或贖回本銀行上市證券

本銀行於年內概無贖回任何其上市證券,而本銀行及各附 屬公司於年內亦無買賣本銀行之上市證券。

#### 董事會

本銀行董事會於本年度及直至本報告刊發日期之成員如 下:

姜建清博士(主席)

王麗麗女士(副主席)

朱琦先生(董事總經理暨行政總裁)

陳愛平先生

黃遠輝先生

張懿先生

Damis Jacobus Ziengs 先生(又名 Dennis Jacobus Ziengs) 王于漸教授, S.B.S., 太平紳士\*

徐耀華先生\*

袁金浩先生\*

\* 獨立非執行董事

根據本銀行之組織章程細則第94(1)及94(2)條規定,姜建 清博士、王麗麗女士及陳愛平先生將於應屆之股東週年大 會依章輪值告退。所有退任董事均願意於應屆股東週年大 會上膺選連任。

#### PURCHASE, SALE OR REDEMPTION OF THE BANK'S LISTED SECURITIES

During the year, the Bank has not redeemed any of its listed securities. Neither the Bank nor any of its subsidiaries has purchased or sold any of the Bank's listed securities.

#### **DIRECTORS**

The Directors of the Bank during the year and up to the date of this report are:

Dr. Jiang Jianging (Chairman)

Ms. Wang Lili (Vice Chairman)

Mr. Zhu Qi (Managing Director & Chief Executive Officer)

Mr. Chen Aiping

Mr. Wong Yuen Fai

Mr. Zhang Yi

Mr. Damis Jacobus Ziengs (also known as Dennis Jacobus Ziengs)

Professor Wong Yue Chim, Richard, S.B.S., J.P.\*

Mr. Tsui Yiu Wa, Alec\*

Mr. Yuen Kam Ho, George\*

Independent Non-executive Directors

Dr. Jiang Jianqing, Ms. Wang Lili and Mr. Chen Aiping will retire by rotation at the forthcoming annual general meeting in accordance with Articles 94(1) and 94(2) of the Bank's Articles of Association. All retiring Directors, being eligible, offer themselves for re-election.

### 董事會報告

# Report of the Directors

#### 董事會(續)

本銀行之非執行董事及獨立非執行董事並無指定任期,但 須根據本銀行之組織章程細則於股東週年大會上輪席告退 及鷹彈連任。

#### 獨立非執行董事之獨立性

本銀行已收到各獨立非執行董事根據香港聯合交易所有限公司(「聯交所」)證券上市規則(「上市規則」)第3.13條規定就其有關獨立性發出之年度確認書,本銀行並認為所有獨立非執行董事均屬獨立人士。

#### 董事之服務合約

擬於應屆股東週年大會上膺選連任之董事與本銀行概無訂 立或擬訂立於一年內屆滿或終止而須予支付賠償(一般法定 賠償除外)之服務合約。

#### 董事之合約權益

本銀行或其控股公司、附屬公司或同系附屬公司並無參與 訂立與本集團業務有重大關係而於本年度或本年度任何時 間內生效而本銀行董事直接或間接擁有重大權益之重大合 約。

#### 關連交易

(a) 收購有關中國工商銀行股份有限公司香港分行 信用卡業務之應收款項、利益及其他輔助資產

於二零零六年二月二十一日,本銀行與中國工商銀行訂立一份買賣協議,據此,本銀行同意向中國工商銀行收購(1)於完成日期(二零零六年三月二十六日)中國工商銀行香港分行之港元信用卡戶口名下之所有信用卡應收款項及信用卡相關分期貸款應收款項;(2)中國工商銀行香港分行與信用卡持有人就上述信用卡應收款項及上述分期貸款應收款項訂立之信用卡會員協議及貸款協議項下之一切利益;及(3)若干信用卡相關設備、信用卡積分換購禮品及使用中國工商銀行香港分行曾用於處理信用卡相關數據之若干軟件程序之利益。

應付中國工商銀行之現金代價應為下列各項之總和:

- 於完成日期結束時以上述信用卡應收款項及上述分期貸款應收款項之賬面值總額,扣除該等信用卡戶口之任何信貸結餘總額;
- 2. 設備及禮品於完成日期結束時之賬面值;及
- 於完成日期結束時信用卡業務之商業商譽 1,000,000港元:

減

#### **DIRECTORS** (continued)

The Non-executive Directors and the Independent Non-executive Directors of the Bank are not appointed for specific term but subject to the retirement by rotation and re-election at the annual general meetings in accordance with the Bank's Articles of Association.

#### STATUS OF INDEPENDENT NON-EXECUTIVE DIRECTORS

The Bank has received from each Independent Non-executive Director an annual confirmation of his independence pursuant to Rule 3.13 of the Rules Governing the Listing of Securities on The Stock Exchange of Hong Kong Limited (the "Stock Exchange") (the "Listing Rules") and the Bank considers all of its Independent Non-executive Directors to be independent.

#### **DIRECTORS' SERVICE CONTRACTS**

None of the Directors who are proposed for re-election at the forthcoming annual general meeting has any existing or proposed service contract with the Bank which is not expiring or terminable within one year without payment of compensation, other than statutory compensation.

#### **DIRECTORS' INTERESTS IN CONTRACTS**

No contracts of significance in relation to the Group's business to which the Bank or any of its holding company, subsidiaries, or fellow subsidiaries was a party and in which a Director of the Bank had a material interest, whether directly or indirectly, subsisted at the end of the year or at any time during the year.

#### CONNECTED TRANSACTIONS

(a) Acquisition of receivables, benefits and other ancillary assets relating to the credit card business of Industrial and Commercial Bank of China Limited, Hong Kong Branch

On 21 February 2006, the Bank entered into a sale and purchase agreement with Industrial and Commercial Bank of China Limited ("ICBC") under which the Bank agreed to purchase from ICBC (1) all the credit card receivables under the Hong Kong dollar credit card accounts and the credit card related instalment loan receivables of ICBC, Hong Kong Branch as at the completion date (26 March 2006), (2) all the benefits under the cardmembers' agreements and loan agreements in relation to the above credit card receivables and the above instalment loan receivables made between ICBC, Hong Kong Branch and the cardholders; and (3) certain credit card related equipment, credit card bonus points redemption gifts and the benefit to use certain software programs previously used by ICBC, Hong Kong Branch in processing credit card related data.

The cash consideration payable to ICBC shall be the aggregate of the following:

- the total of the book value of the above credit card receivables and the above instalment loan receivables, net of the aggregate amount of any credit balances standing in the above accounts as at the end of the completion date;
- the book value of the equipment and the gift items as at the end of the completion date; and
- 3. HK\$1 million representing the commercial goodwill of the credit card business as at the end of the completion date;

Less

# Report of the Directors

#### 關連交易(續)

- 收購有關中國工商銀行股份有限公司香港分行 信用卡業務之應收款項、利益及其他輔助資產 (續)
  - 中國工商銀行於完成日期結束時就信用卡累計 Δ 積分之責任之價值;及
  - 截至完成日期結束時為止減值準備之累計總金 額。

本銀行向中國工商銀行收購信用卡資產已付之最終代 價已獲本銀行與中國工商銀行釐定及同意,金額約為 38,742,000港元。

#### 持續關連交易

年內及於一般業務過程中,本集團曾進行董事認為根 據上市規則屬持續關連交易之多宗交易。該等與最終 控股公司中國工商銀行及同系附屬公司進行之交易之 詳情如下:

#### 銀行同業借貸交易

於最終控股公司及同系附屬公司存放銀行同業 存款及向彼等提供銀行同業貸款,乃本銀行日 常業務之一部分。於二零零六年十二月三十-日,本銀行於最終控股公司及同系附屬公司之 銀行同業存款約為2,046,421,000港元(二零零 五年:4,370,016,000港元)。二零零六年,該 等存款之利息收入約為291,125,000港元(二零 零五年:159,706,000港元)。

於二零零六年十二月三十一日,最終控股 公司及同系附屬公司於本銀行存放之銀行 同業存款約為11,329,369,000港元(二零 零 五 年: 20,625,934,000港 元 )。 此 項 結 餘包括一筆為數388,900,000港元(二零零 五年:11,826,528,000港元)之款項,乃 最終控股公司授予本銀行作營運資金用途 之 備 用 信 貸 3,000,000,000美 元( 二 零 零 五 年:1,575,000,000美元)中已被動用之數 額。二零零六年,該等存款之利息支出約為 692,880,000港元(二零零五年:577,959,000 港元)。

#### **CONNECTED TRANSACTIONS** (continued)

- Acquisition of receivables, benefits and other ancillary assets relating to the credit card business of Industrial and Commercial Bank of China Limited, Hong Kong Branch (continued)
  - the value of ICBC's obligation in respect of bonus points accumulated in respect of the credit cards; and
  - the total accumulated amount of provision for impairment.

The final consideration paid by the Bank in respect of the purchase of the credit card assets from ICBC has been determined and agreed between the Bank and ICBC to be approximately HK\$38,742,000.

#### **Continuing connected transactions**

During the year and in the normal course of business, the Group entered into a number of transactions which in the opinion of the Directors constitute continuing connected transactions under the Listing Rules. The transactions were with ICBC, the ultimate holding company, and the fellow subsidiaries and the details of these transactions are as follows:

Inter-bank lending and borrowing transactions

As part of the Bank's day-to-day business, inter-bank placements are made to and inter-bank deposits are taken from the ultimate holding company and fellow subsidiaries. As at 31 December 2006, approximately HK\$2,046,421,000 (2005: HK\$4,370,016,000) of inter-bank placements were made by the Bank to the ultimate holding company and fellow subsidiaries. The interest income attributable to these placements in 2006 was approximately HK\$291,125,000 (2005: HK\$159,706,000).

As at 31 December 2006, approximately HK\$11,329,369,000 (2005: HK\$20,625,934,000) of inter-bank deposits were placed with the Bank by the ultimate holding company and fellow subsidiaries. Included in this balance is an amount of HK\$388.900.000 (2005: HK\$11.826.528.000) representing utilisation of a standby credit facility of US\$3,000,000,000 (2005: US\$1,575,000,000) granted by the ultimate holding company to the Bank for working capital purposes. The interest expense attributable to these deposits in 2006 was approximately HK\$692,880,000 (2005: HK\$577,959,000).

# Report of the Directors

#### 關連交易(續)

#### (b) 持續關連交易(續)

衍生工具交易

本銀行按背對背基準與最終控股公司及同系附 屬公司訂立多宗利率掉期。

本銀行亦已就資產負債表及/或利率風險管理 為目的或因應客戶要求,與最終控股公司及同 系附屬公司進行多宗衍生工具交易,包括利率 掉期及各類期權合約。

於二零零六年十二月三十一日,本銀行與最終 控股公司及同系附屬公司進行之尚未平倉衍生 工具交易名義數值約為9.695.183.000港元(二 零零五年:10,753,668,000港元)。於二零零六 年,該等交易之應計利息收入及支出分別約為 454,678,000港元(二零零五年:381,392,000 港元)及552.376.000港元(二零零五年: 352.427.000港元)。該等交易於二零零六年之 應計期權溢價支出淨額約為5,000港元(二零零 五年:271,000港元)。

#### 外匯交易

本銀行亦已就外匯風險管理為目的及因應客戶 要求,按與上述衍生工具交易類似之方式,與 最終控股公司及同系附屬公司訂立外匯合約。 於二零零六年十二月三十一日,本銀行與最終 控股公司及同系附屬公司進行之未完成外匯交 易(包括現貨、遠期及掉期交易)之合約數值 總額約為30.783.747.000港元(二零零五年: 6,124,861,000港元)。

#### 銀行同業資本市場交易

本銀行與最終控股公司及同系附屬公司訂立以 下各項交易:

- 在一手及二手市場與最終控股公司及同系 附屬公司買賣債券(由獨立第三者、最終 控股公司或同系附屬公司發行);及
- 代表最終控股公司及同系附屬公司買賣債

於二零零六年,本銀行於一手及二手市場向最 終控股公司及同系附屬公司出售之債券約為 436,571,000港元(二零零五年:1,443,549,000 港元)。另一方面,本銀行向最終控股公司及同 系附屬公司購買之債券約為38.857.000港元(二 零零五年:65,931,000港元)。

本銀行向最終控股公司發行而最終控股公司認 購名義數值500,000,000美元(二零零五年: 500,000,000美元)之定息存款證。有關存款證 於二零零六年之利息開支約為200,423,000港 元(二零零五年:175,886,000港元)。

#### **CONNECTED TRANSACTIONS** (continued)

#### (b) Continuing connected transactions (continued)

Derivatives transactions

The Bank entered into interest rate swaps on a back-to-back basis with the ultimate holding company and a fellow subsidiary.

The Bank also entered into various derivatives transactions with the ultimate holding company and fellow subsidiaries, including interest rate swaps and various types of options contracts, for the purpose of balance sheet and/or interest rate risk management or as a result of customer-driven transactions.

The total notional amount of the outstanding derivatives transactions between the Bank and the ultimate holding company and fellow subsidiaries as at 31 December 2006 was approximately HK\$9,695,183,000 (2005: HK\$10,753,668,000). The interest income and expense attributable to these transactions in 2006 were approximately HK\$454,678,000 (2005: HK\$381,392,000) and HK\$552,376,000 (2005: HK\$352,427,000) respectively. Net option premium expense attributable to these transactions in 2006 was approximately HK\$5,000 (2005: HK\$271,000).

#### 3. Foreign exchange transactions

The Bank also entered into foreign exchange contracts with the ultimate holding company and fellow subsidiaries in response to foreign exchange risk management and customer-driven transactions in a similar fashion as mentioned above for derivatives transactions. The total contractual amount of the outstanding foreign exchange transactions with the ultimate holding company and fellow subsidiaries as at 31 December 2006, including spot, forward and swap transactions, was approximately HK\$30,783,747,000 (2005: HK\$6,124,861,000).

#### Inter-bank capital markets transactions

The Bank entered into the following types of transactions with the ultimate holding company and fellow subsidiaries:

- buying and selling debt securities (either issued by independent third parties, the ultimate holding company or fellow subsidiaries) from and to the ultimate holding company and fellow subsidiaries in the primary and secondary markets;
- buying and selling debt securities on behalf of the ultimate holding company and fellow subsidiaries.

Approximately HK\$436,571,000 (2005: HK\$1,443,549,000) of debt securities were sold to the ultimate holding company and fellow subsidiaries, in primary and secondary markets in 2006. On the other hand, approximately HK\$38,857,000 (2005: HK\$65,931,000) debt securities were purchased from the ultimate holding company and fellow subsidiaries.

The Bank issued and subscribed by the ultimate holding company fixed rate certificates of deposit with nominal value of US\$500,000,000 (2005: US\$500,000,000). The interest expense attributable to these certificates of deposit in 2006 was approximately HK\$200,423,000 (2005: HK\$175,886,000).

# Report of the Directors

#### 關連交易(續)

#### (b) 持續關連交易(續)

銀行同業資本市場交易(續)

此外,本銀行發行合共775,000,000 美元及1.500.000.000港元(二零零五年: 495.000.000美元及1.500.000.000港元)之 次級浮息票據,並由最終控股公司全數認 購。有關票據於二零零六年之利息支出約為 348.560.000港元(二零零五年:188.117.000 港元)。

#### 資本市場交易

本銀行與最終控股公司之香港、東京、倫敦、 及首爾分行(「分行」)、最終控股公司及同系 附屬公司訂立各類資本市場交易,其中包括安 排、參與/從屬參與銀團貸款、買賣貸款(包 括銀團貸款)權益、認購及/或發行債券及節 税型融資。於二零零六年,本銀行向分行、最 終控股公司及同系附屬公司出售之貸款(包括銀 團貸款)權益約為47.829,544,000港元(二零零 五年:4,815,203,000港元),向分行購買之貸 款(包括銀團貸款)權益約為31,364,597,000港 元(二零零五年:1,348,854,000港元)。於二零 零六年,本銀行就上述交易向分行支付費用約 為6,143,000港元(二零零五年:2,700,000港 元)。

#### 信用證賣斷交易

本銀行與最終控股公司及同系附屬公司訂立信 用證賣斷交易,買賣僅涉及以信用證抵押之匯 票之若干貿易融資產品權益。

- 管理服務、物業收入及物業支出 本銀行與最終控股公司、香港分行(「分行」)及 同系附屬公司訂立以下各類協議:
  - 向分行提供會計及預算、內部審核、市場 推廣及後台清算及結算等服務;
  - 就最終控股公司之信用咭業務提供管理、 行政及市場推廣等服務;
  - 接受最終控股公司提供之銀行網絡、系統 及電腦操作等服務;
  - 使用分行所租用之部分樓面面積;
  - 提供中國工商銀行大廈2501-2單位,26 樓及28樓之部分樓面面積予分行及同系 附屬公司使用;及
  - 本銀行中環分行租用香港中環皇后大道中 9號1樓之部分樓面。

#### **CONNECTED TRANSACTIONS** (continued)

#### Continuing connected transactions (continued)

Inter-bank capital markets transactions (continued) In addition, the Bank issued subordinated floating rate notes totaling US\$775,000,000 and HK\$1,500,000,000 (2005: US\$495,000,000 and HK\$1,500,000,000) and were fully subscribed by the ultimate holding company. The interest expense attributable to these notes in 2006 was approximately HK\$348,560,000 (2005:

#### Capital markets transactions

HK\$188,117,000).

The Bank entered into various capital markets transactions with the Hong Kong, Tokyo, London, Seoul branches of the ultimate holding company (the "Branches"), the ultimate holding company and fellow subsidiaries, which include arranging of, participation/ sub-participation in syndicated loans, acquiring and disposing of interests in loans including syndicated loans, subscription and/or issuance of debt securities and tax efficient financing. Approximately HK\$47,829,544,000 (2005: HK\$4,815,203,000) of the Bank's interest in loans including syndicated loans were disposed to the Branches, the ultimate holding company and fellow subsidiaries and approximately HK\$31,364,597,000 (2005: HK\$1,348,854,000) of the Branches' interest in loans including syndicated loans were purchased by the Bank in 2006. Fees attributable to the above transactions of approximately HK\$6,143,000 (2005: HK\$2,700,000) was paid to the Branches in 2006.

#### Forfaiting transactions

The Bank entered into forfaiting transactions with the ultimate holding company and fellow subsidiaries to buy and sell interests in certain trade finance products only in relation to bills of exchange secured under letters of credit.

- Management services, premises incomes and premises expenses The Bank entered into the following types of agreements with the ultimate holding company, the Hong Kong Branch (the "Branch") and the fellow subsidiaries:
  - providing services such as accounting and budgeting, internal audit, marketing and back office settlement and clearing to the
  - providing services such as management, administrative and marketing functions in respect of credit card business of the ultimate holding company;
  - receiving services such as banking network, system and computer operations from the ultimate holding company;
  - using a portion of floor area rented by the Branch; (d)
  - (e) suits 2501-2, 26th and portion of floor area of 28th floor of ICBC Tower used by the Branch and a fellow subsidiary; and
  - portion of the first floor of No.9 Queen's Road Central, Hong Kong rented by the Central Branch of the Bank.

# Report of the Directors

#### 關連交易(續)

#### (b) 持續關連交易(續)

7. 管理服務、物業收入及物業支出(續)

於二零零六年,本銀行就上文(a)及(b)向分行收取之總服務費收入約為6,300,000港元(二零零五年:7,441,000港元)·而就上文(c)向最終控股公司支付之服務費支出則約為10,283,000港元(二零零五年:8,407,000港元)。於二零零六年,本銀行就上文(d)及(f)向分行支付之總物業及管理費用支出約為3,966,000港元(二零零五年:3,631,000港元)。本銀行就上文(e)自分行及同系附屬公司收取之總物業收入約為8,104,000港元(二零零五年:5,906,000港元)。

聯交所已於二零零五年四月授出有條件豁免,批准本 銀行與其最終控股公司及同系附屬公司進行之持續關 連交易毋須遵守上市規則之披露規定。

獨立非執行董事已審閱該等獲聯交所授出之有條件豁 免所涉及之關連交易,並確認該等交易乃以下列方式 進行:

- (1) 該等交易乃:
  - (i) 由本銀行在一般及日常業務過程中訂立;
  - (ii) 按公平基準(如適用)訂立;
  - (iii) (a)按正常商業條款:或(b)如無可資比較 之交易以判斷該等交易是否按正常商業條 款訂立,則按對本銀行及獨立股東而言屬 公平合理之條款進行;及
  - (iv) (a)按規管該等交易之協議條款;或(b)(倘無上述協議)按不遜於給予獨立第三者或 獲獨立第三者授予之條款(如嫡用)訂立。
- (2) 各相關類別之關連交易之年度總值並未超過年度上限或指定限額(如適用)。

本銀行核數師已確認年內進行之持續關連交易:

- (1) 已獲本銀行之董事會批准;
- (2) 倘若該等交易涉及本銀行提供之商品或服務,該 等交易已遵守本銀行之定價政策:
- (3) 乃根據有關該等交易之協議進行;及
- (4) 無超逾先前公告中披露之上限。

#### **CONNECTED TRANSACTIONS** (continued)

#### (b) Continuing connected transactions (continued)

7. Management services, premises incomes and premises expenses (continued)

The total service fee income received from the Branch in respect of (a) and (b) above in 2006 was approximately HK\$6,300,000 (2005: HK\$7,441,000). The service fee expenses paid to the ultimate holding company in respect of (c) above in 2006 was approximately HK\$10,283,000 (2005: HK\$8,407,000). In respect of (d) and (f) above, the total premises and management fee expenses paid to the Branch in 2006 was approximately HK\$3,966,000 (2005: HK\$3,631,000). In respect of (e) above, the total premises incomes received from the Branch and a fellow subsidiary was HK\$8,104,000 (2005: HK\$5,906,000).

A conditional waiver for disclosure requirements for the above continuing connected transactions between the Bank, its ultimate holding company and the fellow subsidiaries under the Listing Rules has been granted by the Stock Exchange in April 2005.

The Independent Non-executive Directors have reviewed and confirmed that the connected transactions to which the conditional waiver has been granted by the Stock Exchange were conducted in the following manner:

- (1) Such transactions were:
  - (i) entered into by the Bank in the ordinary and usual course of its business:
  - (ii) entered into on an arm's length basis, as applicable;
  - (iii) conducted either (a) on normal commercial terms; or (b) if there are no sufficient comparable transactions to judge whether they are on normal commercial terms, on terms that are fair and reasonable so far as the Bank and the independent shareholders are concerned; and
  - (iv) entered into either (a) in accordance with the terms of the agreements governing such transactions; or (b) (where there are no such agreements) on terms that are no less favourable than those available to or from independent third parties, as applicable.
- (2) The annual aggregate value of each of the relevant categories of the connected transactions had not exceeded the annual upper limit or specified threshold, as applicable.

The auditors of the Bank have confirmed that the continuing connected transactions carried out during the year:

- (1) have received the approval of the Directors of the Bank;
- (2) are in accordance with the pricing policies of the Bank if the transactions involve provision of goods or services by the Bank;
- (3) have been entered into in accordance with the relevant agreement governing the transactions; and
- (4) have not exceeded the cap disclosed in the previous announcements.

# Report of the Directors

#### 董事及最高行政人員持有股份、相關股份及債 券之權益及淡倉

於二零零六年十二月三十一日,根據本銀行按證券及期貨 條例(「證券及期貨條例」)第352條存置之登記冊所載,或 本銀行及聯交所根據上市規則《上市發行人董事進行證券交 易的標準守則》所得悉,本銀行董事及最高行政人員於本銀 行及其相聯法團(定義見證券及期貨條例第XV部)(「相聯法 團1)之股份、有關股份及債券中擁有之權益如下:

### 本銀行每股面值2港元之普通股數目

#### DIRECTORS' AND CHIEF EXECUTIVES' INTERESTS AND SHORT POSITIONS IN SHARES. UNDERLYING SHARES AND DEBENTURES

As at 31 December 2006, the interests of the Directors and chief executives of the Bank in the shares, underlying shares and debentures of the Bank and its associated corporations (within the meaning of Part XV of the Securities and Futures Ordinance (the "SFO")) (the "Associated Corporations") as recorded in the register required to be kept under section 352 of the SFO, or as otherwise notified to the Bank and the Stock Exchange pursuant to the Model Code for Securities Transactions by Directors of Listed Issuers of the Listing Rules, were as follows:

持有シ

佔全部已發行

#### Ordinary shares of HK\$2 each in the Bank

董事名稱	Name of Director	個人權益 Personal interests	股份總數 Total number of shares held	股本百分比 % of total issued shares
姜建清博士	Dr. Jiang Jianqing	14,000	14,000	0.001%
朱琦先生	Mr. Zhu Qi	50,000	50,000	0.004%
張懿先生	Mr. Zhang Yi	2,000	2,000	0.0002%
袁金浩先生	Mr. Yuen Kam Ho, George	25,000	25,000	0.002%

上述全部權益皆為好倉。根據本銀行按證券及期貨條例第 352條而存置之登記冊所示,於二零零六年十二月三十一 日, 並無淡倉記錄。

除上述所披露者外,於二零零六年十二月三十一日,本銀 行各董事或最高行政人員或彼等之配偶或18歲以下之子女 概無獲授或行使可認購本銀行或其任何相聯法團之任何股 份或債券之權利。

#### 董事收購股份之權利

本銀行、其控股公司、各附屬公司或各同系附屬公司於年 內任何時間概無訂立任何安排,致使本銀行董事可藉收購 本銀行或任何其他法人團體之股份或債券而獲益。

All the interests stated above represent long positions. As at 31 December 2006, no short positions were recorded in the register required to be kept under Section 352 of the SFO.

Save as disclosed above, as at 31 December 2006, none of the Directors or chief executives of the Bank or their spouses or children under 18 years of age were granted, or had exercised, any rights to subscribe for any equity or debt securities of the Bank or any of its Associated Corporations.

#### **DIRECTORS' RIGHTS TO ACQUIRE SHARES**

At no time during the year was the Bank or any of its holding company, subsidiaries, or fellow subsidiaries a party to any arrangement to enable the Directors of the Bank to acquire benefits by means of the acquisition of shares in, or debentures of, the Bank or any other body corporate.

# Report of the Directors

#### 主要股東及其他人士持有股份及相關股份之權 益及淡倉

於二零零六年十二月三十一日,就董事會所知,下列人士 (本銀行董事或最高行政人員以外)擁有本銀行5%或以上之 已發行股本或根據證券及期貨條例第XV部第2及3分部須向 本銀行作出披露或根據證券及期貨條例第336條須存置之 本銀行股份或相關股份之淡倉:

#### 本銀行每股面值2港元之普通股數目

#### SUBSTANTIAL SHAREHOLDERS' AND OTHER PERSONS' INTERESTS AND SHORT POSITIONS IN SHARES AND **UNDERLYING SHARES**

As at 31 December 2006, so far as the Directors were aware, the following persons (other than a Director or chief executives of the Bank) were interested in 5% or more of the issued share capital or short positions in shares or underlying shares of the Bank which would fall to be disclosed to the Bank under Divisions. 2 and 3 of Part XV of the SFO or which were required to be kept under Section 336 of the SFO:

共有う

**佔全部口** 發行

#### Ordinary shares of HK\$2 each in the Bank

股東名稱	Name of shareholder	股份總數 Total number of shares held	股本百分比 % of total issued shares
中國工商銀行股份有限公司	Industrial and Commercial Bank of China Limited		
(簡稱中國工商銀行)		669,587,059	59.72%
Fortis Bank SA/NV*	Fortis Bank SA/NV*	100,913,330	9.00%
Fortis N.V.*	Fortis N.V.*	100,913,330	9.00%
Fortis SA/NV*	Fortis SA/NV*	100,913,330	9.00%
Fortis Brussels SA/NV*	Fortis Brussels SA/NV*	100,913,330	9.00%

Fortis Bank SA/NV為本銀行100,913,330股普通股之合法 擁有人。由於Fortis N.V.及Fortis SA/NV各自有權於Fortis Brussels SA/NV之股東大會上行使或控制行使三分之一或 以上之投票權,而Fortis Brussels SA/NV有權於Fortis Bank SA/NV之股東大會上行使或控制行使三分之一或以上之投票 權,故Fortis N.V.,Fortis SA/NV及Fortis Brussels SA/NV持有 該等股份之權益。

上述全部權益皆為好倉。根據本銀行按證券及期貨條例第 336條而存置之登記冊所示,於二零零六年十二月三十一 日,並無淡倉記錄。

除上述所披露者外,於二零零六年十二月三十一日,概無 任何人士(本銀行之董事及最高行政人員以外)曾知會本銀 行,擁有根據證券及期貨條例第XV部之條文須向本銀行披 露或記載於本銀行按證券及期貨條例第336條存置之登記 冊內之本銀行股份或相關股份之權益或淡倉。

#### 管理合約

年內並無訂立或訂有任何涉及本銀行全部或大部分業務之 管理及行政合約。

#### 主要客戶

本集團本年度最大五名客戶佔本集團之利息收入及其他營 業收入總和少於30%。

Fortis Bank SA/NV is the legal owner of 100,913,330 ordinary shares of the Bank. Each of Fortis N.V., Fortis SA/NV and Fortis Brussels SA/NV is interested in such shares as a result of Fortis N.V. and Fortis SA/NV being entitled to exercise, or control the exercise of, one-third or more of the voting power at the general meetings of Fortis Brussels SA/NV and Fortis Brussels SA/NV being entitled to exercise, or control the exercise of, one-third or more of the voting power at general meetings of Fortis Bank SA/NV

All the interests stated above represent long positions. As at 31 December 2006, no short positions were recorded in the register required to be kept under Section 336 of the SFO.

Save as disclosed above, as at 31 December 2006, the Bank had not been notified by any persons (other than Directors and chief executives of the Bank) who had interests in or short positions in the shares or underlying shares of the Bank which would fall to be disclosed to the Bank under the provisions of Part XV of the SFO or which were recorded in the register required to be kept under Section 336 of the SFO.

#### MANAGEMENT CONTRACTS

No contracts concerning the management and administration of the whole or any substantial part of the business of the Bank were entered into or existed during the year.

#### **MAJOR CUSTOMERS**

During the year, the five largest customers of the Group accounted for less than 30% of the total of interest income and other operating income of the Group.

# Report of the Directors

#### 公眾持股量

根據本銀行從公開途徑所得之資料及據本銀行董事會所知 悉,本銀行截至本報告日期一直維持上市規則所訂明之公 眾持股量。

#### 企業管治

本銀行致力維持高標準之企業管治常規,並遵守香港金融 管理局於二零零一年九月二十一日頒佈之《本地註冊認可機 構的企業管治》監管政策手冊所載之標準。本銀行企業管治 常規之詳情載於二零零六年年報第58至67頁之企業管治報 生。

# 遵守《本地註冊認可機構披露財務資料》監管政

本銀行已全面遵守香港金融管理局於二零零二年十一月八 日頒佈之《本地註冊認可機構披露財務資料》監管政策手冊 所載之披露規定。

#### 董事於競爭性業務之權益

以下為根據上市規則第8.10(2)段須予披露之資料:

姜建清博士為中國工商銀行股份有限公司之董事長。

干麗麗女十為中國工商銀行(倫敦)有限公司之主席。

朱琦先生為工商東亞金融控股有限公司之副董事長及工商 國際金融有限公司之主席。

陳愛平先生為中國工商銀行盧森堡有限公司之主席,亦為 廈門國際銀行及工商東亞金融控股有限公司之董事。

Damis Jacobus Ziengs先生為富通保險之亞洲區行政總裁。

### 核數師

本銀行本年度之綜合賬目已由安永會計師事務所審核完 竣,彼等現遵章告退,惟願意接受重聘。安永會計師事務 所於年內由本銀行董事委聘為核數師,以填補羅兵咸永道 會計師事務所辭任後之臨時空缺。除此以外,在過去三年 內,沒有更換核數師。

承董事會命 主席

姜建清博士

香港,二零零七年三月二十日

#### **PUBLIC FLOAT**

As at the date of this report, the Bank has maintained the prescribed public float under the Listing Rules, based on the information that is publicly available to the Bank and within the knowledge of the Directors of the Bank.

#### **CORPORATE GOVERNANCE**

The Bank is committed to maintain high standards of corporate governance practices and also follows the module set out in the Supervisory Policy Manual entitled "Corporate Governance of Locally Incorporated Authorized Institutions" issued by the Hong Kong Monetary Authority on 21 September 2001. Details of the Bank's corporate governance practices are set out in the Corporate Governance Report on pages 58 to 67 of its 2006 Annual Report.

#### COMPLIANCE WITH THE SUPERVISORY POLICY MANUAL ENTITLED "FINANCIAL DISCLOSURE BY LOCALLY INCORPORATED AUTHORIZED INSTITUTIONS"

The Bank has fully complied with the disclosure requirements set out in the Supervisory Policy Manual entitled "Financial Disclosure by Locally Incorporated Authorized Institutions" issued by the Hong Kong Monetary Authority on 8 November 2002.

#### **DIRECTORS' INTEREST IN COMPETING BUSINESS**

Set out below is information disclosed pursuant to Rule 8.10(2) of the Listing Rules as at the end of the year:

Dr. Jiang Jianqing is the Chairman of Industrial and Commercial Bank of China Limited.

Ms. Wang Lili is the Chairman of ICBC (London) Limited.

Mr. Zhu Qi is the Deputy Chairman of ICEA Finance Holdings Limited and the Chairman of Industrial and Commercial International Capital Limited.

Mr. Chen Aiping is the Chairman of Industrial and Commercial Bank of China Luxembourg S.A. and the Director of Xiamen International Bank and ICEA Finance Holdings Limited.

Mr. Damis Jacobus Ziengs is the Chief Executive Officer, Asia of Fortis Insurance International.

#### **AUDITORS**

The consolidated accounts have been audited by Ernst & Young who retire and, being eligible, offer themselves for re-appointment. Ernst & Young were appointed as auditors of the Bank by the Directors to fill the casual vacancy following the resignation of PricewaterhouseCoopers during the year. There have been no other changes of auditors in the past three years.

On behalf of the Board Dr. Jiang Jianging Chairman

Hong Kong, 20 March 2007

# Corporate Governance Report

本銀行致力維持高水平之企業管治常規,並遵循香港金融 管理局於二零零一年九月二十一日發出之《本地註冊認可機 構的企業管治》監管政策手冊之規定。本銀行於截至二零零 六年十二月三十一日止財政年度內一直遵守上市規則附錄 十四所載之企業管治常規守則([守則])之守則條文,惟以 下有關段落內所解釋偏離守則條文第A.4.1條、A.4.2條及 E.1.2條之情況除外。

#### 董事會

#### A.1 董事會

董事會成員集體負責本銀行之整體領導及管 治,並共同承擔指引及監督本銀行事務之責 任,藉以推動本銀行成功發展。董事會制定 本銀行之策略,並監察高級管理層之表現及運

董事會最低限度每季舉行一次會議,該等定期 董事會會議一般由過半數有權出席之董事親身 或透過電子通訊方式積極參與。董事會於有需 要時將舉行特別會議。

本銀行之董事會於二零零六年舉行了四次會 議,個別董事之出席記錄如下:

The Bank is committed to maintain high standards of corporate governance practices and also follows the module set out in the Supervisory Policy Manual entitled "Corporate Governance of Locally Incorporated Authorized Institutions" issued by the Hong Kong Monetary Authority on 21 September 2001. The Bank has complied with the code provisions set out in the Code on Corporate Governance Practices (the "Code") contained in Appendix 14 of the Listing Rules throughout the financial year ended 31 December 2006, except for the deviations from Code Provisions A.4.1, A.4.2 and E.1.2 which are explained in the relevant paragraphs below.

#### **BOARD OF DIRECTORS**

#### A.1 The Board

The Board of Directors has the collective responsibility for leadership and control of the Bank and be collectively responsible for promoting the success of the Bank by directing and supervising the Bank's affairs. The Board sets strategies for the Bank and monitors the performance and activities of the senior management.

The Board meetings are held at least once every quarter, such regular Board meetings will normally involve the active participation, either in person or through other electronic means of communication, of a majority of Directors entitled to be present. Special Board meetings will be held when necessary.

The Board of the Bank held four meetings in 2006. The attendance records of individual Directors are as follows:

出席會議次數

		Number of Meetings
董事姓名	Name of Director	Attended
姜建清博士	Dr. Jiang Jianqing	
(主席兼非執行董事)	(Chairman, Non-executive Director)	2
王麗麗女士	Ms. Wang Lili	
(副主席兼非執行董事)	(Vice Chairman, Non-executive Director)	2
朱琦先生	Mr. Zhu Qi	
(董事總經理暨行政總裁)	(Managing Director and Chief Executive Officer)	4
陳愛平先生	Mr. Chen Aiping	
(非執行董事)	(Non-executive Director)	2
黃遠輝先生	Mr. Wong Yuen Fai	
(執行董事)	(Executive Director)	4
張懿先生	Mr. Zhang Yi	
(執行董事)	(Executive Director)	4
Damis Jacobus Ziengs 先生	Mr. Damis Jacobus Ziengs	
(非執行董事)	(Non-executive Director)	3
王于漸教授	Professor Wong Yue Chim, Richard	
(獨立非執行董事)	(Independent Non-executive Director)	2
徐耀華先生	Mr. Tsui Yiu Wa, Alec	
(獨立非執行董事)	(Independent Non-executive Director)	4
袁金浩先生	Mr. Yuen Kam Ho, George	
(獨立非執行董事)	(Independent Non-executive Director)	3

# Corporate Governance Report

本銀行董事會定期會議之議程經諮詢董事後擬 定。董事於合適時可尋求獨立專業意見,以協 助彼等履行本銀行之職務。董事亦可獲得公司 秘書之意見及服務,確保董事會程序及所有適 用規則及規例均獲得遵守。

公司秘書於舉行會議日期最少兩星期前向全體 董事發出會議通告,以讓所有董事獲得充裕之 通知期,方便安排時間出席。或遇特殊情況, 公司秘書將盡快以電話通知所有董事有關會議 日期。

董事會及其轄下委員會之會議紀錄,已對會議 上董事會及委員會所考慮事項及達致之決定作 足夠詳細之記錄,其中包括董事提出之任何疑 慮或所表達之異議意見。會議紀錄之初稿及最 終定稿會發送全體董事,以供彼等發表意見及 存檔之用。

本銀行董事會、審核委員會、提名委員會及風 險管理委員會之會議紀錄由公司秘書備存。董 事會轄下其他委員會(列於本報告第D.2段下)之 會議紀錄,則由每個委員會委任之秘書負責備 存。在發出合理通知之情況下,董事可在任何 合理時段查閱董事會及其轄下所有委員會之會 議紀錄。

#### A.2 主席及行政總裁

姜建清博士為本銀行非執行董事兼董事會主 席,朱琦先生則為本銀行行政總裁。在經驗豐 富之高級管理層之支持下,朱先生履行監督本 銀行日常管理及營運之職責,包括執行董事會 不時採納之主要策略及措施。董事會主席及本 銀行行政總裁之角色互相分立,各自有明確之 職責區分。

#### A.3 董事會之組成

於本報告刊發日期,本銀行之董事會由十名董 事組成,當中包括三名執行董事、四名非執行 董事及三名獨立非執行董事。所有載有董事姓 名之公司通訊中,已按董事類別明確説明各董 事身份。所有獨立非執行董事均符合上市規則 第3.13條評估其獨立性之指引。

本銀行受惠於各董事豐富之業務、銀行及專業 經驗。有關董事履歷之詳情載於本銀行二零零 六年年報「董事及高層管理人員簡歷」一節。

The Directors of the Bank are consulted to include matters in the agenda of its regular Board meetings. The Director(s) may seek independent professional advice in appropriate circumstances to assist him/her in discharging his/her duties to the Bank. The Directors also have access to advice and services of the Company Secretary to ensure due compliance of the Board procedures, and all applications rules and regulations.

Notice of meeting shall be given to all Directors by the Company Secretary at least two weeks before the date of the meeting to provide sufficient notice to give all Directors an opportunity to attend. Under special circumstances, the Company Secretary will promptly contact all Directors by way of telephone.

Minutes of the meetings of the Board and the Board committee have been recorded in sufficient detail the matters considered by the Board and the committees, decisions reached, including any concerns raised by Directors or dissenting views expressed. Draft and final versions of the minutes of the Board are sent to all Directors for their comment and records respectively.

Minutes of the meetings of the Board, the Audit Committee, the Nomination Committee and the Risk Management Committee of the Bank are kept by the Company Secretary. Minutes of the meetings of the other Board committees (as listed under Section D.2 of this report) are kept by the appointed secretary of each committee. Minutes of the meetings of the Board and all the Board committees are open for inspection at any reasonable time on reasonable notice by any Director.

#### A.2 Chairman and Chief Executive Officer

Dr. Jiang Jianqing is a Non-executive Director and the Chairman of the Board. Mr. Zhu Qi is the Chief Executive Officer of the Bank. With the support of the experienced senior management, Mr. Zhu assumes the responsibility to supervise the daily management and operations of the Bank, including the implementation of major strategies and initiatives adopted by the Board from time to time. The roles of Chairman of the Board and Chief Executive Officer of the Bank are segregated, with a clear division of responsibilities.

#### A.3 Board Composition

As at the date of the report, the Board of the Bank consisted of 10 Directors comprising three Executive Directors, four Non-executive Directors and three Independent Non-executive Directors. All the Directors are expressly identified by such categories in all corporate communications that disclose their names. All the Independent Non-executive Directors meet the guidelines for assessment of their independence as set out in Rule 3.13 of the Listing Rules.

The Bank benefits from the substantial business, banking and professional experience of its Directors. Biography of the Directors is set out in the "Biographical Details of Directors and Senior Management" section under the Bank's 2006 Annual Report.

# Corporate Governance Report

#### A.4 委任、重選和罷免

本銀行之非執行董事及獨立非執行董事並無指定任期,但須根據本銀行之組織章程細則於股東週年大會上輪席告退及膺選連任。除本銀行之董事總經理外,於每屆股東週年大會上當時三分一之董事(若董事數目並非三之倍數,則取其最接近者,但不能超過三分一)須輪席告退,為填補臨時空缺而被委任或被委任擔任新增董事之任何董事之任期,將直至下屆股東週年大會為止。所有退任董事均符合資格膺選連任。

為遵守守則條文第 A.4.2 條,本銀行之董事總經理朱琦先生已於本銀行二零零五年股東週年大會上自願退任,並膺選連任本銀行董事。

為遵守守則條文第 A.4.2 條,陳愛平先生將於本 銀行應屆股東週年大會上自願退任,並符合資 格鷹選連任。

張懿先生於二零零五年三月十五日獲委任為本銀行之董事,並應已於二零零五年四月十四日舉行之二零零四年股東週年大會上退任。鑑於本銀行二零零四年股東週年大會通告於委任張懿先生前已發出,張懿先生於截至二零零四年股東週年大會日期為止獲委任之時間為不足一個月。為符合本銀行及其股東之最佳利益,張懿先生已於二零零五年股東週年大會上退任,並膺選連任本銀行董事。

除陳愛平先生將於本銀行應屆股東週年大會上 膺選連任外,截至本報告日期,並無董事在任 超過三年。

提名委員會於二零零五年一月二十日成立,並以書面訂明具體之職權範圍,清楚説明委員會之職權及責任。提名委員會之職權範圍已包括載於守則第A.4.5(a)至(d)段所列明之責任,惟因應需要而作出適當修改。提名委員會負責就本銀行新委任董事及高級行政人員(例如行政總裁、替任行政總裁、財務總監等)評估候選人之合適性及向董事會作出該等委任之推薦建議。委員會直接向董事會匯報並每年至少開會一次。

提名委員會之現有成員為兩名獨立非執行董事 徐耀華先生(主席)及袁金浩先生,以及非執行 董事陳愛平先生。

#### A.4 Appointments, Re-election and Removal

The Non-executive Directors and the Independent Non-executive Directors of the Bank are not appointed for specific term but subject to the retirement by rotation at and re-election at the annual general meetings in accordance with the Bank's Articles of Association. Save for the Managing Director of the Bank, at each annual general meeting one-third of the Directors for the time being or, if their number is not a multiple of three, then the number nearest but not exceeding one-third, shall retire from office by rotation and any Director appointed by the Directors to fill a casual vacancy or as an addition shall hold office only until the next following annual general meeting. All the retiring Directors are eligible for re-election.

In compliance with the requirement of Code Provision A.4.2, Mr. Zhu Qi, the Managing Director of the Bank, had offered himself for retirement at the 2005 Annual General Meeting of the Bank and was re-elected Director of the Bank.

In compliance with the requirement of Code Provision A.4.2, Mr. Chen Aiping, will offer himself for retirement at the forthcoming annual general meeting of the Bank and being eligible, will offer himself for re-election.

Mr. Zhang Yi who was appointed as a Director of the Bank on 15 March 2005 should have retired at the 2004 Annual General Meeting of the Bank held on 14 April 2005. As the Notice of 2004 Annual General Meeting of the Bank was issued before the appointment of Mr. Zhang Yi, Mr. Zhang Yi would only be appointed for less than one month by the date of the 2004 Annual General Meeting. For the best interests of the Bank and its shareholders, Mr. Zhang Yi had retired at the 2005 Annual General Meeting, and was re-elected Director of the Bank.

Save for Mr. Chen Aiping who will offer himself for re-election at the forthcoming annual general meeting of the Bank, as at the date of this report, no Director held office for over three years.

The Nomination Committee was established on 20 January 2005 with specific Terms of Reference, which state clearly with its authority and duties. The Terms of Reference of the Nomination Committee have included the specific duties set out in paragraphs A.4.5(a) to (d) of the Code, with appropriate modifications when necessary. It is responsible for assessing the suitability of the candidates and recommending to the Board all new appointments of Directors and senior executives (such as chief executive officer, alternate chief executive, chief financial officer). The Committee reports directly to the Board and meets at least once a year.

The current members of the Nomination Committee are two Independent Non-executive Directors, namely Mr. Tsui Yiu Wa, Alec (Chairman) and Mr. Yuen Kam Ho, George, and a Non-executive Director, namely Mr. Chen Aiping.

委員會成員姓名

徐耀華先生

袁金浩先生

陳愛平先生

# Corporate Governance Report

本銀行之提名委員會於二零零六年舉行了一次 會議,個別成員之出席記錄如下:

Name of Committee Member

Mr. Tsui Yiu Wa. Alec

Mr. Chen Aiping

Mr. Yuen Kam Ho, George

(Non-executive Director)

The Nomination Committee of the Bank held one meeting in 2006 and the attendance records of the individual members are as follows:

出席會議次數 **Number of Meetings Attended** (Independent Non-executive Director and Chairman) 1 (Independent Non-executive Director) 1

年內,本銀行之提名委員會考慮了本銀行財務

總監之替任人選。

#### A.5 董事之職責

(獨立非執行董事兼主席)

(獨立非執行董事)

(非執行董事)

本銀行定期提示全體董事其職能及責任,並向 彼等提供有關法律及法規最新發展之資料。透 過定期舉行之董事會會議及定期向全體董事發 出財務報告及其他文件(例如董事會轄下其他委 員會會議紀錄),所有董事均獲知會本銀行之業 務營運及財務狀況。

董事會之職權範圍內列明本銀行非執行董事之 職能,包括守則第A.5.2(a)至(d)條之守則條文 所列明之職能(惟因應需要而作出修改)。

本銀行已採納上市規則附錄十所載之上市發行 人董事進行證券交易的標準守則,作為本銀行 董事進行證券交易之操守守則。經向所有董事 作出特定查詢後,本銀行確認,各董事於截至 二零零六年十二月三十一日止年度一直遵守標 準守則所載之規定準則。

#### A.6 資料提供及使用

董事可全面及及時地獲得與本銀行有關之所有 資料,以使彼等在履行作為董事之職務及職責 上可作出知情之決定。董事會及每名董事有自 行接觸本銀行高級管理人員之獨立途徑。

During the year, the Nomination Committee of the Bank considered the replacement for the Bank's Chief Financial Officer.

0

#### A.5 Responsibilities of Directors

The Bank regularly reminds all Directors of their functions and responsibilities and updates them of the legal and regulatory developments. Through regular Board meetings and circulation of regular financial reports and other materials (such as the minutes of the meetings of the other Board committees), all Directors are informed of the business operation and financial situation of the Bank.

The functions of the Non-executive Directors of the Bank as set out in the Terms of Reference of the Board of Directors include the functions as specified in Code Provision A.5.2 (a) to (d) of the Code (with appropriate modifications when necessary).

The Bank has adopted the Model Code for Securities Transactions by Directors of Listed Issuers set out in Appendix 10 of the Listing Rules as its own code of conduct regarding Directors' securities transactions. The Bank confirms that, having made specific enquiry of all Directors, the Directors have complied with the required standard set out in the Model Code for the year ended 31 December 2006.

#### A.6 Supply of and Access to Information

The Directors have full and timely access to all relevant information of the Bank so that they can make an informed decision in discharging their duties and responsibilities as Directors. The Board and each Director has separate and independent access to the management of the Bank.

# Corporate Governance Report

#### B. 董事及高級管理層之薪酬

#### B.1 薪酬及披露之水平及組成

本銀行於二零零五年一月二十日成立薪酬委員會,並書面制定其職權範圍,清楚列明其職權及職責。該委員會負責監督本銀行董事及高層管理人員之薪酬,以確保彼等之薪酬與其職務相稱,並與本銀行之文化、策略及監控環境配合一致。該委員會亦負責就本銀行之薪酬政策架構向董事會作出推薦建議。該委員會直接向董事會匯報,並每年至少開會一次。

薪酬委員會之現有成員為三名獨立非執行董事袁金浩先生(主席)、王于漸教授,S.B.S.,太平紳士,及徐耀華先生,另有兩名非執行董事陳愛平先生及Damis Jacobus Ziengs先生。

本銀行之薪酬委員會於二零零六年舉行了一次 會議,個別成員之出席記錄如下:

# B. REMUNERATION OF DIRECTORS AND SENIOR MANAGEMENT

#### B.1 The Level and Make-up of Remuneration and Disclosure

The Remuneration Committee of the Bank was established on 20 January 2005 with specific Terms of Reference, which state clearly with its authority and duties. It oversees the remuneration of the Directors and senior management of the Bank to ensure that their remuneration is appropriate for their duties and consistent with the Bank's culture, strategy and control environment. The Committee is also responsible for recommending to the Board on the Bank's remuneration policy framework. The Committee reports directly to the Board and meets at least once a year.

The current members of the Remuneration Committee are three Independent Non-executive Directors, namely Mr. Yuen Kam Ho, George (Chairman), Professor Wong Yue Chim, Richard, S.B.S., J.P., and Mr. Tsui Yiu Wa, Alec, and two Non-executive Directors, namely Mr. Chen Aiping and Mr. Damis Jacobus Ziengs.

The Remuneration Committee of the Bank held one meeting in 2006 and the attendance records of the individual members are as follows:

出席會議次數

委員會成員姓名	Name of Committee Member	Number of Meetings Attended
	Mr. Yuen Kam Ho, George	
(獨立非執行董事及主席)	(Independent Non-executive Director and Chairman)	1
王于漸教授	Professor Wong Yue Chim, Richard	
(獨立非執行董事)	(Independent Non-executive Director)	0
徐耀華先生	Mr. Tsui Yiu Wa, Alec	
(獨立非執行董事)	(Independent Non-executive Director)	1
陳愛平先生	Mr. Chen Aiping	
(非執行董事)	(Non-executive Director)	1
Damis Jacobus Ziengs 先生	Mr. Damis Jacobus Ziengs	
(非執行董事)	(Non-executive Director)	0

有關各董事於二零零六年之薪酬資料,載於本銀行二零零六年年報賬目附註13。

年內,薪酬委員會考慮及向董事會推薦本集團 截至二零零五年十二月三十一日止年度之表現 分紅(包括執行董事之表現分紅)。該委員會亦 考慮及向董事會推薦應向非執行董事及獨立非 執行董事派發截至二零零五年十二月三十一日 止年度之袍金。 Information relating to the remuneration of each Director for 2006 is set out in Note 13 to the Notes to the Accounts of the 2006 Annual Report of the Bank.

During the year, the Remuneration Committee considered and recommended to the Board the allocation of performance bonus of the Group (including that of the Executive Directors) for the year ended 31 December 2005. The Committee also considered and recommended to the Board the fees payable to the Non-executive Directors and the Independent Non-executive Directors for the year ended 31 December 2005.

# Corporate Governance Report

#### C. 問責及審計

#### C.1 財務報告

董事會每月獲提呈財務業績報告,供董事會持 續進行監察。於每次召開董事會會議時將向董 事會匯報本銀行之業務表現及財務狀況,以協 助董事會對本銀行之表現、狀況及前景達致平 衡、清晰及全面之評估。

各董事知悉彼等有編製本銀行賬目之責任。於 二零零六年十二月三十一日,董事並不知悉有 任何重大不明朗因素與可能導致本銀行按持續 基準經營構成疑問之事件或情況。董事已按持 續經營基準編製本銀行之賬目。

外聘核數師就其財務申報責任發出之聲明載於 本銀行二零零六年年報第68頁獨立核數師報告 書。

#### C.2 內部監控

董事會負責本銀行之內部監控系統,並透過本 銀行穩健妥善之程序、政策及系統,審閱本銀 行及其附屬公司之效率。評估涵蓋所有重要之 監控方面,包括財務監控、營運監控及合規監 控以及風險管理功能。

內部稽核部持續評估本銀行之內部監控, 並每 年至少四次向審核委員會匯報有關內部監控之 重要審閱結果。審核委員會之會議紀錄之副本 亦會送呈董事會以供參閱。

#### C.3 審核委員會

本銀行已成立審核委員會,並以書面訂明具體 之職權範圍,清楚説明委員會之職權及責任。 審核委員會之職權範圍已包括守則條文第C.3.3 條所載之職責,惟因應需要而作適當修改。該 委員會審閱外部及內部審核以及內部監控及風 險評估之有效性。

審核委員會之現有成員為三名獨立非執行董事 王于漸教授,S.B.S.,太平紳士(主席)、徐耀 華先生及袁金浩先生,以及非執行董事陳愛平 先生。

#### C. ACCOUNTABILITY AND AUDIT

#### C.1 Financial Reporting

Monthly reports on financial results are submitted to the Board for ongoing monitoring. Business performance and financial situation of the Bank are reported to the Board at each Board meeting to assist the Board to have a balanced, clear and comprehensive assessment of the Bank's performance, position and prospects.

The Directors acknowledge their responsibility for preparing the accounts of the Bank. As at 31 December 2006, the Directors are not aware of any material uncertainties relating to events or conditions which may cast significant doubt upon the Bank's ability to continue as a going concern. The Directors have prepared the accounts of the Bank on a going concern basis.

A statement by the external auditors with respect to their financial reporting responsibilities is included in the Independent Auditors' Report on page 68 of the Bank's 2006 Annual Report.

#### C.2 Internal Controls

The Board is responsible for the system of the internal control and the review of the effectiveness of the Bank and its subsidiaries through well-established procedures, policies and systems of the Bank. The review covers all material controls, including financial, operational and compliance control and risk management functions.

The Internal Audit Department evaluates the Bank's internal controls on an on-going basis and reports to the Audit Committee at least 4 times each year on significant findings on internal controls. Copy of the minutes of the Audit Committee meetings will also be sent to the Board for information.

#### C.3 Audit Committee

The Bank has established an Audit Committee with specific written Terms of Reference set out clearly its authority and responsibilities. The Terms of Reference of the Audit Committee have included the duties set out in Code Provision C.3.3 of the Code, with appropriate modifications when necessary. It reviews the effectiveness of both the external and internal audit and of internal controls and risk evaluation.

The current members of the Audit Committee are the three Independent Non-executive Directors, namely Professor Wong Yue Chim, Richard, S.B.S., J.P. (Chairman), Mr. Tsui Yiu Wa, Alec and Mr. Yuen Kam Ho, George, and a Non-executive Director, namely Mr. Chen Aiping.

# Corporate Governance Report

本銀行之審核委員會於二零零六年舉行了四次 會議,本銀行之外聘核數師列席其中兩次會 議。審核委員會之個別成員出席記錄如下:

The Audit Committee of the Bank held four meetings in 2006 and two meetings were with the participation of the external auditors of the Bank. The attendance records of the individual members at the Audit Committee are as follows:

出席會議次數

委員會成員姓名	Name of Committee Member	Number of Meetings Attended
	Professor Wong Yue Chim, Richard	
(獨立非執行董事及主席)	(Independent Non-executive Director and Chairman)	4
袁金浩先生	Mr. Yuen Kam Ho, George	
(獨立非執行董事及替任主席)	(Independent Non-executive Director and Alternate Chairman)	3
徐耀華先生	Mr. Tsui Yiu Wa, Alec	
(獨立非執行董事)	(Independent Non-executive Director)	4
陳愛平先生	Mr. Chen Aiping	
(非執行董事)	(Non-executive Director)	2

年內,支付予本集團之外聘核數師提供核數服 務與非核數服務之費用分別為3,564,000港元及 960,000港元。重大非核數服務及支付費用之 詳情如下:

During the year, the fees paid to the external auditors of the Group for the audit services and non-audit services amounted to HK\$3,564,000 and HK\$960,000 respectively. Details of the significant non-audit service assignments and the fees paid are as follows:

非核數服務性質	Nature of Non-audit Service	所付費用 Fees Paid
税務服務	Tax Service	HK\$759,000
審計相關服務	Audit related services	HK\$6,000
其他服務	Other Services	HK\$195,000

本銀行審核委員會在年內所履行之工作摘要如 下:

- 會見外聘核數師以商討其核數工作之一般 範圍;
- 審閱外聘核數師致管理層之審核情況説明 函件及管理層之回應;
- 審議及批准就二零零六年度聘用外聘核數 師;
- 審核外聘核數師二零零六年度之審核計
- 審閱外聘核數師報告及發現以及管理層之 回應;

During the year, the work performed by the Audit Committee of the Bank is summarised as follows:

- Met with the external auditors to discuss the general scope of their audit work:
- Reviewed external auditor's management letter and management's response;
- Reviewed and approved the appointment of external auditors for the year of 2006;
- Reviewed the external auditors' 2006 audit plan;
- Reviewed the external auditors' report and findings and the management's response;

# Corporate Governance Report

- 審閱二零零六年度之內部稽核計劃;
- 審閱內部稽核報告,內部監控評估包括在
- 審閱二零零六年度經審核賬目及年度業績 公告;
- 審閱截至二零零六年六月三十日止六個月 之中期報告及中期業績公告。

#### D. 董事會權力之轉授

#### D.1 管理功能

董事會承擔領導及控制本銀行之責任,並將其 管理及行政功能方面之權力轉授予管理層。董 事會就管理層之權力制定清晰之指引,特別是 報告機制及須經董事會批准之事項(例如管理層 結構、業務目標、策略及業務計劃、政策以及 規定出現重大變動以致可能對本銀行之財務及 風險管理產生重大影響之事宜)。

#### D.2 董事會轄下之委員會

除審核委員會(詳情於C.3段披露)、薪酬委員會 (詳情於B.1段披露)及提名委員會(詳情於A.4段 披露)外,董事會亦設立以下四個專責委員會, 該等委員會之成員包括董事及(在適當之情況 下)其他有關方面之高級行政人員:

#### 管理委員會 1.

管理委員會於二零零一年九月二十四日成 立,負責監督本集團之整體運營。該委員 會之主席由行政總裁擔任,其他委員會成 員則為副總經理及由行政總裁指派之助理 總經理。於本財政年度,該委員會共召開 十七次會議。

- Reviewed the internal audit plan for the year of 2006;
- Reviewed the internal audit reports covering the evaluation of internal controls:
- Reviewed the audited accounts and final results announcement for the year of 2006;
- Reviewed the Interim Report and the interim results announcement for the six months ended 30 June 2006.

#### D. DELEGATION BY THE BOARD

#### **D.1 Management Functions**

The Board assumes the responsibility for leadership and control of the Bank and delegates aspects of its management and administration functions to the Management. The Board sets up clear guidelines as to the powers to the Management, in particular, with respect to reporting mechanism and the matters that shall be subject to the approval of the Board (such as substantial changes in the management structure, the business objectives, strategies and business plans, the policies and manuals which may substantially affect the financial and risk management of the Bank).

#### **D.2 Board Committees**

Apart from the Audit Committee (particulars are disclosed under C.3), the Remuneration Committee (particulars are disclosed under B.1) and the Nomination Committee (particulars are disclosed under A.4), the Board has also established the following four specialised committees which comprise Directors and where appropriate, other senior executives from relevant areas:

#### General Management Committee

The General Management Committee was established on 24 September 2001 to supervise the overall operation of the Group. The Chairman of the Committee is the Chief Executive Officer, and the other committee members are the Deputy General Managers and the Assistant General Managers designated by the Chief Executive Officer. 17 meetings were held during the current financial year.

# Corporate Governance Report

#### 2. 信貸委員會

信貸委員會制定與信貸相關之政策及程序,以維持本銀行信貸組合質量。該委員會審閱及審批大額信貸風險、管理信貸風險集中、接納或否決新信貸策略,以及就不良信貸客戶作出反應。該委員會由信貸分析及信貸管理行政部主管(主席)、風險總監及業務部門之副總經理組成。

#### 3. 資產及負債管理委員會

資產及負債管理委員會於一九九九年七月十二日成立,負責密切監察各種流動資產及資金來源之組合以及利率及外匯變動風險。該委員會成員亦因應內部需求及週邊市場指數審閱及釐定最佳流動資金水平。該委員會由財務總監(該委員會之主席及秘書)、所有副總經理、負責業務部門之指定助理總經理、風險總監、風險管理認之市場風險主管、財資部主管及企業融資。

#### 4. 風險管理委員會

風險管理委員會於二零零二年九月五日成立,負責審閱及向董事會報告本集團來。負責審閱及向董事會報告本集團來。該委員會專注於信貸風險、營運風險、營運風險、營運風險、營運風險、營運風險、營運風險。該委員會由風險之法律風險。該委員會由風險立主席)、行政總裁、本銀行一名獨立員,以行董事、負責財資部之副總經理、財務總經,財資部主管、電腦系統部主管與及法律及合規部等重經、電腦系統部主管與及法律及會主管、電腦系統部主管與及法律及會與部主管組成。該委員會每個季度舉行一次會議。

#### 2. Credit Committee

The Credit Committee sets up credit related policies and procedures in order to maintain the quality of the credit portfolio of the Bank. It reviews and approves large credit exposures, manages credit risk concentration, accepts or rejects new credit strategies and responds to deteriorating credit customers. The Committee consists of the Head of Credit Analysis and Administration Department (Chairman), the Chief Risk Officer and the Deputy General Managers in charge of business lines.

#### 3. Asset and Liability Management Committee

The Asset and Liability Management Committee was established on 12 July 1999 to closely monitor the mix of liquid assets and funding channels, and the exposure to movements in interest rate and foreign exchange. The Committee members also meet to review the optimal liquidity level in response to internal requirements and external market indicators. It comprises the Chief Financial Officer (the Chairman and Secretary of the Committee), all Deputy General Managers, the Designated Assistant General Manager in charge of Business Units, the Chief Risk Officer, the Market Risk Head of Risk Management Department, the Head of Treasury & Markets Department and the Head of Corporate Finance Department. The Committee meets on a monthly basis.

#### 4. Risk Management Committee

The Risk Management Committee was established on 5 September 2002 to review and report to the Board of Directors on the adequacy and efficiency of risk management procedures, policies and systems of the Group. It focuses on credit risk, interest rate risk, market risk, liquidity risk, operational risk, reputation risk and legal risk. The Committee comprises the Chief Risk Officer (Chairman), the Chief Executive Officer, an Independent Non-executive Director of the Bank, the Deputy General Manager in charge of Treasury & Markets, the Deputy General Manager in charge of Retail Banking, the Chief Financial Officer, the Chief Operation Officer, the Head of Treasury & Markets Department, the Head of Credit Analysis and Administration Department, the Market Risk Head of Risk Management Department, the Head of Systems & IT Department and the Head of Legal and Compliance Department. The Committee meets on a quarterly basis.

# Corporate Governance Report

根據本集團之資產組合結構及風險,本集 團推行壓力測試計劃作為持續風險監察之 一部分,並定期向風險管理委員會滙報壓 力測試結果以作檢討。有關風險辨悉、衡 量及監控之政策及抵禦力的調整將直接向 集團內受影響之部門反映。

此等委員會均有特定之書面職權範圍,清 晰列明其職權與職責。審核委員會、薪酬 委員會及提名委員會向董事會報告其決策 或建議。重大事宜須按該等委員會之職權 範圍所訂明留待董事會審批。

#### 與股東之間之溝通

#### E.1 有效溝通

會議主席於二零零五年股東週年大會上就每項 議題個別提出決議案,包括重選退任董事之獨 立決議案。本銀行舉行新聞發佈會及分析員會 議,詳盡解釋其年度及中期業績。本銀行之網 站www.icbcasia.com設有「投資者關係」及「關 於我們 | 之網頁,提供有關本銀行公佈、新聞發 佈及其他業務之最新訊息。

由於主席有其他重要事務安排,未能出席二零 零五年股東週年大會。董事會大部分成員(包括 審核委員會、薪酬委員會及提名委員會的主席) 出席本銀行二零零五年股東週年大會,並回應 股東之提問。

#### E.2 以投票方式表決

於二零零六年寄發予本銀行股東之每份通函 內,均載有符合上市規則及本銀行組織章細則 之投票方式表決程序。本銀行須定期知會股東 以投票方式表決之程序,並確保符合上市規則 及本銀行組織章程細則所載有關以投票方式表 決之規定。

In accordance with the Group's asset portfolio structure and risk profile, the stress-testing program as part of an on-going risk monitoring exercise has been implemented. The stress test results are regularly reported to the Risk Management Committee for review. Policies and tolerances addressing risk identification, measurement, monitoring and control will be directly communicated to those areas affected throughout the Group.

Each of these committees has specific written terms of reference which clearly sets out its authorities and duties. The Audit Committee, the Remuneration Committee and the Nomination Committee are required to report their decisions or recommendations to the Board. Material matters are reserved for the approval of the Board according to the terms of reference of such committees.

### E. COMMUNICATION WITH SHAREHOLDERS

#### E.1 Effective Communication

A separate resolution was proposed by the Chairman of the Meeting of the 2005 Annual General Meeting in respect of each separate issue including the re-election of the retiring Directors. The Bank organises press conferences and analysts' meetings to explain its annual and interim results in detail. The website of the Bank www. icbcasia.com contains the "Investor Relations" and "About Us" sections which offer timely access to the Bank's publications, press releases and other business information.

The Chairman was unable to attend the 2005 Annual General Meeting due to other important business engagements. The majority of the board members (including the Chairman of each of the Audit Committee, the Remuneration Committee and the Nomination Committee) attended the 2005 Annual General Meeting of the Bank to answer questions from shareholders.

#### E.2 Voting by Poll

The procedures for voting by poll, which comply with the Listing Rules and the Articles of Association of the Bank, are set out in every circular sent to shareholders of the Bank during the year of 2006. The Bank shall regularly inform shareholders of the procedure for voting by poll and ensure compliance with the requirements about voting by poll contained in the Listing Rules and the Articles of Association of the Bank.

# 獨立核數師報告書 Independent Auditors' Report

#### 致:中國工商銀行(亞洲)有限公司

(於香港註冊成立的有限公司)

#### 全體股東

我們已完成審核載於第70至177頁的中國工商銀行(亞洲) 有限公司賬目,此賬目包括於二零零六年十二月三十一日 的綜合資產負債表及銀行資產負債表與截至該日止年度的 綜合損益表、綜合權益變動表及綜合現金流量表、以及主 要會計政策概要及其他附註解釋。

#### 董事就賬目須承擔的責任

貴銀行董事須負責根據香港會計師公會頒佈的香港財務報 告準則及香港《公司條例》披露規定編製及真實而公平地列 報該等賬目。這責任包括設計、實施及維護與編製及真實 而公平地列報賬目相關的內部控制,以使賬目不存在由於 欺詐或錯誤而導致的重大錯誤陳述;選擇和應用適當的會 計政策;及按情況下作出合理的會計估計。

#### 核數師的責任

我們的責任是根據我們的審核對賬目作出意見。按照香港 公司條例第141條的規定,我們只向作為法人團體的股東 報告。除此以外,我們的報告書不可用作其他用途。我們 概不會就本報告書的內容,對任何其他人士負責或承擔法 律責任。

我們已根據香港會計師公會頒佈的香港審計準則進行審 核。這些準則要求我們遵守道德規範,並策劃及執行審 核,以合理確定此等賬目是否不存有任何重大錯誤陳述。

審核涉及執行程序以獲取有關賬目所載金額及披露資料的 審核憑證。所撰定的程序取決於核數師的判斷,包括評估 由於欺詐或錯誤而導致賬目存有重大錯誤陳述的風險。在 評估該等風險時,核數師考慮與該公司編製及真實而公平 地列報賬目相關的內部控制,以設計適當的審核程序,但 並非為對公司的內部控制的效能發表意見。審核亦包括評 價董事所採用的會計政策的合適性及所作出的會計估計的 合理性,以及評價賬目的整體列報方式。

我們相信,我們所獲得的審核憑證是充足和適當地為我們 的審核意見提供基礎。

#### TO THE SHAREHOLDERS OF INDUSTRIAL AND COMMERCIAL BANK OF CHINA (ASIA) LIMITED

(Incorporated in Hong Kong with limited liability)

We have audited the accounts of Industrial and Commercial Bank of China (Asia) Limited (the "Bank") set out on pages 70 to 177, which comprise the consolidated and the Bank's balance sheets as at 31 December 2006, and the consolidated income statement, the consolidated statement of changes in equity and the consolidated cash flow statement for the year then ended, and a summary of significant accounting policies and other explanatory notes.

#### DIRECTORS' RESPONSIBILITY FOR THE ACCOUNTS

The directors of the Bank are responsible for the preparation and the true and fair presentation of these accounts in accordance with Hong Kong Financial Reporting Standards issued by the Hong Kong Institute of Certified Public Accountants and the Hong Kong Companies Ordinance. This responsibility includes designing, implementing and maintaining internal control relevant to the preparation and the true and fair presentation of accounts that are free from material misstatement, whether due to fraud or error; selecting and applying appropriate accounting policies; and making accounting estimates that are reasonable in the circumstances.

#### **AUDITORS' RESPONSIBILITY**

Our responsibility is to express an opinion on these accounts based on our audit. Our report is made solely to you, as a body, in accordance with Section 141 of the Hong Kong Companies Ordinance, and for no other purpose. We do not assume responsibility towards or accept liability to any other person for the contents of this report.

We conducted our audit in accordance with Hong Kong Standards on Auditing issued by the Hong Kong Institute of Certified Public Accountants. Those standards require that we comply with ethical requirements and plan and perform the audit to obtain reasonable assurance as to whether the accounts are free from material misstatement.

An audit involves performing procedures to obtain audit evidence about the amounts and disclosures in the accounts. The procedures selected depend on the auditors' judgement, including the assessment of the risks of material misstatement of the accounts, whether due to fraud or error. In making those risk assessments, the auditors consider internal control relevant to the entity's preparation and the true and fair presentation of the accounts in order to design audit procedures that are appropriate in the circumstances, but not for the purpose of expressing an opinion on the effectiveness of the entity's internal control. An audit also includes evaluating the appropriateness of accounting policies used and the reasonableness of accounting estimates made by the directors, as well as evaluating the overall presentation of the accounts.

We believe that the audit evidence we have obtained is sufficient and appropriate to provide a basis for our audit opinion.

# 獨立核數師報告書 Independent Auditors' Report

#### 意見

我們認為,該等賬目已根據香港財務報告準則真實而公平 地反映貴銀行與貴集團於二零零六年十二月三十一日的財 務狀況及截至該日止年度的溢利及現金流量,並已按照香 港公司條例妥為編製。

#### **OPINION**

In our opinion, the accounts give a true and fair view of the state of affairs of the Bank and of the Group as at 31 December 2006 and of the Group's profit and cash flows for the year then ended in accordance with Hong Kong Financial Reporting Standards and have been properly prepared in accordance with the Hong Kong Companies Ordinance.

#### 安永會計師事務所

執業會計師

二零零七年三月二十日

Ernst & Young

Certified Public Accountants

Hong Kong 20 March 2007

# 綜合損益表

# Consolidated Income Statement

		附註 Notes	2006 千港元 HK\$'000	2005 千港元 HK\$'000
利息收入 利息支出	Interest income Interest expense	6	6,926,521 (5,073,952)	4,180,031 (2,864,034)
淨利息收入	Net interest income		1,852,569	1,315,997
收費及佣金收入 收費及佣金支出 收費及佣金收入淨額 其他營業收入	Fee and commission income Fee and commission expense Net fee and commission income Other operating income	7	582,596 (20,484) 562,112 182,481	412,355 (9,789) 402,566 314,422
營業收入 營業支出	Operating income Operating expenses	8	2,597,162 (945,359)	2,032,985 (890,225)
未扣除減值損失/準備之營業溢利出售/重估物業及設備之虧損淨額 出售/重估物業及設備之虧損淨額 出售持至到期證券之溢利淨額 出售備供銷售證券溢利淨額 出售貸款溢利淨額 持至到期證券減值損失 貸款減值損失	Operating profit before impairment losses/provisions Net loss from disposal/reversal of revaluation deficits of property, plant and equipment Net gain on disposal of held-to-maturity securities Net gain on disposal of available-for-sale securities Net gain on disposal of loans Impairment losses on held-to-maturity securities Impairment losses on loans and advances	11	1,651,803 (15) - 83,271 - (5,666) (132,171)	1,142,760 (699) 185 65,509 6,162 — (6,324)
營業溢利 應佔聯營公司溢利	Operating profit Share of profits of an associate	25	1,597,222 5,739	1,207,593 260
除税前溢利 税項	Profit before tax Tax	12	1,602,961 (357,369)	1,207,853 (227,252)
股東應佔溢利	Profit attributable to equity holders		1,245,592	980,601
股息	Dividends	16	740,031	594,268
每股盈利 一基本	Earnings per share – Basic	15	HK\$1.11	HK\$0.91
一攤薄	– Diluted		HK\$1.11	HK\$0.91

# 綜合資產負債表

# Consolidated Balance Sheet

二零零六年十二月三十一日 As at 31 December 2006

		附註 Notes	2006 千港元 HK\$'000	重報 Restated 2005 千港元 HK\$'000
資產	Assets			
現金及短期資金	Cash and short-term funds	17	47,481,757	25,317,238
在銀行及其他金融機構之	Placements with banks and advances to banks	17	47,401,737	23,317,230
存款及貸款	and other financial institutions	18	5,015,135	2,469,645
商業票據	Trade bills	19	1,267,069	1,992,380
持作買賣用途證券	Trading securities	20	56,468	247
衍生金融工具	Derivative financial instruments	21	713,202	609,837
以公平價值經損益表入賬金融資產	Financial assets at fair value through profit or loss	20	1,704,349	1,690,010
客戶貸款	Loans and advances to customers	22	74,380,687	68,152,663
證券投資	Investment securities	22	13,198,645	13,219,310
- 備供銷售證券	– available-for-sale	23	11,052,318	10,137,811
一持至到期之證券	<ul><li>held-to-maturity</li></ul>	24	2,146,327	3,081,499
於聯營公司之投資	Investment in an associate	25	34,485	28,484
無形資產	Intangible assets	26	1,050,773	1,080,854
物業及設備	Property, plant and equipment	27	249,417	211,342
租賃土地權益	Leasehold land and land use rights	28	61,427	91,704
其他資產	Other assets	20	1,178,345	917,963
資產總額	Total assets		146,391,759	115,781,677
	11.199			
<b>負債</b>	Liabilities			
銀行同業及其他金融機構之	Deposits from banks and other		12 555 500	05 005 204
存款及結餘	financial institutions	01	13,555,500	25,095,384
衍生金融工具 家兵存款	Derivative financial instruments	21 30	773,116	722,919
客戶存款	Deposits from customers	30	98,022,735	60,990,148
一公平價值經損益表入賬 一以攤銷成本	<ul> <li>At fair value through profit or loss</li> <li>At amortised cost</li> </ul>		385,298 97,637,437	487,255 60,502,893
已發行存款證	Certificates of deposit issued		10,322,035	9,351,305
一公平價值經損益表入賬 一公平價值經損益表入賬	At fair value through profit or loss			4,506,081
一公十價值經預益表八版 一以攤銷成本	At amortised cost		5,350,864 4,971,171	4,845,224
已發行債券	Debt securities in issue		4,9/1,1/1	4,043,224
一公平價值經損益表入賬	At fair value through profit or loss	31	2,997,804	2,978,615
現行税項負債	Current income tax liabilities	31	171,787	8,333
遞延税項負債	Deferred income tax liabilities	32	115,885	4,799
次級債券	Subordinated debt	35	7,527,950	5,338,775
其他負債	Other liabilities	33	1,819,644	1,421,545
負債總額 	Total liabilities		135,306,456	105,911,823
股東權益	Equity			
股本	Share capital	36	2,242,518	2,242,518
保留盈利	Retained earnings	37	2,734,266	2,106,340
其他儲備	Other reserves	37	6,108,519	5,520,996
股東權益總額	Total equity		11,085,303	9,869,854

姜建清 鄭佩玲 朱琦 黃遠輝 Jiang Jianqing Zhu Qi 董事總經理 董事暨 主席 公司秘書 Chairman Managing 暨行政總裁 副總經理 Director &

Wong Yuen Fai Director & Deputy General Manager Chief Executive Officer

Cheng Pui Ling, Cathy Company Secretary

# 資產負債表 Balance Sheet

二零零六年十二月三十一日 As at 31 December 2006

				重報 Restated
		附註 Notes	2006 千港元 HK\$'000	2005 千港元 HK\$'000
	Assets			
現金及短期資金	Cash and short-term funds	17	46,913,013	24,888,944
在銀行及其他金融機構之存款	Placements with banks and advances to banks and		.,,.	, , -
及貸款	other financial institutions	18	5,779,578	2,469,645
商業票據	Trade bills	19	1,267,069	1,992,380
持作買賣用途證券	Trading securities	20	56,468	247
衍生金融工具	Derivative financial instruments	21	713,202	609,837
以公平價值經損益表入賬金融資產	Financial assets at fair value through profit or loss	20	1,704,349	1,690,010
客戶貸款	Loans and advances to customers	22	73,384,007	67,095,289
證券投資	Investment securities	22	13,197,936	13,219,824
一備供銷售證券	– available-for-sale	23	11,051,609	10,137,056
- 持至到期之證券	- held-to-maturity	24	2,146,327	3,082,768
於聯營公司之投資	Investment in an associate	25	14,508	14,508
於附屬公司之投資	Investments in subsidiaries	29	1,417,707	,
		29 26		3,318,639
無形資產	Intangible assets		711,335	756,722
物業及設備	Property, plant and equipment	27	152,581	124,547
租賃土地權益	Leasehold land and land use rights	28	61,427	91,704
其他資產 ————————————————————————————————————	Other assets		1,265,007	919,964
資產總額	Total assets		146,638,187	117,192,260
負債	Liabilities			
銀行同業及其他金融機構之	Deposits from banks and other			
存款及結餘	financial institutions		13,557,305	24,329,654
衍生金融工具	Derivative financial instruments	21	773,116	722,919
客戶存款	Deposits from customers	30	101,453,166	66,475,461
-公平價值經損益表入賬	<ul> <li>At fair value through profit or loss</li> </ul>		3,375,296	3,462,522
一以攤銷成本	- At amortised cost		98,077,870	63,012,939
已發行存款證	Certificates of deposit issued		10,322,035	9,351,305
-公平價值經損益表入賬	At fair value through profit or loss		5,350,864	4,506,081
一以攤銷成本	At amortised cost		4,971,171	4,845,224
現行税項負債	Current income tax liabilities		132,343	6,553
遞延税項負債 遞延税項負債	Deferred income tax liabilities	32	115,885	4,799
<u> </u>	Subordinated debt	35	7,527,950	5,338,775
		33		
其他負債 ————————————————————————————————————	Other liabilities		1,822,474	1,412,193
負債總額 	Total liabilities		135,704,274	107,641,659
股東權益	Equity			
股本	Share capital	36	2,242,518	2,242,518
保留盈利	Retained earnings	37	2,634,070	1,826,641
其他儲備	Other reserves	37	6,057,325	5,481,442
	Total equity		10,933,913	9,550,601
200 T T T T T T T T T T T T T T T T T T				

黃遠輝

董事暨

副總經理

鄭佩玲

公司秘書

Jiang Jianqing

Chairman

Zhu Qi

Managing

Director &

Chief Executive Officer Wong Yuen Fai

Director & Deputy

General Manager

Cheng Pui Ling, Cathy

Company Secretary

朱琦

董事總經理

暨行政總裁

姜建清

主席

# 綜合權益變動表 Consolidated Statement of Changes in Equity

		附註 Notes	2006 千港元 HK\$'000	2005 千港元 HK\$'000
於一月一日之股東權益總額	Total equity as at 1 January		9,869,854	8,762,886
銀行物業重估盈餘出售銀行物業備供銷售之證券公平值變動遞延稅項變動換算海外附屬公司產生之匯兑差額	Revaluation surplus on bank premises Disposal of bank premises Changes in fair value of available-for-sale securities Change in deferred tax Exchange differences arising from translation of results of a foreign subsidiary	37 37 37 37 37	11,332 (30) 697,382 (122,158)	25,791 (171,750) 27,838 (122)
未於損益表內確認之 溢利/(虧損)淨額	Net profits/(losses) not recognised in the income statement		586,550	(118,243)
股東應佔溢利 合併華比銀行香港分行 股息 發行普通股 發行股份支出	Profit attributable to equity holders Reserves from merger with Belgian Bank, Hong Kong Branch Dividends Issue of ordinary shares Share issue expenses	37 37 36 36	1,245,592 - (616,693) - -	980,601 1,427 (526,696) 769,939 (60)
於十二月三十一日之股東權益總額	Total equity as at 31 December		11,085,303	9,869,854

# 綜合現金流量表 Consolidated Cash Flow Statement

		附註 Notes	2006 千港元 HK\$'000	重報 Restated 2005 千港元 HK\$'000
營業活動	Operating activities			
除税前溢利	Profit before tax		1,602,961	1,207,853
持至到期之證券減值損失	Charge for impairment losses on held-to-maturity securities		5,666	=
貸款減值損失	Charge for impairment losses on loans and advances	10	132,171	6,324
無形資產攤銷	Amortisation of intangible assets	26	45,006	39,242
租賃土地攤銷	Amortisation of leasehold land	28	1,137	1,325
次級債券利息支出	Interest paid on subordinated debt	40a(vi)	348,560	188,117
折舊	Depreciation	27	35,970	29,006
收回已撇銷貸款	Recoveries of loans and advances written off	10	44,028	16,567
出售/撥回物業及設備重估虧絀	Net (gain)/loss from disposal/reversal of revaluation deficits			
之(收益)/虧損淨額	of property, plant and equipment	11	(2,554)	699
租賃土地和銀行物業	Charge for impairment losses on leasehold			
之減值損失	land and bank premises	11	2,569	-
出售貸款收益	Gain on disposal of loans		-	(6,162)
應佔聯營公司之溢利淨額	Share of net profits of an associate	25	(5,739)	(260)
來自非上市投資之股息收入	Dividend received from unlisted investments in securities	7	(2,619)	(3,228)
營業資金變動前之營業溢利	Operating profit before working capital changes		2,207,156	1,479,483
營業資產(增加)/減少:	(Increase)/decrease in operating assets:			
為期三個月以上之庫券	Treasury bills maturing beyond three months		491,006	385,572
為期三個月以上之銀行同業及	Placements with banks and other financial institutions		451,000	303,372
其他金融機構之存款	maturing beyond three months		1,938,776	1,692,281
商業票據	Trade bills		737,266	(131,596)
向未示唆 持至到期證券	Held-to-maturity securities		929,506	9,965,543
持作買賣用途之證券	Trading securities		(56,221)	9,905,545
以公平價值經損益表入賬金融資產	Financial assets at fair value through profit or loss		(14,339)	(1,714,210)
(A)	Available-for-sale securities		(217,125)	(7,331,854)
客戶貸款及其他資產	Loans and advances to customers and other assets		(6,580,550)	(6,813,242)
谷厂具	Derivative financial instruments		(103,365)	(609,837)
77 工业概工共			(103,303)	(009,037)
營業負債增加/(減少):	Increase/(decrease) in operating liabilities:			
為期三個月以上之銀行同業及	Deposits and balances of banks and other financial			
其他金融機構之存款及結餘	institutions maturing beyond three months		(11,539,885)	6,805,973
客戶存款	Deposits from customers		37,032,587	4,904,804
已發行存款證	Certificates of deposit issued		970,730	1,987,399
已發行債券	Issued debt securities		19,189	(96,135)
其他負債	Other liabilities		371,402	(151,326)
衍生金融工具	Derivative financial instruments		50,197	722,919
	Net cash inflow from operating activities			
海額 第額	before tax		26,236,330	11,095,527
/ 3 /4/5				,-50,02,

# 綜合現金流量表 Consolidated Cash Flow Statement

		附註 Notes	2006 千港元 HK\$'000	重報 Restated 2005 千港元 HK\$'000
除税前營業活動之現金流入 淨額 已繳香港利得税淨額 海外税款繳付淨額	Net cash inflow from operating activities before tax Net Hong Kong profits tax paid Net overseas tax paid		26,236,330 (197,070) (7,901)	11,095,527 (160,074) (5,187)
營業活動之現金流入淨額	Net cash inflow from operating activities		26,031,359	10,930,266
投資活動 購買附屬公司,扣除所收購 現金及等同現金項目 購買無形資產 購買物業及設備 出售物業及設備之收益 來自非上市投資之股息收入	Investing activities Purchase of subsidiaries, net of cash and cash equivalent acquired Purchase of intangible assets Purchase of property, plant and equipment Proceeds from disposal of property, plant and equipment Dividend received from unlisted investments in securities	7	(2,625) (67,539) 57,365 2,619	614,864 (54,650) (60,476) 2,611 3,228
投資活動之現金(流出)/流入淨額	Net cash (outflow)/inflow from investing activities		(10,180)	505,577
融資活動 發行次級證券 發行股本 發行股份支出 次級債券利息支出 支付普通股之股息	Financing activities Issue of subordinated debt Issue of share capital Share issue expenses Interest paid on subordinated debt Dividends	35 36 36 40a(vi) 37	2,175,012 - - (348,560) (616,693)	72,944 (60) (188,117) (526,696)
融資活動之現金流入/(流出)淨額	Net cash inflow/(outflow) from financing activities		1,209,759	(641,929)
匯兑差額之影響	Effects of foreign exchange differences		13,546	(13,380)
現金及等同現金項目之增加淨額 於一月一日之現金及等同現金項目	Net increase in cash and cash equivalents Cash and cash equivalents at 1 January	38	27,244,484 24,777,245	10,780,534 13,996,711
於十二月三十一日之現金及 等同現金項目	Cash and cash equivalents at 31 December	38	52,021,729	24,777,245

#### 1 主要業務

本銀行之主要業務為提供銀行、財務及其他財務相關 服務。各附屬公司之主要業務載於賬目附註 29。

#### 2 主要會計政策概述

編製本綜合賬目採用之主要會計政策載列如下。除另 有説明外,該等政策與以往所採用者一致。

#### 2.1 編製基準

本集團之綜合賬目依照由香港會計師公會(「香港會計師公會」)頒佈之香港財務報告準則(香港財務報告準則,此詞包括香港會計準則(「香港會計準則」)及詮釋)、香港公認之會計原則,以及香港公司條例之規定編製。本賬目亦符合香港聯合交易所有限公司證券上市規則之適用披露條文。

本綜合賬目乃按歷史成本慣例編製,並已就樓房、備供銷售金融資產、持作買賣用途之金融資產及金融負債,以公平價值經損益表入賬之金融資產及金融負債,以及衍生金融工具之公平價值作出調整。

按香港財務報告準則編製賬目時需採用若干重要之會計估計,亦要求管理層於採用本集團會計政策之過程中作出判斷。涉及較多判斷或複雜性之方面,或對本綜合賬目而言屬重要之假設及估計,已在附註4內披露。

#### 1 PRINCIPAL ACTIVITIES

The principal activities of the Bank are the provision of banking, financial and other financial related services. The principal activities of the subsidiaries are shown in Note 29 to the accounts.

#### 2 SUMMARY OF SIGNIFICANT ACCOUNTING POLICIES

The principal accounting policies applied in the preparation of these consolidated accounts are set out below. These policies have been consistently applied to all the years presented, unless otherwise stated.

#### 2.1 Basis of preparation

The consolidated accounts of the Group have been prepared in accordance with Hong Kong Financial Reporting Standards ("HKFRSs") (which also include Hong Kong Accounting Standards ("HKASs") and interpretations) issued by the Hong Kong Institute of Certified Public Accountants ("HKICPA"), accounting principles generally accepted in Hong Kong and the Hong Kong Companies Ordinance. These accounts also comply with the applicable disclosures provisions of the Rules Governing the Listing of Securities on The Stock Exchange of Hong Kong Limited.

The consolidated accounts have been prepared under the historical cost convention, except for certain buildings, available-for-sale financial assets, financial assets and financial liabilities held for trading, financial assets and financial liabilities at fair value through profit or loss and derivative financial instruments which have been measured at fair value.

The preparation of accounts in conformity with HKFRSs requires the use of certain critical accounting estimates. It also requires management to exercise its judgement in the process of applying the Group's accounting policies. The areas involving a higher degree of judgement or complexity, or areas where assumptions and estimates are significant to the consolidated accounts are disclosed in Note 4.

# 賬目附註

### Notes to the Accounts

#### 主要會計政策概述(續) 2

#### 2.2 新增/經修訂之香港財務報告準則之影響

香港會計師公會頒佈多項新增/經修訂之香港 財務報告準則,於二零零六年一月一日或之後 會計期間生效。本集團於本年度之賬目已首次 採納以下新增/經修訂之香港財務報告準則。 除若干情況下,改致適用新增及經修訂之會計 政策並作相應披露,採納該等新增及經修訂之 準則及詮釋對該等賬目沒有重大影響:

香港會計進則第21號修訂本 「外國業務之淨投資!

香港會計準則第27號修訂本 「綜合及分列財務報表: 因應二零零五年公司 (修訂)條例而作出修訂|

香港會計準則第39號及香港 「財務擔保合約」

財務報告準則第4號修訂本

「公平值之選擇權」 香港會計準則第39號修訂本

香港(國際財務報告詮釋委員會)「釐定一項安排是否 詮釋第4號 包含和賃 |

這些香港財務報告準則訂明新會計計量及披露 常規。採納這些香港財務報告準則對本集團會 計政策之主要重大影響概述如下:

- 香港會計準則第21號「匯率變動之影響 | 採納香港會計準則第21號修訂本之時, 若本集團於外國業務之淨投資內包含貨幣 項目,當中產生之一切匯兑差額,不計貨 幣單位,皆在綜合賬目確認為權益內一 個獨立項目。此項改變對截至二零零六 年十二月三十一日或二零零五年十二月 三十一日之賬目並無重大影響。
- 香港會計準則第27號「綜合及分列財務報 表」

採納經修訂之香港會計準則第27號,就 2.5「綜合賬目」而言,致使會計政策有關 附屬公司之定義改變。採納經修訂之香港 會計準則第27號,亦令到有關本集團綜 合賬目之會計政策改變。此項改變對截至 二零零六年十二月三十一日或二零零五年 十二月三十一日之賬目並無重大影響。

#### SUMMARY OF SIGNIFICANT ACCOUNTING POLICIES (continued)

#### 2.2 Impact of new/revised Hong Kong Financial Reporting **Standards**

The HKICPA has issued a number of new/revised HKFRSs, which are generally effective for accounting periods beginning on or after 1 January 2006. The Group has adopted the following new and revised HKFRSs for the first time for the current year's accounts. Except for in certain cases, giving rise to new and revised accounting policies and additional disclosures, the adoption of these new and revised standards and interpretation has had no material effect on these accounts

HKAS 21 Amendment "Net Investment in a Foreign Operation" HKAS 27 Amendment "Consolidated and Separate Financial Statements: Amendments as a consequence of the Companies (Amendment) Ordinance 2005" HKAS 39 & HKFRS 4 "Financial Guarantee Contracts"

Amendments

HKAS 39 Amendment "The Fair Value Option"

HK(IFRIC)-Int 4 "Determining whether an Arrangement contains a Lease"

These HKFRSs prescribe new accounting measurement and disclosure practices. The major and significant effects of the adoption of these HKFRSs on the Group's accounting policies are summarised as follows:

- (a) HKAS 21 The Effects of Changes in Foreign Exchange Rates Upon the adoption of the HKAS 21 Amendment regarding a net investment in a foreign operation, all exchange differences arising from a monetary item that forms part of the Group's net investment in a foreign operation are recognised in a separate component of equity in the consolidated accounts irrespective of the currency in which the monetary item is denominated. This change has had no material impact on these accounts as at 31 December 2006 or 31 December 2005.
- HKAS 27 Consolidated and Separate Financial Statements

The adoption of the revised HKAS 27 has resulted in a change in accounting policy relating to the definition of a subsidiary for the purpose of the consolidated accounts as described in note 2.5 "consolidation" below. The adoption of the revised HKAS 27 has resulted in a change in accounting policy relating to the consolidation of the Group. This change has had no material impact on these accounts as at 31 December 2006 or 31 December 2005.

#### 2 主要會計政策概述(續)

# 2.2 新增/經修訂之香港財務報告準則之影響

- (c) 香港會計準則第39號「金融工具:確認及 計量 |
  - 財務擔保合約之修訂本該修訂本修訂了香港會計準則第39號之範圍,要求任何已發出但不須為保險合約之財務擔保合約,然後按以下較高者重新計量:按香港會計準則第37號「準備、或然負債及或然資產」所釐定之金額或初始確認價值減(如適用)根據香港會計準則第18號「收益」所確認之累計攤銷後金額。採納此修訂本對本集團賬目並無重大影響。
  - (ii) 公平值之選擇權修訂本 此修訂本已更改界定分類為按公平 值透過損益列賬之金融工具,並限 制使用選擇權以指定任何金融資產 或任何金融負債可透過損益表按公 平值計量。本集團過往未曾使用過 此選擇權,因此修訂本對賬目並無 重大影響。
- (d) 香港(國際財務報告詮釋委員會)詮釋第4 號「釐定一項安排是否包含租賃」 本集團於二零零六年一月一日採納這項詮 釋,作為決定一項安排是否包含租賃而必 須使用租賃會計之指引。本集團依據此詮 釋,釐定若安排中包含租賃,將按香港 會計準則第17號「租賃」而作出處理。同 時,採納此詮釋並未對賬目產生重大影 響。

# 2 SUMMARY OF SIGNIFICANT ACCOUNTING POLICIES (continued)

# 2.2 Impact of new/revised Hong Kong Financial Reporting Standards (continued)

- (c) HKAS 39 Financial Instruments: Recognition and Measurement
  - Amendment for financial guarantee contracts
    This amendment has revised the scope of HKAS 39 to
    require financial guarantee contracts issued that are
    not considered insurance contracts, to be recognised
    initially at fair value and to be remeasured at the higher
    of the amount determined in accordance with HKAS
    37 Provisions, Contingent Liabilities and Contingent
    Assets and the amount initially recognised less, when
    appropriate, cumulative amortisation recognised in
    accordance with HKAS 18 Revenue. The adoption of
    this amendment has had no material impact on these
    accounts.
  - (ii) Amendment for the fair value option
    This amendment has changed the definition of a financial instrument classified as fair value through profit or loss and has restricted the use of the option to designate any financial asset or any financial liability to be measured at fair value through the income statement. The adoption of this amendment has had no material impact on these accounts.
- (d) HK(IFRIC)-Int 4 Determining whether an Arrangement contains a Lease

The Group has adopted this interpretation as of 1 January 2006, which provides guidance in determining whether arrangements contain a lease to which lease accounting must be applied. The Group has determined based on this interpretation that certain arrangements of the Group contained leases and accordingly, the Group has treated them in accordance with HKAS 17 Leases. However, the adoption of this interpretation has had no material impact on these accounts.

# 賬目附註

### Notes to the Accounts

#### 主要會計政策概述(續) 2

#### 2.3 已頒佈但尚未生效之香港財務報告準則及 香港會計準則

香港會計準則第1號修訂本

香港(國際財務報告

第10號

詮釋委員會) 詮釋

於賬目內,本集團沒有採用以下已頒佈但尚未 生效之新增及經修訂之香港財務報告準則及香 港會計準則:

資本披露

中期財務報告及

減值

金融工具:披露 香港財務報告準則第7號 香港(國際財務報告 根據香港會計準則 詮釋委員會) 詮釋 第29號惡性涌 第7號 貨膨脹經濟之 財務報告應用 重報之方法 香港(國際財務報告 香港財務報告準則 詮釋委員會) 詮釋 第2號範圍 第8號 香港(國際財務報告 重估內含衍生工具 詮釋委員會)詮釋 笙Q號

香港會計準則第1號修訂本適用於二零零七年一 月一日或之後開始之年度期間。經修訂之準則 將影響本集團下列信息的披露:資本管理之目 標、政策及程序之定性資料,本銀行資本之量 化數據,相關資本要求及不遵循有關要求之後 果。

香港財務報告準則第7號適用於二零零七年一月 一日或之後開始之年度期間。該準則規定披露 須令到賬目之使用者能夠評估本集團金融工具 之重要性,以及因該等金融工具之性質及風險 度,當中亦含有部份香港會計準則第32號之披 露要求。

香港(國際財務報告詮釋委員會)詮釋第7號、香 港(國際財務報告詮釋委員會)詮釋第8號、香港 (國際財務報告詮釋委員會)詮釋第9號 及香港 (國際財務報告詮釋委員會)詮釋第10號分別適 用於二零零六年三月一日、二零零六年五月一 日、二零零六年六月一日及二零零六年十一月 一日或之後開始之年度期間。

本集團現正進行評估初次採用上述新增及經修 訂之香港財務報告準則之影響。至今,總括而 言,雖然採納香港會計準則第1號修訂本及香港 財務報告準則第7號可導致新增或經修訂之披 露,但該等新增及經修訂之香港財務報告準則 不會對本集團之營運業績及財務狀況造成重大 影響。

#### SUMMARY OF SIGNIFICANT ACCOUNTING POLICIES (continued)

#### 2.3 Impact of Issued but not yet effective HKFRSs

The Group has not applied the following new and revised HKFRSs, that have been issued but are not yet effective, in these accounts:

HKAS 1 Amendment Capital Disclosures HKFRS 7 Financial Instruments: Disclosures HK(IFRIC)-Int 7 Applying the Restatement Approach under HKAS 29 Financial Reporting in Hyperinflationary Economies

HK(IFRIC)-Int 8 Scope of HKFRS 2

HK(IFRIC)-Int 9 Reassessment of Embedded Derivatives

HK(IFRIC)-Int 10 Interim Financial Reporting and Impairment

The HKAS 1 Amendment shall be applied for annual periods beginning on or after 1 January 2007. The revised standard will affect the disclosures about qualitative information about the Group's objective, policies and processes for managing capital; quantitative data about what the Bank regards as capital; and compliance with any capital requirements and the consequences of any non-compliance.

HKFRS 7 shall be applied for annual periods beginning on or after 1 January 2007. The standard requires disclosures that enable users of the accounts to evaluate the significance of the Group's financial instruments and the nature and extent of risks arising from those financial instruments and also incorporates many of the disclosure requirements of HKAS 32.

HK(IFRIC)-Int 7, HK(IFRIC)-Int 8, HK(IFRIC)-Int 9 and HK(IFRIC)-Int 10 shall be applied for annual periods beginning on or after 1 March 2006, 1 May 2006, 1 June 2006 and 1 November 2006, respectively.

The Group is in the process of making an assessment of the impact of these new and revised HKFRSs upon initial application. So far, it has concluded that while the adoption of the HKAS 1 Amendment and HKFRS 7 may result in new or amended disclosures, these new and revised HKFRSs are unlikely to have a significant impact on the Group's results of operations and financial position.

#### 主要會計政策概述(續) 2

#### 2.4 上一年之重報賬項

- 年內,管理層以有法定權利允許抵銷確 認金額及意欲以淨額結算為依據,檢討資 產負債表內金融衍生工具之報告基準。管 理層認為若干衍生工具更適合以總額在資 產負債表內表述,同時,二零零五年十二 月三十一日相應的金融衍生工具之比較資 料重新表述,增加565,117,000港元以配 合本年度報告。此外,管理層發現已記 錄於截止二零零五年十二月三十一日資產 負債表之兩項貨幣掉期,按照名義金額合 共182.763.000港幣之公平價值屬超額列 賬,因此重新表述。上述重報對損益表並 無重大影響。
- 年內,管理層亦檢討了借入資本之條款及 條件,並決定該工具更適合以次級債券重 新命名,並應分類為負債而非先前披露之 權益。該金額於本年度重新列示為負債, 比較數據亦作出相應調整,以配合本年度 報告。

#### 綜合資產負債表

#### SUMMARY OF SIGNIFICANT ACCOUNTING POLICIES (continued)

#### 2.4 Prior year restatements

- During the year, management reviewed the basis of presentation of derivative financial instruments on the balance sheet in light of the legal enforceable rights to set off the recognised amounts and the intention to settle the positions on a net basis; and considered that certain positions are more appropriate to be presented on a gross basis on the balance sheet. Accordingly, the comparatives of derivative financial instruments recorded as assets and liabilities have been restated and increased by HK\$565,117,000 as at 31 December 2005 to conform with the current year's presentation. In addition, two currency swaps were found to be overstated by HK\$182,763,000 in aggregate as at 31 December 2005 and so have also been restated. These restatements have had no significant impact on the income statement.
- During the year, management also reviewed the terms and conditions of the loan capital and determined that this instrument is more appropriate to be renamed as subordinated debt and should be classified as a liability rather than as an equity item as disclosed previously. The amount was reclassified as a liability in the current year and accordingly the comparative figure was restated to conform with the current year's presentation.

重報

#### Consolidated Balance Sheet

		二零零五年 十二月三十一日 31 December 2005 千港元 HK\$'000	以往年度重報 Prior year restatements 千港元 HK\$'000	Restated 二零零五年 十二月三十一日 31 December 2005 千港元 HK\$'000
資產	Assets			
現金及短期資金	Cash and short term funds	25,317,238		25,317,238
在銀行及其他金融機構之	Placements with banks and advances to			
存款及貸款	banks and other financial institutions	2,469,645		2,469,645
商業票據	Trade bills	1,992,380		1,992,380
持作買賣用途證券	Trading securities	247		247
衍生金融工具	Derivative financial instruments	44,720	565,117	609,837
以公平價值經損益表	Financial assets at fair value through			
入賬金融資產	profit or loss	1,690,010		1,690,010
客戶貸款	Loans and advances to customers	68,152,663		68,152,663
證券投資	Investment securities	13,219,310		13,219,310
- 備供銷售證券	<ul><li>available-for-sale</li></ul>	10,137,811		10,137,811
- 持至到期之證券	<ul><li>held-to-maturity</li></ul>	3,081,499		3,081,499
於聯營公司之投資	Investment in an associate	28,484		28,484
無形資產	Intangible assets	1,080,854		1,080,854
租賃土地權益	Property, plant and equipment	211,342		211,342
遞延税項資產	Leasehold land and land use rights	91,704		91,704
其他資產	Other assets	1,100,726	(182,763)	917,963
資產總額	Total assets	115,399,323	382,354	115,781,677

#### 主要會計政策概述(續) 2

2.4 上一年之重報賬項(續)

綜合資產負債表(續)

# **SUMMARY OF SIGNIFICANT ACCOUNTING POLICIES**

重報 Restated

2.4 Prior year restatements (continued)

Consolidated Balance Sheet (continued)

		二零零五年 十二月三十一日 31 December 2005 千港元 HK\$'000	以往年度重報 Prior year restatements 千港元 HK\$'000	二零零五年 十二月三十一日 31 December 2005 千港元 HK\$'000
		ПКФ 000	ПКФ 000	ПКФ 000
負債	Liabilities			
銀行同業及其他金融機構之	Deposits from banks and other financial			
存款及結餘	institutions	25,095,384	505 117	25,095,384
衍生金融工具	Derivative financial instruments	157,802	565,117	722,919
客戶存款	Deposits from customers	60,990,148		60,990,148
一公平價值經損益表入賬	- at fair value through profit or loss	487,255		487,255
一以攤銷成本 已發行存款證	- at amortised cost	60,502,893		60,502,893
一公平價值經損益表入賬 一公平價值經損益表入賬	Certificates of deposits issued  – at fair value through profit or loss	9,351,305 4,506,081		9,351,305 4,506,081
一以攤銷成本	at lair value through profit or loss      at amortised cost	4,506,081		4,306,081
已發行債券	Debt securities in issue	4,040,224		4,040,224
一公平價值經損益表入賬 一公平價值經損益表入賬	at fair value through profit or loss	2,978,615		2,978,615
現行税項負債	Current income tax liabilities	8,333		8,333
遞延税項負債	Deferred income tax liabilities	4,799		4,799
次級債券	Subordinated debt	-,755	5,338,775	5,338,775
其他負債	Other liabilities	1,604,308	(182,763)	1,421,545
負債總額	Total liabilities	100,190,694	5,721,129	105,911,823
股東權益	Equity			
借入資本	Loan Capital	5,338,775	(5,338,775)	-
股本	Share capital	2,242,518		2,242,518
保留盈利	Retained earnings	2,106,340		2,106,340
其他儲備	Other reserves	5,520,996		5,520,996
股東權益總額	Total equity	15,208,629	(5,338,775)	9,869,854
股東權益及負債總額	Total equity and liabilities	115,399,323	382,354	115,781,677

### 2 主要會計政策概述(續)

2.4 上一年之重報賬項(續)

資產負債表

# 2 SUMMARY OF SIGNIFICANT ACCOUNTING POLICIES

2.4 Prior year restatements (continued)

**Balance Sheet** 

		二零零五年 十二月三十一日 31 December 2005 千港元 HK\$'000	以往年度重報 Prior year restatements 千港元 HK\$'000	重報 Restated 二零零五年 十二月三十一日 31 December 2005 千港元 HK\$'000
資產	Assets			
現金及短期資金	Cash and short term funds	24,888,944		24,888,944
在銀行及其他金融機構之	Placements with banks and advances to			
存款及貸款	banks and other financial institutions	2,469,645		2,469,645
商業票據	Trade bills	1,992,380		1,992,380
持作買賣用途證券	Trading securities	247		247
衍生金融工具	Derivative financial instruments	44,720	565,117	609,837
以公平價值經損益表	Financial assets at fair value through			
入賬金融資產	profit or loss	1,690,010		1,690,010
客戶貸款	Loans and advances to customers	67,095,289		67,095,289
證券投資	Investment securities	13,219,824		13,219,824
-備供銷售證券	<ul><li>available-for-sale</li></ul>	10,137,056		10,137,056
-持至到期之證券	<ul><li>held-to-maturity</li></ul>	3,082,768		3,082,768
於聯營公司之投資	Investment in an associate	14,508		14,508
於附屬公司之投資	Investments in subsidiaries	3,318,639		3,318,639
無形資產	Intangible assets	756,722		756,722
租賃土地權益	Property, plant and equipment	124,547		124,547
遞延税項資產	Leasehold land and land use rights	91,704		91,704
其他資產	Other assets	1,102,727	(182,763)	919,964
資產總額	Total assets	116,809,906	382,354	117,192,260

#### 主要會計政策概述(續) 2

2.4 上一年之重報賬項(續)

資產負債表(續)

# **SUMMARY OF SIGNIFICANT ACCOUNTING POLICIES**

重報

2.4 Prior year restatements (continued)

Balance Sheet (continued)

		二零零五年 十二月三十一日 31 December 2005 千港元 HK\$'000	以往年度重報 Prior year restatements 千港元 HK\$'000	Restated 二零零五年 十二月三十一日 31 December 2005 千港元 HK\$'000
負債	Liabilities			
銀行同業及其他金融機構之	Deposits from banks and other financial			
存款及結餘	institutions	24,329,654		24,329,654
衍生金融工具	Derivative financial instruments	157,802	565,117	722,919
客戶存款	Deposits from customers	66,475,461		66,475,461
一公平價值經損益表入賬	<ul> <li>at fair value through profit or loss</li> </ul>	3,462,522		3,462,522
一以攤銷成本	<ul> <li>at amortised cost</li> </ul>	63,012,939		63,012,939
已發行存款證	Certificates of deposits issued	9,351,305	1	9,351,305
一公平價值經損益表入賬	<ul> <li>at fair value through profit or loss</li> </ul>	4,506,081		4,506,081
一以攤銷成本	<ul> <li>at amortised cost</li> </ul>	4,845,224		4,845,224
現行税項負債	Current income tax liabilities	6,553		6,553
遞延税項負債	Deferred income tax liabilities	4,799		4,799
次級債券	Subordinated debt	=	5,338,775	5,338,775
其他負債	Other liabilities	1,594,956	(182,763)	1,412,193
負債總額	Total liabilities	101,920,530	5,721,129	107,641,659
股東權益	Equity			
借入資本	Loan Capital	5,338,775	(5,338,775)	-
股本	Share capital	2,242,518		2,242,518
保留盈利	Retained earnings	1,826,641		1,826,641
其他儲備	Other reserves	5,481,442		5,481,442
股東權益總額	Total equity	14,889,376	(5,338,775)	9,550,601
股東權益及負債總額	Total equity and liabilities	116,809,906	382,354	117,192,260

### 賬目附註

### Notes to the Accounts

#### 2 主要會計政策概述(續)

#### 2.5 綜合賬目

綜合賬目包括本銀行及其所有附屬公司截至 十二月三十一日之賬目。

#### (a) 附屬公司

附屬公司為本銀行直接或間接控制董事會之組成,超過半數投票權或持有過半數已發行股本,或本銀行有權對財務與經營政策實施主導性影響之公司。年內所收購或出售之附屬公司之業績已自收購生效日起或截至出售生效日為止(如適用)計入綜合損益內。

本集團成員公司間所有重大交易及結餘已 在綜合賬目內對鎖。

出售附屬公司之盈虧乃指出售所得款項與 本集團應佔資產淨值及任何計入儲備而未 曾於綜合損益表扣除或確認之商譽或負商 譽之差額。

在本銀行的資產負債表中,於附屬公司之 投資按成本減任何減值損失撥備列賬。附 屬公司的業績按已收及應收股息為基準入 賬。

#### (b) 聯營公司

聯營公司為附屬公司或共同控制實體以外,且本集團一般持有其股本投票權不少於20%權益作長期投資而對其管理有重大影響力之公司。

綜合損益表已包括本集團於該年度應佔聯營公司之業績,而綜合資產負債表已包括本集團應佔聯營公司之資產淨值及按權益會計處理之收購產生的商譽扣除減值損失。

在本銀行的資產負債表中,於聯營公司之 投資按成本減任何減值損失撥備列賬。聯 營公司的業績按已收及應收股息為基準入 賬。

在聯營公司的投資賬面值為零時,除非本 集團就有關聯營公司負有責任或擔保責 任,否則便不再採用權益會計法入賬。

# 2 SUMMARY OF SIGNIFICANT ACCOUNTING POLICIES (continued)

#### 2.5 Consolidation

The consolidated accounts include the accounts of the Bank and all its subsidiaries made up to 31 December.

#### (a) Subsidiaries

Subsidiaries are those entities in which the Bank, directly or indirectly, controls the composition of the Board of Directors, controls more than half of the voting power or holds more than half of the issued share capital or over which the Bank has a contractual right to exercise a dominent influence with respect to that entity's financial and operating policies. The results of subsidiaries acquired or disposed of during the year are included in the consolidated income statement from the effective date of acquisition or up to the effective date of disposal, as appropriate.

All significant intercompany transactions and balances within the Group are eliminated on consolidation.

The gain or loss on the disposal of a subsidiary represents the difference between the proceeds of the sale and the Group's share of its net assets together with any goodwill or negative goodwill taken to reserves and which was not previously charged or recognised in the consolidated income statement.

In the Bank's balance sheet, the investments in subsidiaries are stated at cost less provision for impairment losses. The results of subsidiaries are accounted for by the Bank on the basis of dividends received and receivable.

#### (b) Associates

An associate is an entity, not being a subsidiary or a jointly-controlled entity, in which the Group has a long term interest of generally not less than 20% of the equity voting rights and over which it is in a position to exercise significant influence.

The consolidated income statement includes the Group's share of the results of an associate for the year. The consolidated balance sheet includes the Group's share of the net assets of the associate including goodwill on acquisition under the equity method of accounting less any impairment losses.

In the Bank's balance sheet, the investment in an associate is stated at cost less provision for impairment losses. The results of the associates are accounted for by the Bank on the basis of dividends received and receivable.

Equity accounting is discontinued when the carrying amount of the investment in an associate reaches zero, unless the Group has incurred obligations or guaranteed obligations in respect of the associate.

#### 主要會計政策概述(續) 2

#### 2.6 利息收入及支出

所有按攤銷成本及採用實際利率法計量之工具 之利息收入及支出列入損益表。

實際利率法是一種計算金融資產或金融負債攤 銷成本,以及分配利息收入及利息支出於相關 期間之方法。實際利率是可準確將金融工具在 預計年期內產生之未來現金支出或收入折算為 現值,或在較短期內折算為該金融資產或金融 負債賬面值之利率(如適用)。當計算實際利率 時,本集團在估計現金流時須考慮金融工具(例 如預付選擇權)之所有合約條款,但不包括未來 信貸損失。實際利率組成部分之計算包括所有 合約對手之間之收費及點子支出或收入、交易 成本及其他所有溢價或折扣。

若金融資產或一組相類之金融資產之價值因減 值損失而被撇減,計算利息收入時則以計算減 值損失時用以折現未來現金流量之利率確認。

#### 2.7 金融資產

本集團將其金融資產歸為以下類別:以公平價 值經損益表入賬之金融資產、貸款及應收款 項、持至到期之證券及備供銷售金融資產。該 分類取決於所購入金融資產之用途而定。管理 層於首次確認金融資產時決定分類。本集團在 首次成為合約一方時釐定該合約是否內含衍生 工具。如內含衍生工具之經濟性質及風險與主 合約之經濟性質及風險並無密切關系則該等內 含衍生工具需與其非以公平價值經損益表入賬 之主要合約分開處理。

#### SUMMARY OF SIGNIFICANT ACCOUNTING POLICIES (continued)

#### 2.6 Interest income and expense

Interest income and expense are recognised in the income statement for all instruments measured at amortised cost using the effective interest method.

The effective interest method is a method of calculating the amortised cost of a financial asset or a financial liability and of allocating the interest income or interest expense over the relevant period. The effective interest rate is the rate that exactly discounts estimated future cash payments or receipts through the expected life of the financial instrument or, when appropriate, a shorter period to the net carrying amount of the financial asset or financial liability. When calculating the effective interest rate, the Group estimates cash flows considering all contractual terms of the financial instrument (for example, prepayment options) but does not consider future credit losses. The calculation includes all fees and points paid or received between parties to the contract that are an integral part of the effective interest rate, transaction costs and all other premiums or discounts.

Once a financial asset or a group of similar financial assets has been written down as a result of an impairment loss, an interest income is recognised using the rate of interest used to discount the future cash flows for the purpose of measuring the impairment loss.

#### 2.7 Financial assets

The Group classifies its financial assets in the following categories: financial assets at fair value through profit or loss, loans and receivables, held-to-maturity securities, and available-for-sale financial assets. The classification depends on the purpose for which the financial assets were acquired. Management determines the classification of its financial assets at initial recognition. The Group considers whether a contract contains an embedded derivative when the Group first becomes a party to it. The embedded derivatives are separated from the host contract which is not measured at fair value through profit or loss when the analysis shows that the economic characteristics and risks of embedded derivatives are not closely related to those of the host contract.

# 賬目附註

### Notes to the Accounts

#### 2 主要會計政策概述(續)

#### 2.7 金融資產(續)

(a) 以公平價值經損益表入賬之金融資產 此類別可細分為持作買賣用途之金融資產 及於購入時指定為以公平價值經損益表入 賬之金融資產。倘購入之金融資產主要為 短期持作買賣用途,則歸類為持作買賣用 途之金融資產。衍生工具,包括分開處理 的內含衍生工具亦歸類為持作買賣用途, 除非已指定作為對沖用途。持作買賣的投 資收益或損失在收益表中確認。以公平價 值經損益表入賬的金融資產之股息在本集 團取得獲派股息權利時於損益表確認。

> 倘若一項合約包含一種以上的衍生工具, 則整個混合合約可指定為以公平價值經損 益表入賬的金融資產,除非內含衍生工具 不會對現金流量造成太大變動或明確禁止 分開處理內含衍生工具。

> 符合下列準則之金融資產一般歸類為於購入時指定為以公平價值經損益表入賬之金融資產:

- 該資產能消除或重大地減低以不同 基準計量資產或負債或確認其損益 上不一致之計量或確認情況(或稱為 「會計錯配」);或
- 一組金融資產及根據明文訂明之風險 管理或投資策略列明以公平值基準進 行管理及衡量其表現,此乃提供有關 該等資產之資料供內部審閱之方法。

#### (b) 貸款及應收款項

貸款及應收款項(包括現金及短期資金在銀行及其他金融機構之存款及貸款、商業票據以及客戶貸款)為有固定或可確定付款之非衍生金融資產,此等資產並沒有在活躍市場報價。

#### (c) 持至到期之證券

持至到期之證券包括有固定或可確定付款 金額及有固定期限的非衍生金融資產,本 集團有明確意向和能力持至到期日。倘本 集團出售或重新分類重大金額之持至到期 之資產,所有該類證券之性質將改變,並 重新歸類為備供銷售資產。

# 2 SUMMARY OF SIGNIFICANT ACCOUNTING POLICIES (continued)

#### 2.7 Financial assets (continued)

(a) Financial assets at fair value through profit or loss

This category has two sub-categories: financial assets held for trading, and those designated at fair value through profit or loss at inception. A financial asset is classified as held for trading if it is acquired principally for the purpose of selling in the short term. Derivatives, including separated embedded derivatives, are also categorised as held for trading unless they are designated as hedges. Gain or loss on investments held for trading are recognised in the income statement. Dividends on financial assets at fair value through profit or loss are recognised in the income statement when the Group's right to receive payment is established.

Where a contract contains one or more embedded derivatives, the entire hybrid contract may be designated as a financial asset at fair value through profit or loss, except where the embedded derivative does not significantly modify the cash flows or it is clear that separation of the embedded derivative is prohibited.

A financial asset is designated as fair value through profit or loss at inception if it meets the following criteria:

- It eliminates or significantly reduces a measurement or recognition inconsistency (sometimes referred to as "an accounting mis-match") that would otherwise arise from measuring assets or liabilities or recognising the gains and losses on them on different bases; or
- A group of financial assets is managed and its performance is evaluated on a fair value basis, in accordance with a documented risk management or investment strategy, and this is the basis on which the information about the assets is provided internally.

#### (b) Loans and receivables

Loans and receivables, including cash and short-term funds, placements with banks and advances to banks and other financial institutions, trade bills and loans and advances to customers, are non-derivative financial assets with fixed or determinable payments that are not quoted in an active market.

#### (c) Held-to-maturity securities

Held-to-maturity securities are non-derivative financial assets with fixed or determinable payments and fixed maturity that the Group's management has the positive intention and ability to hold to maturity. Were the Group to sell or reclassify other than an insignificant amount of held-to-maturity securities, the entire category would be tainted and reclassified as available-for-sale.

#### 主要會計政策概述(續) 2

#### 2.7 金融資產(續)

#### 備供銷售之投資 (d)

備供銷售金融資產為被指定為備供銷售之 非衍生金融資產,或並非分類為任何其他 類別之金融資產。備供銷售金融資產為有 計劃作不設限期持有之金融資產,但可能 因應流動資金之需要或利率、匯率或權益 價格變動而出售。

金融資產之買賣按交易日基準(本集團承諾購買 或出售資產之日)確認。所有並非以公平價值 經損益表入賬之金融資產初時按公平值加直接 產生之交易成本確認。根據該等金融資產取得 現金流量之權利到期或已轉讓, 並且本集團已 轉讓絕大部分風險及回報及(a)已轉讓資產之絕 大部分風險及回報,或(b)未轉讓或承擔資產之 絕大部分風險及回報,但已轉讓資產之控制權 時,則取消對註等金融資產之確認。

倘若本集團已轉讓其取得某項資產的現金流的 權利,但未轉讓該項資產之絕大部分風險及回 報,亦未轉讓對該項資產之控制權,則該項資 產以本集團於其中持續參與之部分為限予以確 認。以所轉讓的資產設立的擔保為表現形式的 持續參與,按該項資產原有賬面值與本集團可 被要求償付之最高代價金額兩者中較低者計 量。

備供銷售金融資產及以公平價值經損益表入賬 之金融資產其後其以公平值列賬。貸款及應收 款項及持至到期之證券則採用實際利率法以攤 銷成本列賬。「以公平價值經損益表入賬之金融 資產」類別之公平值之變動所產生之收益及虧 損,於其產生期間列入損益表。因備供銷售金 融資產公平值變動產生之未變現收益及虧損於 權益中直接確認,直至有關金融資產取消確認 或減值,屆時以往於權益確認之累積收益或虧 損將於損益表中確認。然而,使用實際利率法 計算之利息乃於損益表中確認。備供銷售股本 工具之股息在本集團取得獲派股息權利時於損 益表確認。

#### SUMMARY OF SIGNIFICANT ACCOUNTING POLICIES (continued)

#### 2.7 Financial assets (continued)

#### Available-for-sale financial assets

Available-for-sale financial assets are non-derivatives that are either designated in this category or not classified in any of the other categories. Available-for-sale financial assets are those intended to be held for an indefinite period of time, which may be sold in response to needs for liquidity or changes in interest rates, exchange rates or equity prices.

Purchases and sales of financial assets are recognised on tradedate, that is, the date on which the Group commits to purchase or sell the asset. Financial assets are initially recognised at fair value plus directly attributable transaction costs for all financial assets not carried at fair value through profit or loss. Financial assets are derecognised when the rights to receive cash flows from the financial assets have expired or have been transferred and the Group has transferred substantially all risks and rewards of ownership and either (a) has transferred substantially all the risks and rewards of the asset, or (b) has neither transferred nor retained substantially all the risks and rewards of the asset, but has transferred control of the asset

Where the Group has transferred its rights to receive cash flows from an asset and has neither transferred nor retained substantially all the risks and rewards of the asset nor transferred control of the asset, the asset is recognised to the extent of the Group's continuing involvement in the asset. Continuing involvement that takes the form of a guarantee over the transferred asset is measured at the lower of the original carrying amount of the asset and the maximum amount of consideration that the Group could be required to repay.

Available-for-sale financial assets and financial assets at fair value through profit or loss are subsequently carried at fair value. Loans and receivables and held-to-maturity securities are carried at amortised cost using the effective interest method. Gains and losses arising from changes in the fair value of the 'financial assets at fair value through profit or loss' category are included in the income statement in the period in which they arise. Unrealised gains and losses arising from changes in the fair value of available-for-sale financial assets are recognised directly in equity, until the financial asset is derecognised or impaired at which time the cumulative gain or loss previously recognised in equity should be recognised in the income statement. However, interest calculated using the effective interest method is recognised in the income statement. Dividend on available-for-sale instruments are recognised in the income statement when the Group's right to receive payment is established.

#### 主要會計政策概述(續) 2

#### 2.7 金融資產(續)

上市投資公平值乃按現行買入價計算。倘金融 資產之市場並不活躍(及就非上市證券而言), 本集團會採用估值方法訂出公平值,包括採用 近期按公平原則進行之交易、參考其他大致相 同的工具、現金流量折現分析及經改進以反映 發行人特殊情況之期權定價模式釐定公平值。

#### 2.8 金融資產減值

#### 以攤銷成本列賬之資產

本集團會於各結算日評估是否存在客觀證 據證明某項金融資產或金融資產組別出現 減值。只當有客觀證據證明於首次確認資 產後發生一宗或多宗事件導致出現減值 (「虧損事件」),而該宗(或該等)虧損事 件對該項或該組金融資產之估計未來現金 流量構成之影響可以可靠地作出估計,有 關之金融資產方被視為減值及產生減值損 失。

證明某項或某組金融資產減值之客觀證 據,包括本集團得悉有關以下虧損事件之 可觀察資料:

- 發行人或義務人出現重大財政困 難;
- 違反合約,例如逾期支付或拖欠利 息或本金;
- 本集團為著與借款人之財政困難有 關之經濟或法律理由,給予借款人 一項借款人在其他情況下不會考慮 之優惠;
- 借款人可能會破產或進行其他財務 重組;
- 因為出現財政困難而導致該金融資 產失去活躍市場;或
- 可察覺之資料顯示一組金融資產自 首次確認入賬後,其估計未來現金 流量出現可計量之下跌,儘管尚未 能確認組合內導致有關下跌之個別 金融資產,包括該組別之借款人付 款狀況出現逆轉;或與該組別資產 拖欠情況有關之國家或當地經濟狀 況。

#### SUMMARY OF SIGNIFICANT ACCOUNTING POLICIES (continued)

#### 2.7 Financial assets (continued)

The fair values of quoted investments are based on current bid prices. If the market for a financial asset is not active (and for unlisted securities), the Group establishes the fair value by using valuation techniques. These include the use of recent arm's length transactions, reference to other instruments that are substantially the same, a discounted cash flow analysis, and option pricing models refined to reflect the issuer's specific circumstances.

#### 2.8 Impairment of financial assets

#### Assets carried at amortised cost

The Group assesses at each balance sheet date whether there is objective evidence that a financial asset or a group of financial assets is impaired. A financial asset or a group of financial assets is impaired and impairment losses are incurred if, and only if, there is objective evidence of impairment as a result of one or more events that occurred after the initial recognition of the asset ('loss event') and that loss event (or events) has an impact on the estimated future cash flows of the financial asset or group of financial assets that can be reliably estimated.

Objective evidence that a financial asset or a group of assets is impaired includes observable data that comes to the attention of the Group about the following loss events:

- significant financial difficulty of the issuer or obligor;
- a breach of contract, such as a default or delinquency in interest or principal payments;
- the Group, for economic or legal reasons relating to the borrower's financial difficulty, granting to the borrower a concession that the lender would not otherwise consider;
- it becoming probable that the borrower will enter into bankruptcy or other financial reorganisation;
- the disappearance of an active market for that financial asset because of financial difficulties: or
- observable data indicating that there is a measurable decrease in the estimated future cash flows from a group of financial assets since the initial recognition of those assets, although the decrease cannot yet be identified with the individual financial assets in the group, including adverse changes in the payment status of borrowers in the group; or national or local economic conditions that correlate with the defaults on the assets in the group.

#### 主要會計政策概述(續) 2

#### 2.8 金融資產減值(續)

#### 以攤銷成本列賬之資產(續)

本集團首先評估有否客觀證據證明個別重 大之金融資產個別出現減值,以及不屬個 別重大之金融資產個別或整體上出現減 值。若本集團認為不存有任何客觀證據證 明個別評估之金融資產出現減值,不論是 否屬重大,有關資產將分類至具類同信貸 風險特徵之金融資產組別內按組合整體評 估減值。個別評估減值並已確認或持續確 認減值損失之資產不在組合內評估減值。

若有客觀證據證明按攤銷成本列賬之貸款 及應收款項或持至到期之證券出現減值損 失,則以資產之賬面值,與按金融資產原 來之實際利率折現估計未來現金流量(不 包括未產生之未來信貸虧損)之現值兩者 之間之差額計算虧損之金額。資產之賬 面值透過在準備賬內扣減,虧損金額則於 損益表內確認。倘貸款、應收款或持至到 期之證券按浮動利率計息,計量任何減值 損失之折現率為合約下釐定之現行實際利 率。本集團可實際上以觀察所得市價按工 具之公平值計量減值。

計算已抵押金融資產之估計日後現金流量 之現值,反映取消贖回權可能產生之現金 流量,減去獲取及出售擔保(不論是否可 能取消贖回權)之成本。

按組合基準進行減值評估時, 金融資產 按類同信貸風險特點(即集團考慮資產類 別、行業、地區、抵押類別、過往逾情況 及其他相關因素)分類。該等特點反映債 務人根據受評估資產之合約條款於所有債 務到期時還款之能力,因而與估計該等資 產組別日後現金流量有關。

一組按組合基準進行減值評估之金融資產 之日後現金流量,乃按該組別資產之合約 現金流量及與該組別資產具相若信貸風險 特質之資產過往虧損經驗作出估計。過 往虧損經驗會根據現時可觀察之資料作調 整,以反映並沒有對過往經驗所依據之該 期間產生影響之現有狀況之影響,以及消 除於過往期間出現但現時並不存在之條件 之影響。

#### SUMMARY OF SIGNIFICANT ACCOUNTING POLICIES (continued)

#### 2.8 Impairment of financial assets (continued)

#### Assets carried at amortised cost (continued)

The Group first assesses whether objective evidence of impairment exists individually for financial assets that are individually significant, and individually or collectively for financial assets that are not individually significant. If the Group determines that no objective evidence of impairment exists for an individually assessed financial asset, whether significant or not, it includes the asset in a group of financial assets with similar credit risk characteristics and collectively assesses them for impairment. Assets that are individually assessed for impairment and for which an impairment loss is or continues to be recognised are not included in a collective assessment of impairment.

If there is objective evidence that an impairment loss on loans and receivables or held-to-maturity securities carried at amortised cost has been incurred, the amount of the loss is measured as the difference between the asset's carrying amount and the present value of estimated future cash flows (excluding future credit losses that have not been incurred) discounted at the financial asset's original effective interest rate. The carrying amount of the asset is reduced through the use of an allowance account and the amount of the loss is recognised in the income statement. If a loan, a receivable or held-to-maturity securities has a variable interest rate, the discount rate for measuring any impairment loss is the current effective interest rate determined under the contract. As a practical expedient, the Group may measure impairment on the basis of an instrument's fair value using an observable market price.

The calculation of the present value of the estimated future cash flows of a collateralised financial asset reflects the cash flows that may result from foreclosure less costs for obtaining and selling the collateral, whether or not the foreclosure is probable.

For the purposes of a collective evaluation of impairment, financial assets are grouped on the basis of similar credit risk characteristics (i.e., on the basis of the Group's grading process that considers asset type, industry, geographical location, collateral type, overdue status and other relevant factors). Those characteristics are relevant to the estimation of future cash flows for groups of such assets by being indicative of the debtors' ability to pay all amounts due according to the contractual terms of the assets being evaluated.

Future cash flows in a group of financial assets that are collectively evaluated for impairment are estimated on the basis of the contractual cash flows of the assets in the Group and the historical loss experience for assets with credit risk characteristics similar to those in the Group. Historical loss experience is adjusted on the basis of current observable data to reflect the effects of current conditions that did not affect the period on which the historical loss experience is based and to remove the effects of conditions in the historical period that do not exist currently.

## 2 主要會計政策概述(續)

#### 2.8 金融資產減值(續)

#### (a) 以攤銷成本列賬之資產(續)

賬目內必須反映一組資產日後現金流量之預期改變,並須與不同期間相關之可觀察資料之變動(如失業率、物業價格、付款情況,或其他可顯示該組別損失之可能性及損失程度之改變)方向一致。本集團定期檢討用作預計日後現金流量之方法及假設,以減低虧損估計與實際虧損之間之差距。

未能收回之貸款將在貸款減值相關之準備中予以撇銷。該等貸款將於完成所有必須程序及確定虧損金額後予以撇銷。倘日後收回過往所撇銷之金額,將在損益表中扣除貸款減值準備。

倘於某一將來之期間,減值損失金額減少,同時該等減少客觀地與確認減值後發生之事項相關(例如債務人信貸評級改善),則透過調整準備賬將過往確認之減值損失撥回。撥回之金額以該項資產之賬面值於撥回之日並未超過其攤銷成本為限於損益表中確認。

#### (b) 以公平值列賬之資產

# 2 SUMMARY OF SIGNIFICANT ACCOUNTING POLICIES (continued)

#### 2.8 Impairment of financial assets (continued)

#### (a) Assets carried at amortised cost (continued)

Estimates of changes in future cash flows for groups of assets should reflect and be directionally consistent with changes in related observable data from period to period (for example, changes in unemployment rates, property prices, payment status, or other factors indicative of changes in the probability of losses in the group and their magnitude). The methodology and assumptions used for estimating future cash flows are reviewed regularly by the Group to reduce any differences between loss estimates and actual loss experience.

When a loan is uncollectable, it is written off against the related allowances for loan impairment. Such loan is written off after all the necessary procedures have been completed and the amount of the loss has been determined. Subsequent recoveries of amounts previously written off decrease the amount of the allowances for loan impairment in the income statement

If, in a subsequent period, the amount of the impairment loss decreases and the decrease can be related objectively to an event occurring after the impairment was recognised (such as an improvement in the debtor's credit rating), the previously recognised impairment loss is reversed by adjusting the allowance account. The amount of the reversal is recognised in the income statement to the extent that the carrying value of the assets does not exceed its amortised cost at the reversal date.

#### (b) Assets carried at fair value

The Group assesses at each balance sheet date whether there is objective evidence that a financial asset or a group of financial assets is impaired. In the case of equity investments classified as available-for-sale, a significant or prolonged decline in the fair value of the security below its cost is considered in determining whether the assets are impaired. If any such evidence exists for available-for-sale financial assets, the cumulative loss – measured as the difference between the acquisition cost and the current fair value, less any impairment loss on that financial asset previously recognised in the income statement - is removed from equity and recognised in the income statement. Impairment losses recognised in the income statement on equity instruments are not reversed through the income statement. If, in a subsequent period, the fair value of a debt instrument classified as available-for-sale increases and the increase can be objectively related to an event occurring after the impairment loss was recognised in the income statement, the impairment loss is reversed through the income statement

## Notes to the Accounts

#### 主要會計政策概述(續) 2

#### 2.9 金融負債

金融負債歸類為兩個類別:以公平價值經損益 表入賬之金融負債及其他金融負債。所有金融 負債均於訂立時歸類,並初步以公平值確認。

以公平價值經損益表入賬之金融負債 此歸類細分為兩個類別:持作買賣用途之 金融負債,以及於訂立時指定以公平價值 經損益表入賬之金融負債。

> 倘所訂立之金融負債主要為短期持有作購 回用途,則歸類為持有作買賣用途。此分 類 金融負債按公平值列值,而任何因公平 值變動產生之盈虧均於損益表內確認。

> 倘若合約包括一種以上的內含衍生工具, 則整個混合合約可指定為以公平價值經損 益表入賬的金融負債,除非內含之衍生工 具不對現金流造成太大變動或明確禁止分 開處理內含衍生工具。

> 符合下列條件之金融負債一般歸類為於訂 立時指定以公平價值經損益表入賬:

- 該資產能消除或重大地減低以不同 基準計量資產或負債或確認其損益 上不一致之計量或確認情況(或稱為 「會計錯配」);或
- 金融負債根據明文訂明之風險管理 或投資策略列明以公平值基準進行 管理及衡量其表現,此乃提供有關 該等負債之資料供內部審閱之方 法。

指定以公平價值經損益表入賬之金融負 債,包括涉及若干衍生工具下之客戶存 款,於訂立被指定為以公平價值經損益表 入賬之金融負債。指定以公平價值經損益 表入賬之金融負債按公平值列示,任何因 公平值變動產生之盈虧均於損益表內確 認。

#### SUMMARY OF SIGNIFICANT ACCOUNTING POLICIES (continued)

#### 2.9 Financial liabilities

Financial liabilities are classified into two categories: financial liabilities at fair value through profit or loss and other financial liabilities. All financial liabilities are classified at inception and recognised initially at fair value.

Financial liabilities at fair value through profit or loss This category has two sub-categories: financial liabilities held for trading, and those designated at fair value through profit or loss at inception.

A financial liability is classified as held for trading if it is incurred principally for the purpose of repurchasing in the short term. It is carried at fair value and any gains and losses from changes in fair value are recognised in the income statement.

Where a contract contains one or more embedded derivatives, the entire hybrid contract may be designated as a financial liability at fair value through profit or loss, except where the embedded derivative does not significantly modify the cash flows or it is clear that separation of the embedded derivative is prohibited.

A financial liability is designated as fair value through profit or loss at inception if it meets the following criteria:

- It eliminates or significantly reduces a measurement or recognition inconsistency (sometimes referred to as "an accounting mis-match") that would otherwise arise from measuring assets or liabilities or recognising the gains and losses on them on different bases; or
- A group of financial liabilities is managed and its performance is evaluated on a fair value basis, in accordance with a documented risk management or investment strategy, and this is the basis on which the information about the liabilities is provided internally.

Financial liabilities designated as at fair value through profit or loss, including deposits received from customers that are embedded with certain derivatives, are designated as such at inception. Financial liabilities designated at fair value through profit or loss are carried at fair value and any gains and losses from changes in fair value are recognised in the income statement.

## 2 主要會計政策概述(續)

#### 2.9 金融負債(續)

#### (b) 其他金融負債

其他金融負債以攤銷成本列賬。扣除交易 成本後所得款項與贖回價值兩者之差額, 均按實際利率法於其他金融負債年期內於 損益表確認。

金融負債於負債承擔被解除或取消或到期 時即取消確認。

倘現有金融負債被來自同一貸款人條款基本不同之其他金融負債取代,或現有負債之條款被大幅修訂,則該等變動或修訂被當作不再確認原負債及確認新負債處理,原負債與新負債各自賬面值之差額於損益表內確認。

#### 2.10 財務擔保合約

香港會計準則第39號內所指之財務擔保合約作為金融負債列賬。除以公平價值經損益表入賬之財務擔保合約外,該等合約初步按其公平價值加因收購或發行財務擔保合約而直接產生之交易成本確認。於初步確認之後,本集團按(i)根據香港會計準則第37號撥備、或然負債及或然資產釐定之金額;及(ji)初步確認之金額減(如適當)根據香港會計準則第18號收益確認之累計攤銷兩者中之較高者計量財務擔保合約。

## 2.11 衍生金融工具及對沖會計處理

衍生工具最初於訂立衍生工具合約之日按公平 值確認,其後按公平值重新計量。公平值乃根 據活躍市場所報之市價釐定,包括最近市場交 易及估值方法(包括現金流量折現模式及期權定 價模式)。當衍生工具之公平值為正數時,均作 為資產入賬;當公平值為負數時,則作為負債 入賬。

首次確認衍生工具之公平值以交易價格(即所給或所收代價之公平值)為最佳方法,除非該衍生工具可按從現有市場上其他相同衍生工具之交易(即無經修訂或改動)比較或根據變數僅包括從可觀察市場中資料之估值方法。如有關證據存在,本集團將於首日確認溢利。

# 2 SUMMARY OF SIGNIFICANT ACCOUNTING POLICIES (continued)

#### 2.9 Financial liabilities (continued)

#### (b) Other financial liabilities

Other financial liabilities are carried at amortised cost. Any difference between proceeds net of transaction costs and the redemption value is recognised in the income statement over the period of the other financial liabilities using the effective interest method.

A financial liability is derecognised when the obligation under the liability is discharged or cancelled or expires.

When an existing financial liability is replaced by another from the same lender on substantially different terms, or the terms of an existing liability are substantially modified, such an exchange or modification is treated as a derecognition of the original liability and a recognition of a new liability, and the difference between the respective carrying amounts is recognised in the income statement.

#### 2.10 Financial Guarantee Contracts

Financial guarantee contracts in the scope of HKAS 39 are accounted for as financial liabilities. A financial guarantee contract is recognised initially at its fair value plus transaction costs that are directly attributable to the acquisition or issue of the financial guarantee contract, except when such contract is recognised at fair value through profit or loss. Subsequent to initial recognition, the Group measures the financial guarantee contract at the higher of: (i) the amount determined in accordance with HKAS 37 Provision, Contingent Liabilities and Contingent Assets; and (ii) the amount initally recognised less, when appropriate, cumulative amortisation recognised in accordance with HKAS 18 Revenue.

#### 2.11 Derivative financial instruments and hedge accounting

Derivatives are initially recognised at fair value on the date on which a derivative contract is entered into and are subsequently re-measured at their fair value. Fair values are obtained from quoted market prices in active markets, including recent market transactions, and valuation techniques, including discounted cash flow models and options pricing models, as appropriate. All derivatives are carried as assets when fair value is positive and as liabilities when fair value is negative.

The best evidence of the fair value of a derivative at initial recognition is the transaction price (i.e., the fair value of the consideration given or received) unless the fair value of that instrument is evidenced by comparison with other observable current market transactions in the same instrument (i.e., without modification or repackaging) or based on a valuation technique whose variables include only data from observable markets. When such evidence exists, the Group recognises profits on day one.

#### 主要會計政策概述(續) 2

#### 2.11 衍生金融工具及對沖會計處理(續)

當其他金融工具內含之若干衍生工具(例如可換 股債券兑換期權)之經濟性質及風險與主合約並 無密切關係時,而主合約並非以公平價值經損 益表入賬,則作為個別衍生工具處理。

#### 符合作對冲會計處理之衍生工具

公平值收益或虧損結果之確認方法取決於衍生 工具是否指定為對沖工具,如屬者則須取決對 沖項目性質。本集團指定若干衍生工具為:(1) 已確認資產或負債或未確認落實承擔之公平值 之對沖(公平值對沖):或(2)歸屬於已確認資產 或負債極有可能之未來現金流或預期交易之對 沖(現金流對沖)。以此方法指定之衍生工具採 納對沖會計方式處理,惟須符合若干條件。

本集團於訂立交易時將訂立文據,訂明對沖工 具與所對沖項目之關係,以及其風險管理目標 及進行若干對沖交易之策略。本集團亦於開始 對沖時持續將其就用於對沖交易之衍生工具是 否對抵銷公平值變動或所對沖項目的現金流量 有顯著成效所進行之評估記錄。

## (a) 公平值對沖

被指定及適合作公平值對沖之衍生工具之 公平值變動, 連同與對沖風險相關之對沖 資產或負債之任何公平值變動,於損益表 中入賬。

倘對沖不再符合對沖會計處理之標準,則 採用實際利率法釐定對沖項目賬面值之調 整,於到期前期間在損益表攤銷,而對沖 股本證券賬面值之調整則於出售前一直保 存於保留盈利中。

#### SUMMARY OF SIGNIFICANT ACCOUNTING POLICIES (continued)

#### 2.11 Derivative financial instruments and hedge accounting (continued)

Certain derivatives embedded in other financial instruments, such as the conversion option in a convertible bond, are treated as separate derivatives when their economic characteristics and risks are not closely related to those of the host contract and the host contract is not carried at fair value through profit or loss.

#### Derivatives that qualify for hedge accounting

The method of recognising the resulting fair value gain or loss depends on whether the derivative is designated as a hedging instrument, and if so, the nature of the item being hedged. The Group designates certain derivatives as either: (1) hedges of the fair value of recognised assets or liabilities or unrecognised firm commitments (fair value hedge); or (2) hedges of highly probable future cash flows attributable to a recognised asset or liability, or a forecasted transaction (cash flow hedge). Hedge accounting is used for derivatives designated in this way provided certain criteria are met.

The Group documents, at the inception of the transaction, the relationship between hedging instruments and hedged items, as well as its risk management objective and strategy for undertaking various hedge transactions. The Group also documents its assessment, both at hedge inception and on an ongoing basis, of whether the derivatives that are used in hedging transactions are highly effective in offsetting changes in fair values or cash flows of hedged items.

#### (a) Fair value hedge

Changes in the fair value of derivatives that are designated and qualify as fair value hedges are recorded in the income statement, together with any changes in the fair value of the hedged asset or liability that are attributable to the hedged risk

If the hedge no longer meets the criteria for hedge accounting, the adjustment to the carrying amount of a hedged item for which the effective interest method is used is amortised to the income statement over the period to maturity. The adjustment to the carrying amount of a hedged equity security remains in retained earnings until the disposal of the equity security.

## Notes to the Accounts

## 2 主要會計政策概述(續)

#### 2.11 衍生金融工具及對沖會計處理(續)

符合作對冲會計處理之衍生工具(續)

#### (b) 現金流對沖

指定並合資格成為現金流量對沖之衍生工 具之公平價值如有任何變動,其有效部份 均在權益中確認。涉及無效部份之損益即 時在損益賬中確認。

在權益中累積之金額於對沖項目將會影響 損益之期間(例如進行已對沖之預測銷售) 在損益賬中再次重新處理。

當某項對沖工具到期或出售時,或當對沖安排不再符合對沖會計之條件時,當時存在於權益中之任何累計損益依舊列作權益,並在預計交易最終在損益賬中確認始予入賬。當預計某項預測交易不再進行時,在權益當中呈報之累計損益須即時轉撥至損益賬。

不符合作對沖會計處理之衍生工具 若干衍生工具並不符合作對沖會計處理。任何 不符合作對沖會計處理之衍生工具之公平值變 動即時於損益賬內確認。

## 2.12 抵銷金融工具

如具法定權利抵銷確認金額及計劃以淨額結算,或同時變賣資產以清償負債,金融資產和 金融負債互相抵銷,而在資產負債表內以淨額 列示。

#### 2.13 買賣協議

倘承讓人有權根據合約或慣例出售或轉按抵押品時,根據購回協議(「購回協議」)售出之證券在賬目內歸類為抵押資產;對手方之負債列入應付其他銀行款項、銀行同業存款、其據轉售協議(「轉售協議」)購入之證券列為向其他銀行或客戶作出之貸款及墊款(視乎適合而定)。售價與購回價之差額作為利息處理,並採用實際利率法於協議之年期內計算。借予對手方之證券亦保留在賬目內。

# 2 SUMMARY OF SIGNIFICANT ACCOUNTING POLICIES (continued)

# 2.11 Derivative financial instruments and hedge accounting (continued)

Derivatives that qualify for hedge accounting (continued)

#### (b) Cash flow hedge

The effective portion of changes in the fair value of derivatives that are designated and qualify as cash flow hedges is recognised in equity. The gain or loss relating to the ineffective portion is recognised immediately in the income statement.

Amounts accumulated in equity are recycled to the income statement in the periods in which the hedged item will affect profit or loss (for example, when the forecast sale that is hedged takes place).

When a hedging instrument expires or is sold, or when a hedge no longer meets the criteria for hedge accounting, any cumulative gain or loss existing in equity at that time remains in equity and is recognised when the forecast transaction is ultimately recognised in the income statement. When a forecast transaction is no longer expected to occur, the cumulative gain or loss that was reported in equity is immediately transferred to the income statement.

Derivatives that do not qualify for hedge accounting

Certain derivative instruments do not qualify for hedge accounting. Changes in the fair value of any derivative instrument that does not qualify for hedge accounting are recognised immediately in the income statement.

## 2.12 Offsetting financial instruments

Financial assets and liabilities are offset and the net amount is reported in the balance sheet when there is a legally enforceable right to offset the recognised amounts and there is an intention to settle on a net basis, or realise the asset and settle the liability simultaneously.

#### 2.13 Sale and repurchase agreements

Securities sold subject to repurchase agreements ("repos") are reclassified in the accounts as pledged assets when the transferee has the right by contract or custom to sell or re-pledge the collateral; the counterparty liability is included in amounts due to other banks, deposits from banks, other deposits or deposits due to customers, as appropriate. Securities purchased under agreements to resell ("reverse repos") are recorded as loans and advances to other banks or customers, as appropriate. The difference between sale and repurchase prices is treated as an interest and accrued over the life of the agreements using the effective interest method. Securities lent to counterparties are also retained in the accounts.

## Notes to the Accounts

#### 主要會計政策概述(續) 2

#### 2.13 買賣協議(續)

借入之證券不在賬目內確認,除非該等證券出 售給第三方(在該情況下,買賣及盈虧包含於交 易收益內)。歸還該等證券之責任作為交易負債 按公平值記錄。

#### 2.14 收回資產

已收回抵押資產在「其他資產」項下列作「持作 出售資產」,相關之貸款解除確認。已收回抵押 資產按賬面值及變現淨值之較低者列值。

#### 2.15 分部報告

業務分部為一組從事提供產品或服務之資產及 業務,而所承擔之風險及回報與其他分部不 同。地區分部為在某一經濟地區從事提供產品 或服務,而所承擔之風險及回報與其他經濟地 區之營運不同。

#### 2.16 外幣換算

#### (a) 功能及呈列貨幣

本集團旗下各機構之賬目中所載項目乃採 用該機構營運之主要經濟環境所使用之貨 幣(「功能」)計量。綜合賬目乃以港元呈 列。港元乃本銀行之運作及呈列貨幣。

#### (b) 交易及結餘

外幣交易按交易日現行之匯率換算為功能 貨幣。該等交易結算及以外幣結算之貨幣 性資產或負債按年終日之匯率換算所產生 之匯兑收益及虧損,將於損益賬內確認, 惟於股本中遞延為合資格現金流量對沖或 合資格淨投資對沖除外。

非貨幣性項目,如持有以公平值列入損益 賬的股本工具之換算差額將作為公平值收 益或虧損之一部分所呈報。非貨幣性項目 (如歸類為備供銷售之金融資產之證券)之 換算差額則列入權益公平值儲備。

#### SUMMARY OF SIGNIFICANT ACCOUNTING POLICIES (continued)

#### 2.13 Sale and repurchase agreements (continued)

Securities borrowed are not recognised in the accounts, unless these are sold to third parties, in which case the purchase and sale are recorded with the gain or loss included in the trading income. The obligation to return them is recorded at fair value as a trading

#### 2.14 Repossessed assets

Repossessed collateral assets are reported as "Assets held for sale" under "Other assets" and the relevant loans are derecognised. The repossessed collateral assets are measured at lower of carrying amount and net realisable value.

#### 2.15 Segment reporting

A business segment is a group of assets and operations engaged in providing products or services that are subject to risks and returns that are different from those of other business segments. A geographical segment is engaged in providing products or services within a particular economic environment that is subject to risks and returns that are different from those of segments operating in other economic environments.

#### 2.16 Foreign currency translation

#### (a) Functional and presentation currency

Items included in the accounts of each of the Group's entities are measured using the currency of the primary economic environment in which the entity operates (the "functional currency"). The consolidated accounts are presented in Hong Kong dollars, which is the Bank's functional and presentation currency.

#### Transactions and balances

Foreign currency transactions are translated into the functional currency using the exchange rates prevailing at the dates of the transactions. Foreign exchange gains and losses resulting from the settlement of such transactions and from the translations at year-end exchange rates of monetary assets and liabilities denominated in foreign currencies are recognised in the income statement, except when deferred in equity as qualifying cash flow hedges and qualifying net investment hedges.

Translation differences on non-monetary items, such as equity held at fair value through profit or loss, are reported as part of the fair value gain or loss. Translation differences on nonmonetary items, such as equities classified as available-forsale financial assets, are included in the fair value reserve in equity.

#### 2 主要會計政策概述(續)

#### 2.16 外幣換算(續)

#### (c) 集團旗下公司

本集團所有功能與呈列貨幣不同的機構 (均非高通脹經濟之貨幣)之業績及財務狀 況按以下方式換算為呈列貨幣:

- 各資產負債表所呈列之資產及負債 按結算日之收市匯率換算;
- 各損益賬之收入及支出按平均匯率 換算(如果此平均值並非該等交易 日期通行匯率的累積效果之合理 約數,收入及支出將於交易日期換 算);及
- 所有兑換之差額將確認為權益內一個獨立項目。

於合併賬目時,換算外國機構淨投資及指 定作為對沖該等投資之貸款及其他貨幣工 具所產生之兑換差額,分別單獨列入股東 權益。倘外國業務被售出,該等兑換差額 列作出售所得盈利或虧損之部分在損益賬 內確認。

因收購外國機構產生之商譽及公平值調整,被當作該外國機構之資產及負債處理,並按於結算日之匯率換算。

就綜合現金流量表而言,海外附屬公司之 現金流乃按現金流產生當日之匯率換算為 港元。海外附屬公司於整個年度之經常性 循環現金流按年內之加權平均匯率換算為 港元。

# 2 SUMMARY OF SIGNIFICANT ACCOUNTING POLICIES (continued)

#### 2.16 Foreign currency translation (continued)

#### (c) Group companies

The results and financial positions of all the group entities (none of which has the currency of a hyperinflationary economy) that have a functional currency different from the presentation currency are translated into the presentation currency as follows:

- assets and liabilities for each balance sheet presented are translated at the closing rate at the date of that balance sheet;
- income and expenses for each income statement are translated at average exchange rates (unless this average is not a reasonable approximation of the cumulative effect of the rates prevailing on the transaction dates, in which case income and expense are translated using the exchange rates prevailing at the dates of the transactions); and
- all resulting exchange differences are recognised as a separate component of equity.

On consolidation, exchange differences arising from the translation of the net investment in foreign entities, and of borrowings and other currency instruments designated as hedges of such investments, are included in a separate component of equity. When a foreign operation is sold, such exchange differences are recognised in the income statement as part of the gain or loss on sale.

Goodwill and fair value adjustments arising on the acquisition of a foreign entity are treated as assets and liabilities of the foreign entity and translated at the closing rate.

For the purpose of the consolidated cash flow statement, the cash flows of overseas subsidiaries are translated into Hong Kong dollars at the exchange rates ruling at the dates of the cash flows. Frequently recurring cash flows of overseas subsidiaries which arise throughout the year are translated into Hong Kong dollars at the weighted average exchange rates for the year.

## Notes to the Accounts

#### 主要會計政策概述(續) 2

#### 2.17 物業及設備

銀行物業主要包括分行及辦事處。銀行物業按 公平值(公平值乃根據外部獨立估值師至少每三 年一次定期進行之估值減後續折舊後得出)列 示。於重估日期,任何累積折舊與資產之賬面 值總額抵銷,淨額重報至資產之重估值金額。 所有其他物業及設備按歷史成本減折舊及減值 損失載列。歷史成本包括收購該等項目直接應 佔之支出。成本亦可包括來自因外幣購買物業 及設備之合資格現金流量對沖而產生之任何盈 利/虧損自權益轉出之部分。

只有當與該項目相關連之未來經濟利益可能流 向本集團,以及該項目之成本可以可靠地釐定 價值時,後續成本列於資產之賬面值中或作為 單獨資產確認(視乎適合而定)。所有其他修理 及維護開支均於該些修理及維護產生之財政期 間之損益賬內扣除。

因重估銀行物業產生之賬面值增加計入股東權 益下其他儲備中。用作抵銷同一資產過往增加 之減值,乃直接於權益中與公平值儲備抵銷; 所有其他減值於損益表內扣除。每年,以損益 表內扣除之資產之重估賬面值為基準之折舊與 以該資產之原始成本為基準之折舊之差額由重 估儲備轉撥到保留盈利內。

物業及設備之折舊採用直線法計算,以按下 文所示之年期內將成本或重估值金額撥入其 於估計使用年期之剩餘價值:

銀行物業 於所在土地之剩餘租賃 年期或五十年,以較短

者為準

租賃物業裝修 於租賃樓房之租賃年期或

十年,以較短者為準

傢俬及設備 四至十年

#### SUMMARY OF SIGNIFICANT ACCOUNTING POLICIES (continued)

#### 2.17 Property, plant and equipment

Bank premises and properties comprise mainly branches and offices. Bank premises and properties are shown at fair value, based on periodic, but at least triennial, valuations by external independent valuers, less subsequent depreciation. Any accumulated depreciation at the date of revaluation is eliminated against the gross carrying amount of the asset and the net amount is restated to the revalued amount of the asset. All other items of property. plant and equipment are stated at historical cost less depreciation and impairment losses. Historical cost includes expenditure that is directly attributable to the acquisition of the items. Cost may also include transfers from equity of any gains or losses on qualifying cash flow hedges of foreign currency purchases of property, plant and equipment.

Subsequent costs are included in the asset's carrying amount or recognised as a separate asset, as appropriate, only when it is probable that future economic benefits associated with the item will flow to the Group and the cost of the item can be measured reliably. All other repairs and maintenance are expensed in the income statement during the financial period in which they are incurred.

Increases in the carrying amount arising on revaluation of bank premises and properties are credited to other reserves in shareholders' equity. Decreases that offset previous increases of the same asset are charged against fair value reserves directly in equity; all other decreases are expensed in the income statement. Each year the difference between depreciation based on the revalued carrying amount of the asset expensed in the income statement and depreciation based on the asset's original cost is transferred from the revaluation reserve to retained earnings.

Depreciation of property, plant and equipment is calculated using the straight-line method to allocate cost or revalued amounts to their residual values over their estimated useful lives, as follows:

Bank premises and properties -Over the remaining lease period of

the land on which it is situated or 50 years, whichever is shorter

Over the lease term of the leased Leasehold improvements

premises or 10 years, whichever is

shorter

Furniture and equipment 4 to 10 years

## Notes to the Accounts

#### 2 主要會計政策概述(續)

#### 2.17 物業及設備(續)

於每年結算日將需檢討資產之剩餘價值及使用年期,並在合適之情況下作調整。

倘資產之賬面值大於其估計可收回金額,則該 資產之賬面值立即減值至其可收回金額,而減 值金額直接計入損益表。

物業及設備於出售之後或預期其使用或出售將不會產生未來經濟利益時即取消確認。於資產取消確認年度之損益表內確認之出售或報廢之任何盈虧,乃銷售所得款項淨額與相關資產賬面值之差額。於出售重估資產時,就上次估值已變現之儲備相關部分轉撥至保留盈利,列為儲備變動。

#### 2.18 商譽

商譽指一項收購之成本超逾本集團分佔所收購附屬公司/聯營公司於收購日期之可識別資產及負債及所承擔之或然負債之公平值之部分。收購附屬公司之商譽列入無形資產。商譽的賬面值每年檢討減值,或如發生事件或情況改變顯示賬面值可能已減值,則更經常地進行減值檢討。商譽按成本減累計減值損失列賬。就商譽確認之減值損失於其後之期間不予撥回。出售實體之盈虧包括與所出售實體有關之商譽之賬面值。

商譽就減值測試目的被分配至各現金產生單位。每一該等現金產生單位由每一主要呈報分類代表。

#### 2.19 無形資產

無形資產之使用年期經評估分為有限期及無限 期兩類。具有有限期年期之無形資產於使用經 濟年期內攤銷,並於有跡象顯示無形資產可能 減值時進行減值評估。

具有有限期使用年期之無形資產之攤銷期及攤 銷方法至少於每一結算日進行評估。

取消確認無形資產之盈虧乃按出售所得款項淨 額與資產賬面值之差額計算,並於取消確認該 項資產時於損益表內確認。

# 2 SUMMARY OF SIGNIFICANT ACCOUNTING POLICIES (continued)

#### 2.17 Property, plant and equipment (continued)

The assets' residual values and useful lives are reviewed, and adjusted if appropriate, at each balance sheet date.

An asset's carrying amount is written down immediately to its recoverable amount if the asset's carrying amount is greater than its estimated recoverable amount, with the amount charged directly to income statement.

An item of property, plant and equipment is derecognised upon disposal or when no future economic benefits are expected from its use or disposal. Any gain or loss on disposal or retirement recognised in the income statement in the year the asset is derecognised is the difference between the net sales proceeds and the carrying amount of the relevant asset. On disposal of a revalued asset, the relevant portion of the reserve realised in respect of previous valuations is transferred to retained earnings as a movement in reserves.

#### 2.18 Goodwill

Goodwill represents the excess of the cost of an acquisition over the fair value of the Group's share of the net identifiable assets and liabilities and contingent liabilities assumed of the acquired subsidiary/associate at the date of acquisition. Goodwill on acquisitions of subsidiaries is included in intangible assets. The carrying amount of goodwill is reviewed for impairment annually or more frequently if events or changes in circumstances indicate that the carrying value may be impaired. Goodwill is carried at cost less accumulated impairment losses. An impairment loss recognised for goodwill is not reversed in a subsequent period. Gains and losses on the disposal of an entity include the carrying amount of goodwill relating to the entity sold.

Goodwill is allocated to cash-generating units for the purpose of impairment testing. Each of those cash-generating units is represented by each primary reporting segment.

#### 2.19 Intangible assets

The useful lives of intangible assets are assessed to be either finite or indefinite. Intangible assets with finite lives are amortised over the useful economic life and assessed for impairment whenever there is an indication that the intangible asset may be impaired.

The amortisation period and the amortisation method for an intangible asset with a finite useful life are reviewed at least at each balance sheet date.

Gains or losses from derecognition of an intangible asset are measured as the difference between the net disposal proceeds and the carrying amount of the asset and are recognised in the income statement when the assets are derecognised.

## Notes to the Accounts

#### 主要會計政策概述(續) 2

#### 2.19 無形資產(續)

#### 電腦軟件

所購入之電腦軟件許可按收購所產生之成 本及將軟件達致使用狀況為基準予以資本 化。此等成本於估計可使用年期內(四年) 攤銷。

與開發或維護電腦軟件程式有關之成本, 於產生時確認為開支。直接與製造可辨認 及由本集團控制之獨有軟件產品有關,並 且很可能於一年後產生超出其成本之經濟 利益之成本,乃確認為無形資產。直接成 本包括軟件開發人員之成本及於有關雜項 開支之應佔部分。

確認為無形資產之電腦軟件開發成本,乃 於其估計可使用年期內(不超過四年)攤 銷。

#### 交易權

交易權指符合資格在香港聯合交易所有限 公司或透過其進行交易之權利,具有無限 期使用年期,並每年進行減值測試。該類 無形資產不予攤銷。使用年期每年進行評 估,以確定無限期年期之判定是否繼續有 理據支持,如否,則由無限期轉變為有限 期之使用年期評估按預先基準計算。

#### 2.20 資產減值

具有無限期使用年期之資產毋需攤銷,但須每 年進行減值測試,及倘出現顯示賬面值可能不 能收回之事件或環境變動時須就減值進行審 閱。須作出攤銷之資產於出現其賬面值可能不 能收回之事件或環境變動時進行評估。減值損 失按資產之賬面金額超出其回收金額之部分確 認。可收回金額為資產之公平值減出售成本, 以及使用價值兩者中之較高者。就評估減值而 言,資產乃於現金流可分開辨識(現金產生單 位)之最基本層分類。於評估使用價值時,估計 未來現金流按可反映目前市場對貨幣時間值及 資產特定風險之評估之税前折現率折現至其現 值。減值損失於其產生期間自損益表內扣除, 惟資產以重估金額列賬時,其減值損失按該重 估資產之有關會計原則入賬。只有在用以釐定 資產之可收回金額之估計發生改變時,該資產 除商譽外先前已確認之減值損失方予以撥回, 惟數額不得高於假設於過往年度並無就資產確 認減值損失之情況下原應已釐定之賬面值(減任 何減值/攤銷)。被撥回之減值損失於撥回期間 計入損益表。

#### SUMMARY OF SIGNIFICANT ACCOUNTING POLICIES 2 (continued)

#### 2.19 Intangible assets (continued)

#### Computer software

Acquired computer software licences are capitalised on the basis of the costs incurred to acquire and bring to use the specific software. These costs are amortised over their estimated useful lives (four years).

Costs associated with developing or maintaining computer software programmes are recognised as an expense as incurred. Costs that are directly associated with the production of identifiable and unique software products controlled by the Group, and that will probably generate economic benefits exceeding costs beyond one year, are recognised as intangible assets. Direct costs include the software development employee costs and an appropriate portion of relevant overheads

Computer software development costs recognised as intangible assets are amortised over their estimated useful lives (not exceeding four years).

#### Trading rights

Trading rights represent eligibility rights to trade on or through The Stock Exchange of Hong Kong Limited, with indefinite useful lives and are tested for impairment annually. Such intangible assets are not amortised. The useful life is reviewed annually to determine whether indefinite life assessment continues to be supportable, if not, the change in the useful life assessment from indefinite to infinite is accounted for on a prospective basis.

#### 2.20 Impairment of assets

Assets that have an indefinite useful life are not subject to amortisation, but are tested annually for impairment are reviewed for impairment whenever events or changes in circumstances indicate that the carrying amount may not be recoverable. Assets that are subject to amortisation are reviewed for impairment whenever events or changes in circumstances indicate that the carrying amount may not be recoverable. An impairment loss is recognised for the amount by which the asset's carrying amount exceeds its recoverable amount. The recoverable amount is the higher of an asset's fair value less costs to sell and value in use. For the purposes of assessing impairment, assets are grouped at the lowest levels for which there are separately identifiable cash flows (cash-generating units). In assessing value in use, the estimated future cash flows are discounted to their present value using a pre-tax discount rate that reflects current market assessments of the time value of money and the risks specific to the asset. An impairment loss is charged to the income statement in the period in which it arises, unless the asset is carried at a revalued amount, in which case the impairment loss is accounted for in accordance with the relevant accounting policy for that revalued asset. A previously recognised impairment loss of an asset other than goodwill is reversed only if there has been a change in the estimates used to determine the recoverable amount of that asset, however not to an amount higher than the carrying amount that would have been determined (net of any depreciation/ amortisation), had no impairment loss been recognised for the asset in prior years. A reversal of such impairment loss is credited to the income statement in the period in which it arises.

#### 主要會計政策概述(續) 2

#### 2.21 所得税

所得税包括當期及遞延税項。所得税於損益表 內確認,或倘其與在相同或其他期間直接於權 益內確認之項目有關,則於權益內確認。當前 及過往期間之當期税項資產及負債,按預期將 由税務部門收回或付予税務部門之數額計量。

遞延税項乃就綜合賬目中資產及負債之税基與 賬目 上彼等賬面值之間產生之暫時差額,以負 債法全數作出撥備。然而,倘遞延税項乃來自 初步確認交易(並非業務合併)之資產或負債, 且交易時並不影響會計處理及應課稅溢利或虧 損,則另作別論。遞延税項採用於結算日已經 或基本已經實施及預計於相關遞延稅項資產變 現或遞延税項負債清償時將適用之税率(及税務 法律)釐定。

搋延税項資產乃於未來將有可能產生應課税溢 利以動用暫時差額以作抵銷時方予確認。

遞延税項須就投資於附屬公司及聯營公司而產 生之暫時差異作出撥備,除非暫時差異之撥回 由本集團控制及該暫時差異很可能不會在可見 未來撥回。

與備供銷售之投資及現金流量對沖之公平值重 新計量相關之遞延税項,亦直接在權益中扣除 或計入權益,其後連同遞延損益在損益表中確 認。

遞延税項之賬面值於每一結算日進行評估,並 在不再可能產生足夠應課税溢利以動用全部或 部分遞延税項資產作抵銷時予以削減。相反, 先前未確認之遞延税項資產於每一結算日重新 進行評估, 並於將有可能產生足夠應課稅溢利 以動用全部或部分遞延税項資產作抵銷時方予 確認。

遞延税項資產及負債乃根據於結算日已實施或 基本已實施之税率(及税法),按預期將適用於 資產變現或負債清償期間之税率計量。

遞延税項資產及負債於擁有合法權利以即期税 項資產抵銷即期税項負債及遞延税項與同一應 課稅實體及同一稅務部門有關時予以互相抵 銷。

#### SUMMARY OF SIGNIFICANT ACCOUNTING POLICIES (continued)

#### 2.21 Income tax

Income tax comprises current and deferred tax. Income tax is recognised in the income statement, or in equity if it relates to items that are recognised in the same or a different period directly in equity. Current tax assets and liabilities for the current and prior periods are measured at the amount expected to be recovered from or paid to the tax authorities.

Deferred income tax is provided in full, using the liability method, on temporary differences arising between the tax bases of assets and liabilities and their carrying amounts in the consolidated account. However, if the deferred income tax arises from initial recognition of an asset or liability in a transaction other than a business combination that at the time of the transaction affects neither accounting nor taxable profit nor loss, it is not accounted for. Deferred income tax is determined using tax rates (and tax laws) that have been enacted or substantially enacted by the balance sheet date and are expected to apply when the related deferred income tax asset is realised or the deferred income tax liability is settled.

Deferred income tax assets are recognised to the extent that it is probable that future taxable profit will be available against which the temporary differences can be utilised.

Deferred income tax is provided on temporary differences arising on investments in subsidiaries and associates, except where the timing of the reversal of the temporary difference is controlled by the Group and it is probable that the temporary difference will not reverse in the foreseeable future.

Deferred tax related to fair value re-measurement of availablefor-sale investments and cash flow hedges, which are charged or credited directly to equity, is also credited or charged directly to equity and is subsequently recognised in the income statement together with the deferred gain or loss.

The carrying amount of deferred tax assets is reviewed at each balance sheet date and reduced to the extent that it is no longer probable that sufficient taxable profit will be available to allow all or part of the deferred tax asset to be utilised. Conversely, previously unrecognised deferred tax assets are reassessed at each balance sheet date and are recognised to the extent that it is probable that sufficient taxable profit will be available to allow all or part of the deferred tax asset to be utilised.

Deferred tax assets and liabilities are measured at the tax rates that are expected to apply to the period when the asset is realised or the liability is settled, based on tax rates (and tax laws) that have been enacted or substantively enacted at the balance sheet date.

Deferred tax assets and deferred tax liabilities are offset, if a legally enforceable right exists to set off current tax assets against current tax liabilities and the deferred taxes relate to the same taxable entity and the same tax authority.

## Notes to the Accounts

#### 主要會計政策概述(續) 2

#### 2.22 僱員福利

#### 僱員假期 (a)

僱員應享有之年假及長期服務假期會於確 立時確認。根據僱員截至結算日已提供的 服務而估算的未享用年假及長期服務假期 已作撥備。

#### 退休金責任

本集團根據職業退休計劃條例及強制性公 積金計劃條例為合資格及選擇參與之集團 員工提供定額供款退休金計劃。職業退休 計劃之供款乃根據合資格員工有關收入 (定義見強制性公積金計劃條例)計算。該 等供款會於產生時列作支出。本集團前任 員工在可全數取得僱主供款前離開而被沒 收之供款。 上述計劃之資產乃由獨立管理 之基金持有,與本集團之資產分開管理。

## 2.23 撥備

倘本集團因(1)過往事件而產生現時法律或推定 責任;(2)可能須就解除責任而導致經濟資源流 出之可能性高於不會導致經濟流出之可能性; 及(3)可就責任之款額作出可靠估計時,則需確 認重組成本及法律索償之撥備。重組撥備包括 租約終止罰則及僱員終止付款。未來經營虧損 不會確認撥備。

倘有多項相似之責任時,解除該等責任所需導 致流出之可能性按責任之類別從整體予以釐 定。即使在同一類別責任內任何一項目導致流 出之可能性可能會很小,亦需就此確認撥備。

#### SUMMARY OF SIGNIFICANT ACCOUNTING POLICIES 2 (continued)

#### 2.22 Employee benefits

#### Employee leave entitlements

Employee entitlements to annual leave and long service leave are recognised when they accrue to employees. An accrual is made for the estimated liability for annual leave and long service leave as a result of services rendered by employees up to the balance sheet date.

#### Pension obligations

The Group operates a defined contribution retirement scheme under the Occupational Retirement Schemes Ordinance (the "ORSO Scheme") and another defined contribution retirement scheme under the Mandatory Provident Fund Schemes Ordinance (the "MPF Scheme") for those employees of the Group who are eligible and have elected to participate in the schemes. The Group's contributions to the ORSO Scheme are made based on a percentage of the eligible employees' basic salaries and those made to the MPF Scheme are made based on a percentage of the eligible employees' relevant income as defined in the MPF Scheme. These contributions are expensed as incurred and are reduced by contributions forfeited by those employees of the Group who leave the schemes prior to the contributions vesting fully. The assets of the schemes are held separately from those of the Group in independently administered funds.

#### 2.23 Provisions

Provisions for restructuring costs and legal claims are recognised when (1) the Group has a present legal or constructive obligation as a result of past events; (2) it is more likely than not that an outflow of resources will be required to settle the obligation; and (3) the amount has been reliably estimated. Restructuring provisions comprise lease termination penalties and employee termination payments. Provisions are not recognised for future operating losses.

Where there are a number of similar obligations, the likelihood that an outflow will be required in settlement is determined by considering the class of obligations as a whole. A provision is recognised even if the likelihood of an outflow with respect to any one item included in the same class of obligations may be small.

## Notes to the Accounts

#### 主要會計政策概述(續) 2

#### 2.24 經營租賃

擁有權的絕大部分風險及回報皆由出租公司承 擔的租約歸類為經營租賃。租約款項在扣除自 出租公司收取之任何獎勵金後,於租約期內以 直線法在損益表中支銷。本集團於租賃土地及 土地使用權之權益亦計作經營租賃。

根據經營租賃,倘本集團為出租人時,訂約出 租之資產在資產負債表列為物業及設備。該等 資產按相類之自有物業及設備之基準,於其預 計使用年期內折舊。

根據經營租賃預付之土地租賃款最初按成本列 賬,其後以直線基準於租期內確認。

#### 2.25 現金及等同現金項目

就綜合現金流量表而言,現金及等同現金項目 包括於購入時起計三個月內到期的結餘,包括 現金、銀行同業及其他金融機構之結存、庫 券、其他合資格票據及存款證。

## 2.26 關連人士

於下列情況下,有關人士被認為與本集團發生 關連:

- 該人士直接或間接透過一間或多間中介機 構(j)控制本集團、被本集團控制或與本集 團受到共同控制;(ii)於本集團擁有使其 可對本集團形成重大影響之權益;或(iii) 共同控制本集團;
- (b) 該人士為聯營公司;
- (c) 該人士為共同控制實體;
- (d) 該人士為本集團或其母公司之主要管理人 員;
- (e) 該人士為(a)或(d)內所指任何個人之親 屬;或
- 該人士為直接或間接受(d)或(e)內所指任 何個人控制、共同控制或受到該名個人重 大影響或其重大投票權屬於該名個人之實 體。

#### SUMMARY OF SIGNIFICANT ACCOUNTING POLICIES (continued)

#### 2.24 Operating leases

Leases in which a significant portion of the risks and rewards of ownership are retained by the lessor are classified as operating leases. Payments made under operating leases (net of any incentives received from the lessor) are expensed in the income statement on a straight-line basis over the period of the lease. The Group's interests in leasehold land and land use rights are also accounted as operating leases.

Where the Group is a lessor under operating leases, assets leased out are included in property, plant and equipment in the balance sheet. They are depreciated over their expected useful lives on a basis consistent with similar owned property, plant and equipment.

Prepaid land lease payments under operating leases are initially stated at cost and subsequently recognised on the straight-line basis over the lease terms.

#### 2.25 Cash and cash equivalents

For the purposes of the consolidated cash flow statement, cash and cash equivalents comprise balances with an original maturity of three months or less, including: cash, balances with banks and other financial institutions, treasury bills, other eligible bills and certificates of deposit.

#### 2.26 Related parties

A party is considered to be related to the Group if:

- (a) the party, directly or indirectly through one or more intermediaries, (i) controls, is controlled by, or is under common control with, the Group; (ii) has an interest in the Group that gives it significant influence over the Group; or (iii) has joint control over the Group;
- (b) the party is an associate;
- the party is a jointly-controlled entity;
- (d) the party is a member of the key management personnel of the Group or its parent;
- (e) the party is a close member of the family of any individual referred to in (a) or (d); or
- (f) the party is an entity that is controlled, jointly controlled or significantly influenced by or for which significant voting power in such entity resides with, directly or indirectly, any individual referred to in (d) or (e).

## Notes to the Accounts

#### 主要會計政策概述(續) 2

#### 2.27 股息

董事擬派之末期股息歸類為資產負債表權益部 分中保留溢利之單獨分配,直至獲股東於股東 大會上批准為止。該等股息於獲股東批准並獲 盲派時確認為負債。

因本行公司章程及細則授權董事宣派中期股 息,中期股息同一時間建議及宣派。因此,中 期股息在建議及宣派時即時確認為負債。

#### 3 財務風險管理

#### 3.1 採用金融工具策略

根據其性質,本集團之業務主要與使用金融工 具(包括衍生工具)有關。本集團按定息或浮息 及不同年期接受客戶存款,以及透過將資金投 資於高質素之資產優化息差收入。本集團尋求 诱過整合短期資金及按較高利率借出年期較長 之款項增加此等息差收入,同時在過程中維持 足夠流動資金應付可能須付之所有索償。

集團亦透過向多家不同信貸級別之商業及零售 借款人貸款,以獲取減除撥備後較高之息差, 藉此提高息差收入。此等活動風險不只牽涉資 產負債表內之貸款及墊款。本集團亦訂立擔保 及其他承擔,例如信用證及其他債券。

本集團亦通過持有場外工具之倉盤買賣金融工 具,藉貨幣、利率及證券價格之短期波動以賺 取利潤。董事會就所買賣之產品制定交易限 額。

#### 公平值對沖 (a)

本集團亦透過利率及交叉貨幣利率掉期, 對沖其定息資產之部分現有港元及外幣利 率風險。此等掉期於二零零六年十二月 三十一日之公平淨值為29,000,000港元 (二零零五年:23,000,000港元)。

#### 現金流對沖

年內並無進行該等交易(二零零五年: 無)。

#### SUMMARY OF SIGNIFICANT ACCOUNTING POLICIES (continued)

#### 2.27 Dividends

Final dividends proposed by the directors are classified as a separate allocation of retained profits within the equity section of the balance sheet, until they have been approved by the shareholders in a general meeting. When these dividends have been approved by the shareholders and declared, they are recognised as a liability.

Interim dividends are simultaneously proposed and declared, because the Bank's memorandum and articles of association grant the directors the authority to declare interim dividends. Consequently, interim dividends are recognised immediately as a liability when they are proposed and declared.

#### FINANCIAL RISK MANAGEMENT

#### 3.1 Strategy in using financial instruments

By their nature, the Group's activities are principally related to the use of financial instruments including derivatives. The Group accepts deposits from customers at both fixed and floating rates, and for various periods, and seeks to optimise the interest margins by investing these funds in high-quality assets. The Group seeks to increase these margins generally by consolidating short-term funds and lending for longer periods at higher rates, while maintaining sufficient liquidity in the process to meet all claims that might fall due

The Group also seeks to raise its interest margins, net of allowances, through lending to commercial and retail borrowers with a range of credit standing. Such exposures involve not just on-balance sheet loans and advances but also guarantees and other commitments such as letters of credit and performance, and other bonds.

The Group also trades in financial instruments by taking positions in over-the-counter instruments to take advantage of short-term market movements in currencies, interest rates and securities prices. The Board places trading limits on the level of exposure for trading products.

#### Fair value hedges

The Group hedges part of the existing Hong Kong dollar and foreign currency interest rate risk in its fixed rate assets by means of interest rate and cross-currency interest rate swaps. The net fair value of these swaps at 31 December 2006 was HK\$29,000,000 (2005: HK\$23,000,000).

#### Cash flow hedges

There were no such transactions during the year (2005: Nil).

# Notes to the Accounts

#### 3 財務風險管理(續)

#### 3.2 信貸風險

本集團承擔信貸風險,該等風險指交易對手方 於到期時未能償還全部欠款。本集團就於結算 日已產生之虧損提撥減值準備。經濟或特定行 業類別之健全程度,可導致有別於結算日已計 提撥備之虧損。因此,管理層審慎管理其信貸 風險。

本集團透過就某一貸款人或一組貸款人,以及 就特定地區及行業類別設定接納之限額。本集 團定期及持續監察風險,每年甚至更頻密進行 檢討。董事會成員每季度審閱按產品、行業及 國家設定之信貸風險限額。

本集團透過定期分析貸款人及潛在貸款人履行 償還利息及資本之責任之能力,以及透過於需 要時修改此等限額,藉以管理信貸風險。此外 亦部分透過獲取抵押品和公司及個人擔保管理 信貸風險,雖然大部分公司及個人借貸現時並 無提供該等抵押品。

#### (a) 衍生工具

本集團對未平倉衍生合約金額嚴格控制。 於任何時間,承受信貸風險之金額以有利 於本集團之工具(即公平值為正數之該 資產)現行公平價值十分有限,就衍生工 具而言只佔合約之一個少部分,或用以 達未償還工具之數量之名義金額。由衍生 工具交易所生的信貸風險是綜合於該交易 對手的整體信貸風險內一併管理。此等工 具之信貸風險並不是經常獲得抵押品或其 他抵押,惟本集團要求對手方提供保證按 金之情況除外。

#### (b) 總淨額結算安排

本集團與進行大量交易的交易對方訂立總 淨額結算安排,藉此進一步減少信貸風 險。總淨額結算安排不一定會導致資產負 債表上資產及債務的對消,原因是交易通 常按總額結算。然而,有關之信貸風險會 借著總淨額結算安排而降低,於拖欠發生 時交易對方所有借貸將被停止及按淨額結 質。

#### 3 FINANCIAL RISK MANAGEMENT (continued)

#### 3.2 Credit risk

The Group takes on the exposure to credit risk, which is the risk that a counterparty will become unable to repay amounts in full when due. Impairment allowances are made for losses that have been incurred at the balance sheet date. Significant changes in the economy or in the health of a particular industry segment could result in losses that are different from those provided for at the balance sheet date. Management therefore carefully manages its exposure to credit risk.

The Group structures the levels of credit risk it undertakes by placing limits on the amount of risk accepted in relation to one borrower, or groups of borrowers, and to geographical and industry segments. Such risks are monitored on a revolving basis and subject to an annual or more frequent review. Limits on the level of credit risk by product, industry sector and by country are reviewed quarterly by members of the Board of Directors.

Exposure to credit risk is managed through regular analysis of the ability of borrowers and potential borrowers to meet interest and capital repayment obligations and by changing these lending limits where appropriate. Exposure to credit risk is also managed in part by obtaining collateral and corporate and personal guarantees, although for a significant portion of corporate and personal lending, no such collateral can be obtained.

#### (a) Derivatives

The Group maintains strict control limits on open derivative positions. At any one time, the amount subject to credit risk is limited to the current fair value of instruments that are favourable to the Group (i.e., assets where their fair values are positive), which is only a small fraction of the contract in relation to derivatives, or notional values used to express the volume of instruments outstanding. This credit risk exposure is managed as part of the overall credit risk associated with counterparties. Collateral or other security is not usually obtained for credit risk exposures on these instruments, except where the Group requires margin deposits from counterparties.

#### (b) Master netting arrangements

The Group further restricts its exposure to credit losses by entering into master netting arrangements with counterparties with which it undertakes a significant volume of transactions. Master netting arrangements do not generally result in an offset of balance sheet assets and liabilities, as transactions are usually settled on a gross basis. However, the credit risk is reduced by a master netting arrangement to the extent that if an event of default occurs, all amounts with the counterparty are terminated and settled on a net basis.

## Notes to the Accounts

#### 財務風險管理(續) 3

#### 3.2 信貸風險(續)

#### (c) 信貸承諾

該等工具之主要目的是確保資金足夠供應 給客戶在有需要應付其債務時提取。擔保 及備用信用證乃本集團所作出不能撤回的 保證,確認本集團將會在客戶未能向第三 方履行責任時作出償付。該等工具帶有與 貸款相同之信貸風險。跟單及商業信用證 為本集團書面承諾代表客戶授權第三方按 訂明之條款及條件向本集團提取某一訂明 金額之款項,這些付款承諾乃以相關之付 運貨物作為抵押,因此較直接借貸之風險 為低。

發出信貸之承諾代表以貸款、擔保書及信 用證等形式確認已批核信貸之未動用部 分。有關所發出信貸承擔之信貸風險, 其潛在損失風險應相當於未動用承諾之總 額。然而,即使在最壞的情況下,實際需 償付之金額,因為客戶大多還是未能滿足 一些特定信貸要求,而往往低於未動用承 諾的總金額。本集團會控制信貸承諾之時 間長短,因較長年期之承諾一般較短期承 諾存在較大程度的信貸風險。

## 3.3 綜合資產、負債、資產負債表外項目之地 區集中情況

本集團九成以上之經營收入、除稅前溢利、資 產總值、負債總額、或然負債及承諾來自香港 或以計入香港之帳目內。

#### 3.4 市場風險

本集團承擔市場風險。市場風險來自利率及貨 幣產品之未平倉倉盤。本集團根據多項市場狀 况之假設,採用公認之方法評估其持有倉盤之 市場風險和潛在損失。董事會設定就風險價值 可接受之水平,並每日進行監察。

產品倉盤限額限定本集團可承擔之貨幣、債務 及其他金融工具之最高風險。DV01(「一個基點 收益率變動導致之價值變動」)計算債券組合價 值對市場收益率變動之敏感度。此等限額由獨 立部分負責每日進行監察。

#### FINANCIAL RISK MANAGEMENT (continued)

#### 3.2 Credit risk (continued)

#### Credit-related commitments

The primary purpose of these instruments is to ensure that funds are available to a customer to settle his obligations as required. Guarantees and standby letters of credit - which represent irrevocable assurances that the Group will make payments in the event that a customer cannot meet its obligations to third parties - carry the same credit risk as loans. Documentary and commercial letters of credit - which are written undertakings by the Group on behalf of a customer authorising a third party to draw drafts on the Group up to a stipulated amount under specific terms and conditions - are collateralised by the underlying shipments of goods to which they relate and therefore carry less risk than a direct lending.

Commitments to extend credit represent unused portions of authorisations to extend credit in the form of loans, guarantees or letters of credit. With respect to credit risk on commitments to extend credit, the potential exposure of loss should be equal to the total amounts of unused commitments. However, even in the worst scenario, the loss is likely to be less than the total unused commitments, as most commitments to extend credit are contingent upon customers maintaining specific credit standards. The Group monitors the term to maturity of credit commitments because longer-term commitments generally have a greater degree of credit risk than shorter-term commitments.

#### 3.3 Geographical concentrations of consolidated assets, consolidated liabilities and off-balance sheet items

Over 90% of the Group's operating income, profit before tax, total assets, total liabilities, contingent liabilities and commitments arise from or are booked in Hong Kong.

#### 3.4 Market risk

The Group takes on the exposure to market risks. Market risks arise from open positions in interest rates and currency products. The Group applies generally accepted methodologies to estimate the market risk of positions held and the potential losses, based upon a number of assumptions for various changes in market conditions. The Board sets limits on the value of risk that may be accepted, which is monitored on a daily basis.

Product position limit specifies the maximum exposures of currencies, debts and other financial instruments which the group can take on. DV01 ("Dollar value change from one basis point change in yield") measures the sensitivity of the bond portfolio value to changes in market yield. These limits are monitored daily by an independent department.

## 3 財務風險管理(續)

#### 3.5 貨幣風險

**本佳圃** 

本集團因現行外幣市場匯率波動對其財務狀況 及現金流之影響而承擔風險。董事會設定未平 倉淨倉盤限額,並每日進行監察。下表概列本 集團於十二月三十一日之外匯匯率風險。表內 所載為本集團按賬面值列值之資產與負債,並 按貨幣種類分類。與資產負債表外項目之間之 差別為外幣衍生金融工具(主要用以減低本集團 之貨幣波動風險)之名義金額與其公平值之間之 差別。

The Croup

#### 3 FINANCIAL RISK MANAGEMENT (continued)

#### 3.5 Currency risk

**#** =

The Group takes on the exposure to effects of fluctuations in the prevailing foreign currency exchange rates on its financial position and cash flows. The net open position limits set by the Board are monitored daily. The table below summarises the Group's exposure to foreign currency exchange rate risk at 31 December. Included in the table are the Group's assets and liabilities at carrying amounts, categorised by currency. The off-balance sheet gap represents the difference between the notional amounts of foreign currency derivative financial instruments, which are principally used to reduce the Group's exposure to currency movements, and their fair values.

**₩** 

4肉 ≟↓

¥=

本集團 於二零零六年 十二月三十一日	The Group  At 31 December 2006	港元 HK\$ 千港元 HK\$'000	美元 US\$ 千港元 HK\$'000	其他 Other 千港元 HK\$'000	總計 Total 千港元 HK\$'000
資產 現金及短期資金 在銀行及其他金融 機構之存款及	Assets Cash and short-term funds Placements with banks and advances to banks and other	4,016,115	41,345,978	2,119,664	47,481,757
貸款 商業票據 持作買賣用途之證券	financial institutions Trade bills Trading securities Derivative financial instruments	290,000 18,050 42,700	4,725,135 1,040,221 13,768	208,798 - 81,175	5,015,135 1,267,069 56,468
衍生金融工具 以公平價值經損益表 入賬金融資產 客戶貸款	Financial assets at fair value through profit or loss Loans and advances to	336,192 199,593	295,835 1,298,699	81,175 206,057	713,202 1,704,349
備供銷售證券 持至到期證券 於聯營公司之投資	customers Available-for-sale securities Held-to-maturity securities Investment in an associate	56,740,015 2,542,552 629,139 34,485	14,791,995 6,986,456 1,298,588	2,848,677 1,523,310 218,600	74,380,687 11,052,318 2,146,327 34,485
無形資產 物業及設備 租賃土地	Intangible assets Property, plant and equipment Leasehold land and land use	1,050,773 152,582	96,814	_ 21	1,050,773 249,417
權益 其他資產 ————————————————————————————————————	rights Other assets	61,427 558,254	546,786	73,305	61,427 1,178,345
資產總額	Total assets	66,671,877	72,440,275	7,279,607	146,391,759
負債 銀行同業及其他金融 機構之存款及結餘 衍生金融工具 客戶存款 已發行行款 已發行債券 次級債券 其他負債。包括 即期及遞延税項 負債	Liabilities  Deposits from banks and other financial institutions Derivative financial instruments Deposits from customers Certificates of deposit issued Debt securities in issue Subordinated debt Other liabilities, including current and deferred income tax liabilities	6,165,452 340,494 54,016,732 5,058,658 - 1,500,000	7,238,893 351,502 41,695,960 5,263,377 2,997,804 6,027,950 783,243	151,155 81,120 2,310,043 - - - - 111,847	13,555,500 773,116 98,022,735 10,322,035 2,997,804 7,527,950 2,107,316
負債總額	Total liabilities	68,293,562	64,358,729	2,654,165	135,306,456
資產負債表內持倉淨額	Net on-balance sheet position	(1,621,685)	8,081,546	4,625,442	11,085,303
資產負債表外名義 持倉淨額	Off-balance sheet net notional position	(1,572,767)	1,273,225	299,542	-
信貸承擔	Credit commitments	45,213,801	7,180,743	1,305,585	53,700,129

#### 財務風險管理(續) 3

## FINANCIAL RISK MANAGEMENT (continued)

3.5	貨幣風險	(續)

## 3.5 Currency risk (continued)

本集團 於二零零五年 十二月三十一日	The Group  At 31 December 2005	港元 HK\$ 千港元 HK\$'000	美元 US\$ 千港元 HK\$'000	其他 Other 千港元 HK\$'000	總計 Total 千港元 HK\$'000
資產 現金及短期資金 在銀行及其他金融 機構之存款及	Assets Cash and short-term funds Placements with banks and advances to banks and other	3,277,172	19,097,174	2,942,892	25,317,238
貸款 商業票據 持作買賣用途之證券 衍生金融工具	financial institutions Trade bills Trading securities Derivative financial instruments	8,537 45,203 247	2,051,166 1,816,527 –	409,942 130,650 -	2,469,645 1,992,380 247
(附註2.4) 以公平價值經損益表	(Note 2.4) Financial assets at fair value	256,466	349,287	4,084	609,837
入賬金融資產 客戶貸款	through profit or loss Loans and advances to	196,657	1,304,484	188,869	1,690,010
備供銷售證券 持至到期證券 於聯營公司之投資	customers Available-for-sale securities Held-to-maturity securities Investment in an associate	53,829,601 2,161,984 1,363,985 28,484	12,274,897 6,981,508 1,397,653	2,048,165 994,319 319,861	68,152,663 10,137,811 3,081,499 28,484
無形資產 物業及設備 租賃土地	Intangible assets Property, plant and equipment Leasehold land and land use	1,080,854 124,548	86,763	31	1,080,854 211,342
權益 其他資產(附註2.4)	rights Other assets (Note 2.4)	91,704 399,827	382,474	135,662	91,704 917,963
資產總額	Total assets	62,865,269	45,741,933	7,174,475	115,781,677
<b>負債</b> 銀行同業及其他金融 機構之存款及結餘	<b>Liabilities</b> Deposits from banks and other financial institutions	7 100 707			
	Destruction Conservated to the conservate	7,126,767	17,959,462	9,155	25,095,384
衍生金融工具 (附註2.4) 客戶存款 已發行存款證	Derivative financial instruments (Note 2.4) Deposits from customers Certificates of deposit issued	284,178 31,683,163	434,050 24,181,331	9,155 4,691 5,125,654	722,919 60,990,148
(附註2.4) 客戶存款 已發行存款證 已發行債券 次級債券(附註2.4) 其他負債,包括	(Note 2.4) Deposits from customers Certificates of deposit issued Debt securities in issue Subordinated debt (Note 2.4) Other liabilities, including	284,178	434,050	4,691 5,125,654	722,919
(附註2.4) 客戶存款 已發行存款證 已發行債券 次級債券(附註2.4)	(Note 2.4) Deposits from customers Certificates of deposit issued Debt securities in issue Subordinated debt (Note 2.4)	284,178 31,683,163 4,563,639	434,050 24,181,331 4,787,666 2,978,615	4,691 5,125,654 -	722,919 60,990,148 9,351,305 2,978,615
(附註2.4) 客戶存款 已發行存款證 已發行債券 次級債券(附註2.4) 其他負債,包括 即期及遞延税項	(Note 2.4) Deposits from customers Certificates of deposit issued Debt securities in issue Subordinated debt (Note 2.4) Other liabilities, including current and deferred income	284,178 31,683,163 4,563,639 - 1,500,000	434,050 24,181,331 4,787,666 2,978,615 3,838,775	4,691 5,125,654 - - -	722,919 60,990,148 9,351,305 2,978,615 5,338,775
(附註2.4) 客戶存款 已發行存款證 已發行債券 次級債券(附註2.4) 其他負債,包括 即期及遞延税項 負債(附註2.4)	(Note 2.4) Deposits from customers Certificates of deposit issued Debt securities in issue Subordinated debt (Note 2.4) Other liabilities, including current and deferred income tax liabilities (Note 2.4)	284,178 31,683,163 4,563,639 - 1,500,000 791,508	434,050 24,181,331 4,787,666 2,978,615 3,838,775 574,134	4,691 5,125,654 - - - - 69,035	722,919 60,990,148 9,351,305 2,978,615 5,338,775
(附註2.4) 客戶存款 已發行存款證 已發行債券 次級債券(附註2.4) 其他負債,包括 即期及遞延税項 負債(附註2.4)	(Note 2.4) Deposits from customers Certificates of deposit issued Debt securities in issue Subordinated debt (Note 2.4) Other liabilities, including current and deferred income tax liabilities (Note 2.4)  Total liabilities	284,178 31,683,163 4,563,639 - 1,500,000 791,508 45,949,255	434,050 24,181,331 4,787,666 2,978,615 3,838,775 574,134 54,754,033	4,691 5,125,654 - - - - 69,035 5,208,535	722,919 60,990,148 9,351,305 2,978,615 5,338,775 1,434,677 105,911,823

## 3 財務風險管理(續)

## 3 FINANCIAL RISK MANAGEMENT (continued)

## 3.5 貨幣風險(續)

## 3.5 Currency risk (continued)

本銀行	The Bank	港元 HK\$	美元 US\$	其他 Other	總計 Total
於二零零六年 十二月三十一日	At 31 December 2006	千港元 HK\$'000	千港元 HK\$'000	千港元 HK\$'000	千港元 HK\$'000
資產	Assets				
現金及短期資金 在銀行及其他 金融機構之 存款及貸款	Cash and short-term funds Placements with banks and advances to banks and other financial	4,043,086	40,870,726	1,999,201	46,913,013
	institutions	380,000	5,399,578		5,779,578
商業票據	Trade bills	18,050	1,040,221	208,798	1,267,069
持作買賣用途證券	Trading securities  Derivative financial instruments	42,700	13,768	- 01 17E	56,468
衍生金融工具 以公平價值經損益表	Financial assets at fair value	336,192	295,835	81,175	713,202
入馬金融資產 本  本  本  本  本  本  本  本  本  本  本  本  本	through profit or loss Loans and advances to	199,593	1,298,699	206,057	1,704,349
	customers	56,561,469	13,973,861	2,848,677	73,384,007
備供銷售證券	Available-for-sale securities	2,541,843	6,986,456	1,523,310	11,051,609
持至到期證券	Held-to-maturity securities	629,139	1,298,588	218,600	2,146,327
於聯營公司之投資	Investment in an associate	14,508	-	-	14,508
於附屬公司之投資	Investments in subsidiaries	1,417,707	-	-	1,417,707
無形資產	Intangible assets	711,335	_	_	711,335
物業及設備 租賃土地	Property, plant and equipment Leasehold land and land use	152,581	_	-	152,581
植真工地 權益	rights	61,427	_	_	61,427
其他資產	Other assets	594,868	553,365	116,774	1,265,007
資產總額	Total assets	67,704,498	71,731,097	7,202,592	146,638,187
負債	Liabilities				
銀行同業及其他金融	Deposits from banks and other				
機構之存款及結餘	financial institutions	6,166,156	7,239,994	151,155	13,557,305
衍生金融工具	Derivative financial instruments	340,494	351,502	81,120	773,116
客戶存款 已發行存款證	Deposits from customers Certificates of deposit issued	54,143,659 5,058,658	41,685,073 5,263,377	5,624,434	101,453,166 10,322,035
□ 〒 〒 〒 〒 〒 〒 〒 〒 〒 〒 〒 〒 〒 〒 〒 〒 〒 〒 〒	Subordinated debt	1,500,000	6,027,950	_	7,527,950
其他負債,包括	Other liabilities, including	1,500,000	0,027,930		7,327,930
即期及遞延税項	current and deferred income				
負債	tax liabilities	1,235,149	782,391	53,162	2,070,702
負債總額	Total liabilities	68,444,116	61,350,287	5,909,871	135,704,274
資產負債表內持倉淨額	Net on-balance sheet position	(739,618)	10,380,810	1,292,721	10,933,913
資產負債表外名義 持倉淨額	Off-balance sheet net notional position	(587,717)	592,456	(4,739)	-
信貸承擔	Credit commitments	45,057,502	7,160,520	1,305,585	53,523,607

#### 財務風險管理(續) 3

## FINANCIAL RISK MANAGEMENT (continued)

3.5	貨幣風險(續)	
-----	---------	--

## 3.5 Currency risk (continued)

本銀行 於二零零五年 十二月三十一日	The Bank At 31 December 2005	港元 HK\$ 千港元 HK\$'000	美元 US\$ 千港元 HK\$'000	其他 Other 千港元 HK\$'000	總計 Total 千港元 HK\$'000
資產 現金及短期資金 在銀行及其他 金融機構之	Assets Cash and short-term funds Placements with banks and advances to banks and other	3,167,434	18,835,834	2,885,676	24,888,944
存款及貸款 商業票據 持作買賣用途證券	financial institutions Trade bills Trading securities Derivative financial instruments	8,537 45,203 247	2,051,166 1,816,527 -	409,942 130,650 -	2,469,645 1,992,380 247
衍生金融工具 (附註2.4) 以公平價值經損益表	(Note 2.4) Financial assets at fair value	256,466	349,287	4,084	609,837
入賬金融資產 客戶貸款	through profit or loss Loans and advances to	196,657	1,304,484	188,869	1,690,010
備供銷售證券 持至到期證券	customers Available-for-sale securities Held-to-maturity securities	53,759,714 2,161,229 1,365,254	11,287,410 6,981,508 1,397,653	2,048,165 994,319 319,861	67,095,289 10,137,056 3,082,768
於聯營公司之投資 於附屬公司之投資	Investment in an associate Investments in subsidiaries	14,508 3,318,639	- -	- -	14,508 3,318,639
無形資產 物業及設備 租賃土地	Intangible assets Property, plant and equipment Leasehold land and land use	756,722 124,547	_ _	_	756,722 124,547
權益 其他資產(附註2.4)	rights Other assets (Note 2.4)	91,704 408,627	- 381,712	- 129,625	91,704 919,964
資產總額	Total assets	65,675,488	44,405,581	7,111,191	117,192,260
<b>負債</b> 銀行同業及其他金融	<b>Liabilities</b> Deposits from banks and other				
機構之存款及結餘 衍生金融工具	financial institutions  Derivative financial instruments  (Note 2.4)	7,136,179	17,184,320	9,155	24,329,654
(附註2.4) 客戶存款 已發行存款證 次級債券(附註2.4) 其他負債・包括	Deposits from customers Certificates of deposit issued Subordinated debt (Note 2.4) Other liabilities, including	284,178 31,716,675 4,563,639 1,500,000	434,050 27,156,041 4,787,666 3,838,775	4,691 7,602,745 - -	722,919 66,475,461 9,351,305 5,338,775
即期及遞延税項 負債(附註2.4)	current and deferred income tax liabilities (Note 2.4)	778,608	574,586	70,351	1,423,545
負債總額	Total liabilities	45,979,279	53,975,438	7,686,942	107,641,659
資產負債表內持倉淨額	Net on-balance sheet position	19,696,209	(9,569,857)	(575,751)	9,550,601
資產負債表外名義 持倉淨額	Off-balance sheet net notional position	2,390,000	8,000	(2,398,000)	
信貸承擔	Credit commitments	21,767,553	5,387,746	805,280	27,960,579

## 3 財務風險管理(續)

#### 3.6 利率風險

利率風險乃指金融工具之未來現金流量將隨著市場利率改變而波動的風險及金融工具之價值 將隨著市場利率改變而波動的風險。現行市場 利率水平的波動會造成本集團的公平價值利率 風險及現金流量利率風險。由於利率變動,息 差可能會增加,減少或引致虧損。董事會設定 息率重定之錯配限額。

下表概述本集團所面臨之利率風險,並按賬面 值列示本集團之資產及負債,而資產及負債則 按重定息日或到期日(以較早者為準)分類。

#### 3 FINANCIAL RISK MANAGEMENT (continued)

#### 3.6 Interest rate risks

Interest rate risks are the risk that the future cash flows of a financial instrument will fluctuate because of changes in market interest rates and the risk that the value of a financial instrument will fluctuate because of changes in market interest rates. The Group takes on the exposure to the effects of fluctuations in the prevailing levels of market interest rates on both its cash flow and fair value interest rate risks. Interest margins may increase, decrease or create losses. The Board sets limits on the level of mis-match of its interest rate repricing.

The table below summarises the Group's exposure to interest rate risks. Included in the table are the Group's assets and liabilities at carrying amounts, categorised by the earlier of contractual repricing or maturity dates.

#### 財務風險管理(續) 3

## 3 FINANCIAL RISK MANAGEMENT (continued)

## 3.6 利率風險(續)

本集團 於二零零六年 十二月三十一日	The Group At 31 December 2006	一個月內 Up to 1 month 千港元 HK\$'000	一至三個月 1 to 3 months 千港元 HK\$'000	三至十二個月 3 to 12 months 千港元 HK\$'000	一至五年 1 to 5 years 千港元 HK\$'000	五年以上 Over 5 years 千港元 HK\$'000	不計息 Non-Interest Bearing 千港元 HK\$'000	總計 Total 千港元 HK\$'000
<b>資產</b> 現金及短期資金	Assets Cash and short-term funds	47,267,018	-	-	-	-	214,739	47,481,757
在銀行及其他 金融機構之 存款及貸款	Placements with banks and advances to banks and other financial institutions	_	5,015,135	_	_	_	_	5,015,135
商業票據 持作買賣用途證券 衍生金融工具	Trade bills Trading securities Derivative financial	756,494 -	263,734 13,868	246,841 -	-	-	42,600	1,267,069 56,468
以公平價值經 損益表入賬之	instruments Financial assets at fair value through profit	-	-	-	-	-	713,202	713,202
金融資產 客戶貸款	or loss Loans and advances to customers	54,609,913	16,113,900	206,057	501,415 594,639	996,877 176,825	76,213	1,704,349 74,380,687
備供銷售證券 持至到期證券	Available-for-sale securities Held-to-maturity	1,486,495	2,494,582	1,102,922	3,944,875	969,995	1,053,449	11,052,318
其他資產	securities Other assets	1,190,160 85,645	603,682 -	148,053 -	204,432 -	- -	- 2,488,802	2,146,327 2,574,447
資產總額	Total assets	105,395,725	24,504,901	4,513,070	5,245,361	2,143,697	4,589,005	146,391,759
<b>負債</b> 銀行同業及其他金融機 構之存款及結餘	<b>Liabilities</b> Deposits from banks and other financial institutions	13,056,965	206,241	_	_		292,294	13,555,500
衍生金融工具	Derivative financial instruments	-	-	-	-	_	773,116	773,116
客戶存款	Deposits from customers	79,915,739	11,717,383	3,037,996	12,319	10,111	3,329,187	98,022,735
已發行存款證已發行債券	Certificates of deposit issued  Debt securities in issue	649,585	1,539,640 2,997,804	6,151,374	1,981,436	-	-	10,322,035 2,997,804
之發行損分 次級債券 其他負債	Subordinated debt Other liabilities	1,516,710 36,433	4,222,300	1,788,940 -	-	- - -	2,070,883	7,527,950 2,107,316
負債總額	Total liabilities	95,175,432	20,683,368	10,978,310	1,993,755	10,111	6,465,480	135,306,456
利率敏感度 缺口總額	Total interest sensitivity gap	10,220,293	3,821,533	(6,465,240)	3,251,606	2,133,586	(1,876,475)	11,085,303

## 3 財務風險管理(續)

## 3 FINANCIAL RISK MANAGEMENT (continued)

## 3.6 利率風險(續)

本集團 於二零零五年 十二月三十一日	The Group At 31 December 2005	一個月內 Up to 1 month 千港元 HK\$'000	一至三個月 1 to 3 months 千港元 HK\$'000	三至十二個月 3 to 12 months 千港元 HK\$'000	一至五年 1 to 5 years 千港元 HK\$'000	五年以上 Over 5 years 千港元 HK\$'000	不計息 Non-Interest Bearing 千港元 HK\$'000	總計 Total 千港元 HK\$'000
<b>資產</b> 現金及短期資金	Assets Cash and short-term funds	24,420,836	-	-	-	-	896,402	25,317,238
在銀行及其他 金融機構之 存款及貸款	Placements with banks and advances to banks and other		406 176	1 000 775	104 604			0.450.545
商業票據 持作買賣用途證券 衍生金融工具	financial institutions Trade bills Trading securities Derivative financial	671,081 -	426,176 1,023,082 149	1,938,775 237,750 –	104,694 - 98	- - -	60,467 -	2,469,645 1,992,380 247
(附註2.4) 以公平價值經 損益表入賬之	instruments (Note 2.4) Financial assets at fair value through profit	-	-	-	-	-	609,837	609,837
金融資產 客戶貸款	or loss Loans and advances	-	-	384,613	693,252	612,145	-	1,690,010
備供銷售證券	to customers Available-for-sale	47,751,596	14,371,376	5,512,470	277,929	239,292	_	68,152,663
持至到期證券	securities Held-to-maturity	1,245,468	1,838,354	1,259,716	4,100,031	1,174,204	520,038	10,137,811
其他資產(附註2.4)	securities Other assets (Note 2.4)	1,187,647 45,538	1,185,368 -	348,267 -	360,217	- -	2,284,809	3,081,499 2,330,347
資產總額	Total assets	75,322,166	18,844,505	9,681,591	5,536,221	2,025,641	4,371,553	115,781,677
<b>負債</b> 銀行同業及其他金融 機構之存款及結餘	Liabilities Deposits from banks and other financial	7.400.100	0.614.106	0.500.010			504.405	05.005.004
衍生金融工具 (附註2.4)	institutions Derivative financial instruments (Note 2.4)	7,426,182	8,614,106	8,530,610 _	_	_	524,486 722,919	25,095,384 722,919
客戶存款	Deposits from customers	41,234,602	14,967,637	1,951,454	37,344	10,082	2,789,029	60,990,148
已發行存款證	Certificates of deposit issued	249,987	1,164,493	5,410,188	2,526,637	_	_	9,351,305
已發行債券 次級債券(附註2.4) 其他負債(附註2.4)	Debt securities in issue Subordinated debt (Note 2.4) Other liabilities (Note 2.4)	1,512,245 85,911	2,978,615 2,042,857	1,783,673 -	- -	- - -	- - 1,348,766	2,978,615 5,338,775 1,434,677
負債總額	Total liabilities	50,508,927	29,767,708	17,675,925	2,563,981	10,082	5,385,200	105,911,823
利率敏感度 缺口總額	Total interest sensitivity gap	24,813,239	(10,923,203)	(7,994,334)	2,972,240	2,015,559	(1,013,647)	9,869,854

#### 3 財務風險管理(續)

## 3 FINANCIAL RISK MANAGEMENT (continued)

## 3.6 利率風險(續)

本銀行	The Bank	一個月內 Up to 1 month	一至三個月 1 to 3 months	三至十二個月 3 to 12 months	一至五年 1 to 5 years	五年以上 Over 5 years	不計息 Non-Interest Bearing	總計 Total
於二零零六年 十二月三十一日	At 31 December 2006	千港元 HK\$'000	千港元 HK\$'000	千港元 HK\$'000	千港元 HK\$'000	千港元 HK\$'000	千港元 HK\$'000	千港元 HK\$'000
<b>資產</b> 現金及短期資金	Assets Cash and short-term							
在銀行及其他 金融機構之 存款及貸款	funds Placements with banks and advances to banks and other	46,698,274	-	-	-	-	214,739	46,913,013
	financial institutions		5,199,081	277,138	-	-	303,359	5,779,578
商業票據	Trade bills	756,494	263,734	246,841	-	-	42.600	1,267,069
持作買賣用途證券 衍生金融工具	Trading securities  Derivative financial	_	13,868	-	_	_	42,600	56,468
17] <u>— —</u> (14)	instruments	-	_	-	_	_	713,202	713,202
以公平價值經	Financial assets at fair							
損益表入賬之 金融資產	value through profit or loss			206,057	501,415	996,877		1,704,349
客戶貸款	Loans and advances	_	_	200,037	301,413	330,077	_	1,704,545
	to customers	54,544,567	15,579,348	2,412,415	594,639	176,825	76,213	73,384,007
備供銷售證券	Available-for-sale	1 406 405	2 404 592	1 102 022	2 044 975	060.005	1 052 740	11.051.600
持至到期證券	securities Held-to-maturity	1,486,495	2,494,582	1,102,922	3,944,875	969,995	1,052,740	11,051,609
) 1 <u></u> 2 ) / 3	securities	1,190,160	603,682	148,053	204,432	-	-	2,146,327
其他資產	Other assets	85,645	-	-	-	-	3,536,920	3,622,565
資產總額	Total assets	104,761,635	24,154,295	4,393,426	5,245,361	2,143,697	5,939,773	146,638,187
負債	Liabilities							
銀行同業及其他金融	Deposits from banks							
機構之存款及結餘	and other financial institutions	13,058,068	206,241	_	_	_	292,996	13,557,305
衍生金融工具	Derivative financial	10,000,000	200,211				232,330	10,007,000
<i>→ - +</i> +1	instruments	-	-	-	-	-	773,116	773,116
客戶存款	Deposits from customers	80,254,369	14,707,381	3,037,996	12,319	10,111	3,430,990	101,453,166
已發行存款證	Certificates of deposit	00,234,303	17,707,301	3,037,330	12,313	10,111	3,730,330	101,400,100
	issued	649,585	1,539,640	6,151,374	1,981,436	-	-	10,322,035
次級債券 其他負債	Subordinated debt Other liabilities	1,516,710 36,433	4,222,300	1,788,940	-	-	2,034,269	7,527,950 2,070,702
	Outer namines	30,433					2,034,209	2,070,702
負債總額	Total liabilities	95,515,165	20,675,562	10,978,310	1,993,755	10,111	6,531,371	135,704,274
利率敏感度 缺口總額	Total interest sensitivity gap	9,246,470	3,478,733	(6,584,884)	3,251,606	2,133,586	(591,598)	10,933,913

## 3 財務風險管理(續)

## 3 FINANCIAL RISK MANAGEMENT (continued)

## 3.6 利率風險(續)

本銀行 於二零零五年 十二月三十一日	The Bank At 31 December 2005	一個月內 Up to 1 month 千港元 HK\$'000	一至三個月 1 to 3 months 千港元 HK\$'000	三至十二個月 3 to 12 months 千港元 HK\$'000	一至五年 1 to 5 years 千港元 HK\$'000	五年以上 Over 5 years 千港元 HK\$'000	不計息 Non-Interest Bearing 千港元 HK\$'000	總計 Total 千港元 HK\$'000
<b>資產</b> 現金及短期資金	Assets Cash and short-term							
, , , , - , , , -	funds	24,057,156	=	=	=	=	831,788	24,888,944
在銀行及其他 金融機構之 存款及貸款	Placements with banks and advances to banks and other							
<u> </u>	financial institutions	- 671 001	426,176	1,938,775	104,694	-	- 00 467	2,469,645
商業票據	Trade bills	671,081	1,023,082 149	237,750	- 98	_	60,467	1,992,380
持作買賣用途之證券 衍生金融工具	Trading securities Derivative financial	_	149	_	96	_	_	247
(附註 2.4)	instruments (Note 2.4)	_	_	=	_	_	609,837	609,837
以公平價值經	Financial assets at fair						003,007	003,007
損益表入賬	value through profit							
金融資產	or loss	-	_	384,613	693,252	612,145	-	1,690,010
客戶貸款	Loans and advances							
AT (1) A.D. (2) 176 V/	to customers	47,597,089	13,893,182	5,087,797	277,929	239,292	-	67,095,289
備供銷售證券	Available-for-sale	1.045.460	1 000 05 4	1 050 716	4 100 001	1 174 004	F10 000	10 107 050
持至到期證券	securities	1,245,468	1,838,354	1,259,716	4,100,031	1,174,204	519,283	10,137,056
付王判别起分	Held-to-maturity securities	1,187,647	1,185,368	348,267	360,217	_	1,269	3,082,768
其他資產(附註2.4)	Other assets (Note 2.4)	45,538	- 1,105,500	540,207	500,217	=	5,180,546	5,226,084
計息資產總額	Total assets	74,803,979	18,366,311	9,256,918	5,536,221	2,025,641	7,203,190	117,192,260
	Liabilities							
銀行同業及其他金融	Deposits from banks							
機構之存款及結餘	and other financial							
	institutions	7,426,182	8,623,106	7,755,100	-	-	525,266	24,329,654
衍生金融工具	Derivative financial							
(附註2.4)	instruments (Note 2.4)	-	-	=	_	-	722,919	722,919
客戶存款	Deposits from	41 000 017	00 467 107	1.051.454	27.244	10.000	0 777 407	CC 47E 4C1
口称行方卦%	customers Cortificator of deposit	41,232,017	20,467,137	1,951,454	37,344	10,082	2,777,427	66,475,461
已發行存款證	Certificates of deposit issued	249,987	1,164,493	5,410,188	2,526,637	=	=	9,351,305
次級債券(附註2.4)	Subordinated debt (Note 2.4)	1,512,245	2,042,857	1,783,673	_,020,007	=	=	5,338,775
其他負債(附註2.4)	Other liabilities (Note 2.4)	85,911	_,,,,,,,,,	-	-	-	1,337,634	1,423,545
計息負債總額	Total liabilities	50,506,342	32,297,593	16,900,415	2,563,981	10,082	5,363,246	107,641,659
利率敏感度缺口 總額	Total interest sensitivity	24,297,637	(13,931,282)	(7,643,497)	2,972,240	2,015,559	1,839,944	9,550,601

# Notes to the Accounts

#### 3 財務風險管理(續)

## 3.6 利率風險(續)

下表概述貨幣金融工具於有關期間之實際利

## FINANCIAL RISK MANAGEMENT (continued)

#### 3.6 Interest rate risks (continued)

The table below summarises the effective interest rates for the relevant periods of monetary financial instruments:

			本集團 Group		本銀行 Bank
		<b>2006</b> 百分率 %	2005 百分率 %	<b>2006</b> 百分率 %	2005 百分率 %
資產	Assets				
現金及短期資金和 銀行同業及其他 金融機構之存款 商業票據、客戶貸款和 銀行同業及其他 金融機構之貸款	Cash and short-term funds and placements with banks and other financial institutions Trade bills, advances to customers and advances to banks and other financial institutions	4.29 5.62	5.01 5.32	4.26 5.62	5.03 5.33
證券(附註)	Securities (Note)	4.81	4.27	4.81	4.27
負債	Liabilities				
銀行同業及其他金融機構 之存款及結餘 客戶存款 已發行存款證 已發行債券 次級債券	Deposits and balances of banks and other financial institutions Deposits from customers Certificates of deposit issued Debt securities in issue Subordinated debt	4.06 4.05 4.42 4.28 5.27	4.93 3.48 3.99 4.29 3.52	4.95 3.85 4.42 - 5.27	5.14 3.39 3.99 - 3.52

## 附註:

證券包括所持存款證、持作買賣用途證券、以公平價 值經損益表入賬金融資產、備供銷售投資及持至到期 投資。

## Note:

Securities include certificates of deposit held, trading securities, financial assets at fair value through profit or loss, available-for-sale securities and heldto-maturity securities.

#### 3 財務風險管理(續)

#### 3.7 流動資金風險

本集團每天須運用可動用的現金資源,以應付來自隔夜存款、活期存戶、到期存款、貸款支取、擔保與來自保證金的需求,以及來自其他現金結算衍生工具的需求。本集團並未維持現金資源以滿足所有該等需求,因為經驗顯示,到期資金再續存的水平相對穩定。董事會就應付未預期的資金需要,定下最少的備用拆借融資限額。本集團實施流動資金風險管理政策以規管其流動資金活動及參數,並每季進行一次壓力測試。

資產與負債期限及利率的相配和受控的錯配對本集團管理層而言至關重要。由於進行的業務經常期限不定,且類型也不盡相同,因此銀行做到完全相配的情況並不普遍。不相配的情況既可能提高溢利能力,也會增加虧損和流動性風險。

資產與負債的到期日匹配和再融資的資金成本,是評估本集團流動資金狀況及其利率及匯率變動風險的重要因素。

應付擔保和備用信用證項下所需款項的流動資金需求遠少於承諾的金額,因為本集團一般不預期第三方會根據該協議要求兑現。而且很多信貸承諾毋須動用資金即告屆滿或終止,因此提供信貸承擔的尚未償付合同總金額未必等同日後的現金需求。

下頁表格按資產負債表日至合約到期日餘下期間分析本集團之資產與負債。

#### 3 FINANCIAL RISK MANAGEMENT (continued)

#### 3.7 Liquidity risk

The Group is exposed to daily calls on its available cash resources from overnight deposits, current accounts, maturing deposits, loan draw-downs and guarantees, and from margin and other calls on cash-settled derivatives. The Group does not maintain cash resources to meet all of these needs, as experience shows that the rollover of a certain level of maturing funds maintain a high level of certainty. The Board sets control on the funds available to meet such calls and on the minimum level of inter-bank and other borrowing facilities that should be in place to cover unexpected withdrawals. A Liquidity Risk Management Policy is in place to govern the Group's liquidity initiatives and parameters. Stress test is done quarterly.

The matching and controlled mismatching of the maturity and interest rates of assets and liabilities is fundamental to the management of the Group. It is unusual for banks to be completely matched, as transacted business is often of uncertain term and of different types. An unmatched position potentially enhances profitability, but also increases the risk of losses and in liquidity.

The maturity of assets and liabilities and the re-financing cost of fund are important factors in assessing the liquidity of the Group and its exposure to changes in interest rates and exchange rates.

Liquidity requirements to support calls under guarantees and standby letters of credit are considerably less than the amount of the commitment because the Group does not generally expect the third party to draw funds under the agreement. The total outstanding contractual amount of commitments to extend credit does not necessarily represent future cash requirements, as many of these commitments will expire or terminate without being funded.

The tables on the following pages analyse the Group's assets and liabilities into relevant maturity groupings based on the remaining period at balance sheet date to the contractual maturity date.

#### 財務風險管理(續) 3

## FINANCIAL RISK MANAGEMENT (continued)

## 3.7 流動資金風險(續)

本集團 於二零零六年 十二月三十一日	The Group  At 31 December 2006	須要求時 即時償還 Repayable on demand 千港元 HK\$'000	三個月或以下 3 months or less 千港元 HK\$'000	三至十二個月 3 to 12 months 千港元 HK\$'000	一至五年 1 to 5 years 千港元 HK\$'000	五年以上 Over 5 years 千港元 HK\$'000	無註明日期 Undated 千港元 HK\$'000	總計 Total 千港元 HK\$'000
<b>資產</b> 現金及短期資金	Assets Cash and short-term funds	1,180,089	45,826,505	475,163				47,481,757
在銀行及其他 金融機構之 存款及貸款	Placements with banks and advances to banks and other financial	1,160,069		4/5,163	-	-	-	47,401,737
	institutions	-	5,015,135	-	-	-	-	5,015,135
商業票據	Trade bills	61,025	916,433	276,617	-	-	12,994	1,267,069
持作買賣用途證券 衍生金融工具	Trading securities Derivative financial	-	-	-	13,868	-	42,600	56,468
	instruments	-	713,202	-	-	-	-	713,202
以公平價值經損益表	Financial assets at fair			000.057	F01 41F	005 077		1 704 040
入賬金融資產	value through profit or loss	-	-	206,057	501,415	996,877	_	1,704,349
客戶貸款	Loans and advances to customers	6,722,523	6,972,302	8,249,815	29,835,948	22,406,174	102 025	74,380,687
備供銷售證券	Available-for-sale securities	0,722,323	339,949	1,328,346	6,209,763	2,120,811	193,925 1,053,449	11,052,318
持至到期證券	Held-to-maturity securities		199,422	562,009	1,204,457	180,439	1,033,443	2,146,327
於聯營公司之投資	Investment in an associate	_	-	-		-	34,485	34,485
無形資產	Intangible assets	_	_	_	_	_	1,050,773	1,050,773
物業及設備	Property, plant and equipment	_	_	_	_	_	249,417	249,417
租賃土地權益	Leasehold land and land use rights	_	_	_	_	_	61,427	61,427
其他資產	Other assets	28,118	939,513	151,121	50,152	-	9,441	1,178,345
資產總額	Total assets	7,991,755	60,922,461	11,249,128	37,815,603	25,704,301	2,708,511	146,391,759
 負債	Liabilities							
銀行同業及其他金融	Deposits from banks and							
機構之存款及結餘	other financial institutions	1,224,831	12,330,669	-	-	-	-	13,555,500
衍生金融工具	Derivative financial instruments	-	773,116	-	-	-	-	773,116
客戶存款	Deposits from customers	15,774,822	79,187,347	2,750,613	299,842	10,111	-	98,022,735
已發行存款證	Certificates of deposit issued	-	608,121	7,073,098	2,640,816	-	-	10,322,035
已發行債券	Debt securities in issue	-	-	-	2,997,804		-	2,997,804
次級債券	Subordinated debt	-	544,460	500,000	2,994,530	3,488,960	-	7,527,950
其他負債,包括	Other liabilities, including							
即期及遞延税項 負債	current and deferred income tax liabilities	02.640	1 205 621	/12 650	70 506		125 000	2 107 216
	ray lianilifica	93,640	1,385,621	413,659	78,506		135,890	2,107,316
負債總額	Total liabilities	17,093,293	94,829,334	10,737,370	9,011,498	3,499,071	135,890	135,306,456
流動資金缺口淨額	Net liquidity gap	(9,101,538)	(33,906,873)	511,758	28,804,105	22,205,230	2,572,621	11,085,303

#### 財務風險管理(續) 3

## FINANCIAL RISK MANAGEMENT (continued)

## 3.7 流動資金風險(續)

対数性の	本集團 於二零零五年 十二月三十一日	The Group  At 31 December 2005	須要求時 即時償還 Repayable on demand 千港元 HK\$'000	三個月或以下 3 months or less 千港元 HK\$'000	三至十二個月 3 to 12 months 千港元 HK\$'000	一至五年 1 to 5 years 千港元 HK\$'000	五年以上 Over 5 years 千港元 HK\$'000	無註明日期 Undated 千港元 HK\$'000	總計 Total 千港元 HK\$'000
在銀行及性と会職構之 Placements with banks and advances to banks イヤ歌文章教 and advances to banks イヤ歌文章教 and other financial institutions	資產	Assets							
商業票據	在銀行及其他 金融機構之	Placements with banks and advances to banks	896,402	23,454,667	966,169	-	-	-	25,317,238
特件質賣用途離券		institutions	=	426,176	2,043,469	=	=	=	2,469,645
安子氏	商業票據		487,922	1,230,065	274,393	=	=	=	1,992,380
(附註2.4) instruments (Note 2.4) - 609,837 609,837 以公平價值提用益表 人態金融資金 value through profit or loss 693,252 996,758 - 1,690,010 客戶貸款 Loans and advances to Customers 4,942,590 7,210,495 8,670,718 26,096,208 20,796,264 436,388 68,152,663 備供銷售服券 Available-for-sale securities - 242,038 1,137,012 6,079,123 2,159,600 520,038 10,137,811 持至到期證券 Held-to-maturity securities - 291,837 581,628 1,954,032 254,002 - 3,081,499 決聯營公司之投資 Investment in an associate 28,484 28,484 服形資産 Intangible assets 1,080,854 1,080,854 対策及設備 Property, plant and equipment 10,080,854 1,080,854 対策及機備 Property, plant and equipment 91,704 91,704 其他資産 (附註2.4) Other assets (Note 2.4) 474,581 281,986 91,704 91,704 其他資産 (附註2.4) Other assets (Note 2.4) 474,581 281,986 161,396 917,963 数据接近有数及系统 (Note 2.4) - 722,919 25,095,384 046年 (所註2.4) (Note 2.4) - 722,919 722,919 条户存款 Deposits from banks and other financial institutions (Note 2.4) - 722,919 722,919 条户存款 Deposits from customers 11,896,006 46,893,211 1,772,003 418,848 10,080 - 60,990,148 日発行体験 (Pitt 2.4) Deposits from customers 11,896,006 46,893,211 1,772,003 418,848 10,080 - 60,990,148 日発行権券 (Detricates of deposit issued - 603,228 1,845,259 6,902,818 9,351,305 2876,155 - 2,278,615 - 2,278,615 - 2,278,615 (Detricates of deposit sisued 1,202,041 2,206,122 1,930,612 - 5,338,775 (Detricates of deposit sisued 1,202,041 2,206,122 1,930,612 - 5,338,775 (Detricates of deposit sisued		_	=	149	-	98	_	_	247
View of the first of the series   View of the s	(附註2.4)	instruments (Note 2.4)	_	609,837	_	_	_	-	609,837
Customers	入賬金融資產	value through profit or loss	-	_	-	693,252	996,758	-	1,690,010
横性銷售證券 Available-for-sale securities - 242,038 1,137,012 6,079,123 2,159,600 520,038 10,137,811 持至到期證券 Held-to-maturity securities - 291,837 581,628 1,954,032 254,002 - 3,081,499	17 Ann		4 942 590	7 210 495	8 670 718	26 096 208	20 796 264	436.388	68 152 663
持至到期證券 Held-to-maturity securities	借供銷售證券		- 1,5 12,656	, ,				,	
Investment in an associate			_	,	, ,	, ,	, ,	,	, ,
無形資產 Intangible assets		,	_		-		•		, ,
物業及設備			-	_	_	_	_		
程實土地權益 其他資産(附註2.4) Other assets (Note 2.4) 474,581 281,986 161,396 91,704 其他資産(附註2.4) Total assets 6,801,495 33,747,250 13,673,389 34,822,713 24,206,624 2,530,206 115,781,677 <b>負債</b> Liabilities Deposits from banks and other financial instruments (附註2.4) (Note 2.4) - 722,919 722,919 (Note 2.4) Peposits from customers 11,896,006 46,893,211 1,772,003 418,848 10,080 - 60,990,148 (Peposits of deposit issued - 603,228 1,845,259 6,902,818 9,351,305 (Peposits of deposit issued - 603,228 1,845,259 6,902,818 2,978,615 (Peposits of deposit issued - 1,202,041 2,206,122 1,930,612 - 5,338,775 (Peposite of deposit issued tax liabilities (Note 2.4) 556,166 520,256 358,255 1,434,677 (Peposite of deposit issued tax liabilities (Note 2.4) 556,166 520,256 358,255 105,911,823		0	_	_	_	_	_	, ,	, ,
資産總額         Total assets         6,801,495         33,747,250         13,673,389         34,822,713         24,206,624         2,530,206         115,781,677           負債 銀行同業及其他金融 授権之存款及結餘 衍生金融工具 (附註2.4)         Liabilities Other financial institutions Other financial institutions Offerable         1,729,895         14,834,879         8,530,610         -         -         -         -         25,095,384           寄戶存款 已發行存款證 已發行債券 欠級債券(附註2.4)         Deposits from customers 11,896,006         11,896,006         46,893,211         1,772,003         418,848         10,080         -         60,990,148           已發行債券 次級債券(附註2.4)         Debt securities in issue         -         -         -         2,978,615         -         -         2,978,615           大級債券(附註2.4)         Subordinated debt (Note 2.4)         -         -         -         2,278,615         -         -         2,338,775           其他負債、包括 即朋及遞延稅項 負債(附註2.4)         Total liabilities (Note 2.4)         556,166         520,256         -         -         -         -         358,255         105,911,823           負債總額         Total liabilities         14,182,067         63,574,493         13,349,913         12,506,403         1,940,692         358,255         105,911,823	租賃土地權益		_	_	=	=	_	91,704	91,704
負債       Liabilities         銀行同業及其他金融機構之存款及結餘       Deposits from banks and other financial institutions of the financial institution of the financial institutions of the financial institutions of th	其他資產(附註2.4)	Other assets (Note 2.4)	474,581	281,986	_	_	_	161,396	917,963
銀行同業及其他金融 機構之存款及結餘 other financial institutions が生金融工具 (Note 2.4) - 722,919 722,919 タラウス 418,848 10,080 - 60,990,148 日発行存款證 Certificates of deposit issued 日発育 Debt securities in issue 2,978,615 - 2,978,615 ア級債券(附註2.4) Subordinated debt (Note 2.4) - 762,016 「中国 Debt securities in issue は 1,202,041 では、1,202,041 では、1,	資產總額	Total assets	6,801,495	33,747,250	13,673,389	34,822,713	24,206,624	2,530,206	115,781,677
機構之存款及結餘 Other financial institutions	負債	Liabilities							
客戶存款     Deposits from customers     11,896,006     46,893,211     1,772,003     418,848     10,080     - 60,990,148       已發行存款證     Certificates of deposit issued     - 603,228     1,845,259     6,902,818     9,351,305       已發行債券     Debt securities in issue     2,978,615     2,978,615     2,978,615       次級債券(附註2.4)     Subordinated debt (Note 2.4)     1,202,041     2,206,122     1,930,612     - 5,338,775       其他負債・包括 即期及遞延稅項 負債(附註2.4)     Other liabilities, including current and deferred income tax liabilities (Note 2.4)     556,166     520,256     358,255     1,434,677       負債總額     Total liabilities     14,182,067     63,574,493     13,349,913     12,506,403     1,940,692     358,255     105,911,823	機構之存款及結餘	other financial institutions	1,729,895	14,834,879	8,530,610	-	-	-	25,095,384
已發行存款證 Certificates of deposit issued - 603,228 1,845,259 6,902,818 9,351,305 已發行債券 Debt securities in issue 2,978,615 2,978,615 次級債券(附註2.4) Subordinated debt (Note 2.4) 1,202,041 2,206,122 1,930,612 - 5,338,775 其他負債・包括 即期及遞延稅項 current and deferred income tax liabilities (Note 2.4) 556,166 520,256 358,255 1,434,677	(附註2.4)	(Note 2.4)	_	722,919	_	_	_	_	722,919
已發行債券 Debt securities in issue	客戶存款	Deposits from customers	11,896,006	46,893,211	1,772,003	418,848	10,080	=	60,990,148
次級債券(附註2.4) Subordinated debt (Note 2.4) — — — — 1,202,041 2,206,122 1,930,612 — 5,338,775 其他負債,包括 即期及遞延税項 負債(附註2.4) tax liabilities (Note 2.4) 556,166 520,256 — — — — 358,255 1,434,677 負債總額 Total liabilities 14,182,067 63,574,493 13,349,913 12,506,403 1,940,692 358,255 105,911,823	已發行存款證	Certificates of deposit issued	_	603,228	1,845,259	6,902,818	_	_	9,351,305
其他負債・包括 即期及遞延税項 負債(附註2.4)       Other liabilities, including current and deferred income tax liabilities (Note 2.4)       556,166       520,256       -       -       -       -       358,255       1,434,677         負債總額       Total liabilities       14,182,067       63,574,493       13,349,913       12,506,403       1,940,692       358,255       105,911,823	已發行債券	Debt securities in issue	-	-	-	2,978,615	-	-	2,978,615
負債(附註2.4)     tax liabilities (Note 2.4)     556,166     520,256     -     -     -     -     358,255     1,434,677       負債總額     Total liabilities     14,182,067     63,574,493     13,349,913     12,506,403     1,940,692     358,255     105,911,823		,	_	-	1,202,041	2,206,122	1,930,612	-	5,338,775
	即期及遞延税項	current and deferred income	556,166	520,256	-	-	-	358,255	1,434,677
流動資金缺口淨額 Net liquidity gap (7,380,572) (29,827,243) 323,476 22,316,310 22,265,932 2,171,951 9,869,854	負債總額	Total liabilities	14,182,067	63,574,493	13,349,913	12,506,403	1,940,692	358,255	105,911,823
	流動資金缺口淨額	Net liquidity gap	(7,380,572)	(29,827,243)	323,476	22,316,310	22,265,932	2,171,951	9,869,854

#### 財務風險管理(續) 3

## FINANCIAL RISK MANAGEMENT (continued)

## 3.7 流動資金風險(續)

本銀行 於二零零六年 十二月三十一日	The Bank  At 31 December 2006	須要求時 即時償還 Repayable on demand 千港元 HK\$'000	三個月或以下 3 months or less 千港元 HK\$'000	三至十二個月 3 to 12 months 千港元 HK\$'000	一至五年 1 to 5 years 千港元 HK\$'000	五年以上 Over 5 years 千港元 HK\$'000	無註明日期 Undated 千港元 HK\$'000	總計 Total 千港元 HK\$'000
資產 現金及短期資金 在銀行及其他 金融機構之 存款及貸款	Assets Cash and short-term funds Placements with banks and advances to banks and other financial	1,119,887	45,317,963	475,163	-	-	-	46,913,013
商業票據 持作買賣用途證券	institutions Trade bills Trading securities	61,025 -	5,199,081 916,433 -	580,497 276,617 -	- - 13,868	- - -	12,994 42,600	5,779,578 1,267,069 56,468
衍生金融工具 以公平價值經損益表	Derivative financial instruments Financial assets at fair	-	713,202	-	-	-	-	713,202
入賬金融資產 客戶貸款	value through profit or loss Loans and advances to customers	6,722,523	6,306,091	206,057 7,930,640	501,415	996,877	193,925	1,704,349 73,384,007
備供銷售證券 持至到期證券	Available-for-sale securities Held-to-maturity securities Investment in an associate	-	339,949 199,422	1,328,346 562,009	6,209,763 1,204,457	2,120,811 180,439	1,052,740 - 14,508	11,051,609 2,146,327
於聯營公司之投資 於附屬公司之投資 無形資產	Investments in subsidiaries Intangible assets	- - -	- -	- - -	- - -	- - -	1,417,707 711,335	14,508 1,417,707 711,335
物業及設備 租賃土地權益	Property, plant and equipment Leasehold land and land use rights	-	-	-	-	-	152,581 61,427	152,581 61,427
其他資產	Other assets	28,118	980,048	153,108	49,275	-	54,458	1,265,007
資產總額	Total assets	7,931,553	59,972,189	11,512,437	37,803,432	25,704,301	3,714,275	146,638,187
負債 銀行同業及其他金融 機構之東及 技術 等之 等之 等之 等之 等 等 等 等 等 等 等 等 等 等 等 等 等	Liabilities  Deposits from banks and other financial institutions Derivative financial instruments Deposits from customers Certificates of deposit issued Subordinated debt Other liabilities, including current and deferred income tax liabilities	1,226,636 - 16,166,939 - - 93,640	12,330,669 773,116 79,235,663 608,121 544,460	- 2,750,613 7,073,098 500,000	- 3,289,840 2,640,816 2,994,530 78,506	- 10,111 - 3,488,960	- - - - - 117,430	13,557,305 773,116 101,453,166 10,322,035 7,527,950 2,070,702
負債總額	Total liabilities	17,487,215	94,860,187	10,736,679	9,003,692	3,499,071	117,430	135,704,274
流動資金缺口淨額	Net liquidity gap	(9,555,662)	(34,887,998)	775,758	28,799,740	22,205,230	3,596,845	10,933,913

## 3 財務風險管理(續)

## 3 FINANCIAL RISK MANAGEMENT (continued)

## 3.7 流動資金風險(續)

本銀行 於二零零五年 十二月三十一日	The Bank  At 31 December 2005	須要求時 即時償還 Repayable on demand 千港元 HK\$'000	三個月或以下 3 months or less 千港元 HK\$'000	三至十二個月 3 to 12 months 千港元 HK\$'000	一至五年 1 to 5 years 千港元 HK\$'000	五年以上 Over 5 years 千港元 HK\$'000	無註明日期 Undated 千港元 HK\$'000	總計 Total 千港元 HK\$'000
資產	Assets							
現金及短期資金 在銀行及其他 金融機構之 存款及貸款	Cash and short-term funds Placements with banks and advances to banks and other financial	831,788	23,090,987	966,169	_	_	-	24,888,944
	institutions	-	426,176	2,043,469	-	-	-	2,469,645
商業票據	Trade bills	487,922	1,230,065	274,393	=	=	=	1,992,380
持作買賣用途證券	Trading securities	_	149	_	98	_	_	247
衍生金融工具	Derivative financial instruments							
(附註2.4)	(Note 2.4)	=	609,837	-	_	-	=	609,837
以公平價值經損益表	Financial assets at fair value					000 750		1 000 010
入賬金融資產	through profit or loss	4 706 001		-	693,252	996,758	407.570	1,690,010
客戶貸款	Loans and advances to customers	4,796,891	6,732,301	8,246,046	26,096,208	20,796,264	427,579	67,095,289
備供銷售證券 ************************************	Available-for-sale securities	-	242,038	1,137,012	6,079,123	2,159,600	519,283	10,137,056
持至到期證券	Held-to-maturity securities	-	291,837	582,897	1,954,032	254,002	14 500	3,082,768
於聯營公司之投資	Investment in an associate	_	_	_	_	_	14,508	14,508
於附屬公司之投資	Investments in subsidiaries	_	_	_	_	=	3,318,639	3,318,639
無形資產	Intangible assets	_	_	_	_	_	756,722	756,722
物業及設備	Property, plant and equipment	_	_	_	_	-	124,547	124,547
租賃土地權益 其他資產(附註2.4)	Leasehold land and land use rights	474 EQ1	201.006	_	_	_	91,704 163,397	91,704 919,964
共他貝座(附註2.4)	Other assets (Note 2.4)	474,581	281,986				105,597	919,904
資產總額	Total assets	6,591,182	32,905,376	13,249,986	34,822,713	24,206,624	5,416,379	117,192,260
 負債	Liabilities							
銀行同業及其他金融	Deposits from banks and							
機構之存款及結餘	other financial institutions	1,730,675	14,843,879	7,755,100	_	_	_	24,329,654
衍生金融工具	Derivative financial instruments							
(附註2.4)	(Note 2.4)	_	722,919	_	_	_	_	722,919
客戶存款	Deposits from customers	11,881,818	49,417,443	1,772,003	3,394,115	10,082	_	66,475,461
已發行存款證	Certificates of deposit issued	-	684,626	2,388,253	6,278,426	-	-	9,351,305
次級債券(附註2.4)	Subordinated debt (Note 2.4)	_	_	1,202,041	2,206,122	1,930,612	_	5,338,775
其他負債,包括	Other liabilities, including							
即期及遞延税項	current and deferred income							
負債(附註2.4)	tax liabilities (Note 2.4)	556,166	520,256	-	-	-	347,123	1,423,545
負債總額	Total liabilities	14,168,659	66,189,123	13,117,397	11,878,663	1,940,694	347,123	107,641,659

## Notes to the Accounts

#### 財務風險管理(續) 3

#### 3.8 金融資產及負債之公平值

在市場上交易活躍的金融工具具其公平值乃根 據於本年度年結日當天的市場價格而計算。本 集團持有之金融資產以市場買價為當天市場價 格;而金融負債則以市場賣價作為當天的市場 價格。

未有在活躍市場上交易的金融工具(如場外交易 之衍生工具),其公平值乃透過估值而決定。本 集團根據於結算當日存在之市場情況,採用各 種方法作出估計。債券及結構性衍生工具之公 平值則以市場報價來釐定。利率掉期之公平值 則以預計未來現金流量之現值計算。遠期外匯 合約則按本年度年結日之市場外幣兑換率而釐 定。

金融資產及負債之公平值估計如下:

銀行同業及其他金融機構之餘額及存款

存放同業的浮息存款和隔夜存款的公平 值即其帳面值,固定利率存款(存款期少 於一年)的估計公平值,是基於貼現現金 流量按貨幣市場利率及剩餘年期計算。因 此,公平值約等於其賬面值。

商業票據及客戶、銀行同業及其他金融機 構之貸款

> 商業票據及客戶、銀行同業及其他金融機 構之貸款在扣除減值準備後列賬。除小部 分客戶貸款外,其餘額均以浮動利率計 息。本集團計算商業票據及客戶及同業貸 款之公平價值時已考慮相關之市場利率, 並注意到公平值總額與賬面值總額並無重 大差異。

銀行同業及其他金融機構及客戶存款 及結餘

> 未註明到期日的存款及結餘的估計公平價 值為即時償還的金額,該等浮息結餘的公 平價值即為賬面值。

> 定息同業存款及客戶存款而無市場報價, 其估計公平價值是基於貼現金流量同類剩 餘到期日的債務利率計算,由於該等結餘 期限通常少於一年,因此,其公平值約等 於其賬面值。

#### FINANCIAL RISK MANAGEMENT (continued)

#### 3.8 Fair values of financial assets and liabilities

The fair value of financial instruments traded in active markets is based on quoted market prices at the balance sheet date. The quoted market price used for financial assets held by the Group is the current bid price; the appropriate quoted market price for financial liabilities is the current ask price.

The fair value of financial instruments that are not traded in an active market (for example, over-the-counter derivatives) is determined by using valuation techniques. The Group uses a variety of methods and makes assumptions that are based on market conditions existing at each balance sheet date. Dealer quotes are used for debt securities and structured derivatives. The fair value of interest rate swaps is calculated as the present value of the estimated future cash flows. The fair value of forward foreign exchange contracts is determined using forward exchange market rates at the balance sheet date.

The fair values of financial assets and liabilities are estimated as follows:

(a) Balances and placements with banks and other financial

The fair values of floating rate placements and overnight deposits are their carrying amounts. The estimated fair value of fixed interest-bearing deposits, all of which are less than one year, is based on the discounted cash flows using prevailing money-market interest rates and the remaining maturity. Therefore the fair value is approximately equal to its carrying value.

Trade bills and loans and advances to customers, bank and other financial institutions

Trade bills and loans and advances to customers, banks and other financial institutions are net of allowances for impairment. All items, except a very insignificant portion of loans and advances to customers, bear interest at a floating rate. The Group has assessed the fair value of trade bills and loans and advances to customers, bank and other financial institutions, after taking into account the relevant market interest rates and noted that the total fair value is not materially different from the total carrying value.

Deposits and balances from banks and other financial institutions and customers

The estimated fair value of deposits and balances with no stated maturity, is the amount repayable on demand. The fair value of those balances having an interest at a floating rate is their carrying value.

The estimated fair value of fixed interest-bearing deposits of banks and deposits from customers without quoted market price is based on discounted cash flows using interest rates for new debts with similar remaining maturity. As their maturity is normally less than one year, their fair value is approximately equal to their carrying value.

# Notes to the Accounts

## 3 財務風險管理(續)

#### 3.8 金融資產及負債之公平值(續)

## (d) 發行之存款證

本集團計算發行之存款證公平值時已考慮 相關之市場利率,並注意到公平值總額與 賬面值總額並無重大差異。

#### (e) 其他資產及其他負債 其他資產及其他負債—級为不

其他資產及其他負債一般為不帶有利息之結餘,因此其估計公平價值為其賬面值。

除上述資產負債表項目外,下表概述未來於本 集團資產負債表內按公平價值呈列的其他金融 資產的賬面值和公平價值。

## 3 FINANCIAL RISK MANAGEMENT (continued)

#### 3.8 Fair values of financial assets and liabilities (continued)

## (d) Certificates of deposit issued

The Group has assessed the fair value of certificates of deposit after taking into account the relevant yield curve and noted that the total fair value is not materially different from the total carrying value.

#### (e) Other assets and other liabilities

The estimated fair value of the other assets and other liabilities, which are normally non-interest-bearing, is their carrying value.

Except for the above balance sheet items, the following table summaries the carrying amounts and fair values of other financial assets not presented on the Group's balance sheet at their fair values.

		賬面	面值	公平	值
		Carryin	g value	Fair v	alue
本集團	The Group	2006	2005	2006	2005
		千港元	千港元	千港元	千港元
		HK\$'000	HK\$'000	HK\$'000	HK\$'000
金融資產	Financial assets				
外匯基金票據及庫存票據	Exchange Fund Bills and Treasury Bills	1,986,645	966,169	1,987,259	967,176
持至到期證券	Held-to-maturity securities	2,146,327	3,081,499	1,976,225	3,078,672
		4,132,972	4,047,668	3,963,484	4,045,848

		賬面值 Carrying value		公平值 Fair value		
本銀行 The Bank		2006 千港元 HK\$'000	2005 千港元 HK\$'000	2006 千港元 HK\$'000	2005 千港元 HK\$'000	
<b>金融資產</b> 外匯基金票據及庫存票據 持至到期證券	<b>Financial assets</b> Exchange Fund Bills and Treasury Bills Held-to-maturity securities	1,986,645 2,146,327	966,169 3,082,768	1,987,259 1,976,225	967,176 3,079,940	
		4,132,972	4,048,937	3,963,484	4,047,116	

持至到期資產之公平值是根據市價或經紀/經 銷商之報價。 Fair value for held-to-maturity securities is based on market prices or broker/dealer price quotations.

#### Notes to the Accounts

#### 關鍵會計估計及假設

本集團估計及就影響下一財政年度之資產及負債所呈 報金額作出假設。本集團會根據過往經驗及其他因 素,包括在此等情況下,對未來事項作出相信是合理 之預期,持續評估所作出之估計及判斷。

#### (a) 貸款及持至到期證券減值損失

本集團分別於每月和每半年檢討其貸款及持至 到期證券組合,以評估減值。對於應否於損益 賬內列入減值損失,本集團會判斷是否有明顯 數據,反映貸款及持至到期證券組合之預計現 金流量是否有可量化之減值(在找出導致該等減 值之個別貸款和持至到期證券前)。此等證據可 能包括有可觀察數據顯示某一組別借款人和證 券發行人之還款狀況出現逆轉,或出現與某一 組別資產拖欠相關之國家或地區性經濟狀況。 管理層就未來現金流量作出估計時,會基於貸 款和持至到期證券的風險特點及客觀減值證據 與有關組合內之資產相若之資產過往虧損經驗 作出評估。用以預算未來現金流量之金額及時 間之方法及假設將定期進行檢討,以拉近預計 及實際虧損經驗之差別。

#### (b) 金融工具之公平值

不在活躍市場報價之金融工具之公平值,根據 金融工具之性質採用多種估值方法釐定。該等 方法包括第三方報價、折現現金流量法及購股 權定價模式。該等模式由知名系統供應者建立 及廣泛被市場應用。該等模式經獨立於建立此 等模式之領域之合資格人士審閱及調整。此等 系統使用相關現時市場參數得出估值結果,採 用作財務報告目的前先經核實。

#### (c) 備供銷售股本投資減值

若備供銷售股本投資之公平價值明顯或持續地 低於其成本,本集團即判定其價值已有所減 值。釐定重大及持續之定義需要作出判斷。於 作出該等判斷時,本集團評估(包括其他因素) 股價之日常波動。此外,倘被投資公司之財務 穩健程度、行業及類別表現惡化、技術、營運 及融資現金流量出現變動,可能適宜作出減 值。

#### CRITICAL ACCOUNTING ESTIMATES AND **ASSUMPTIONS**

The Group makes estimates and assumptions that affect the reported amounts of assets and liabilities within the next financial year. Estimates and judgements are continually evaluated and are based on historical experience and other factors, including expectations of future events that are believed to be reasonable under the circumstances.

#### Impairment losses on loans and advances and held-tomaturity securities

The Group reviews its loans and advances and held-to-maturity securities portfolios to assess impairment on a monthly and semiannually basis respectively. In determining whether an impairment loss should be recorded in the income statement, the Group makes judgements as to whether there is any observable data indicating that there is a measurable decrease in the estimated future cash flows from a portfolio of loans and advances and held-to-maturity securities before the decrease can be identified with an individual loan and advances and held-to-maturity security in that portfolio. This evidence may include observable data indicating that there has been an adverse change in the payment status of borrowers and securities issuers in a group, or national or local economic conditions that correlate with defaults on assets in the group. Management uses estimates based on historical loss experience for assets with credit risk characteristics and objective evidence of impairment similar to those in the portfolio when scheduling its future cash flows. The methodology and assumptions used for estimating both the amount and timing of future cash flows are reviewed regularly to reduce any differences between loss estimates and actual loss experience.

#### (b) Fair value of financial instruments

The fair values of financial instruments that are not quoted in active markets are determined by using various valuation techniques according to the nature of the financial instruments. These include third party price quotation, a discounted cash flow and option pricing models. These models are built by reputable system suppliers and are widely used in the market. They are reviewed and calibrated by qualified personnel independent of the area that created them. Valuation outputs are generated from these systems using relevant current market parameters and are verified before they are used for financial reporting purposes.

#### Impairment of available-for-sale securities

The Group determines that available-for-sale securities are impaired when there has been a significant or prolonged decline in the fair value below its cost. This determination of what is significant or prolonged requires judgement. In making this judgement, the Group evaluates among other factors, the normal volatility in share price. In addition, impairment may be appropriate when there is evidence of a deterioration in the financial health of the investee, industry and sector performance, changes in technology, and operating and financing cash flows.

#### Notes to the Accounts

#### 關鍵會計估計及假設(續)

#### (d) 持至到期證券

本集團遵循香港會計準則第39號之指引分類具 有固定或可確定付款及固定到期日之非衍生金 融資產為持至到期證券。此一分類須作出重大 判斷。在作出判斷時,本集團評估其持有該等 資產至到期之意向及能力。倘本集團未能持有 此等投資至到期(不包括特別情況,例如在接近 到期時出售少量部分該等投資),則其將須重新 分類整個類別為備供銷售證券。該等投資將因 而按其公平值而非攤銷成本計量。

#### (e) 銀行物業之公平值

銀行物業之公平值根據由獨立專業估值師以公 平市場基準作出之估值估計。

#### (f) 估計商譽減值

本集團按會計政策每年測試是否存在任何商譽 減值。現金產生單位之可收回金額已按使用基 準計算。此等計算需要對折現率及長遠增長率 作出估計。

#### (g) 所得税

本集團在多個司法權區均須繳納所得税。釐定 世界各地之所得税撥備時需作出重大估計。於 日常業務過程中進行之很多交易及計算最終之 税項無法確定。本集團按是否有應繳之額外税 項之估計,就預期之稅務審計事宜確認負債。 如此等事宜之最終税務結果有別於原先記錄之 金額,該等差別將影響所得税,並將在釐定之 期間內就遞延税項作出撥備。

#### 分部報告

#### 按地域劃分

本集團主要在香港經營業務。本集團之海外業 務佔本集團收入、溢利、資產、負債、或然負 債或承擔少於百分之十。

#### (b) 業務種類

自今年開始,本集團之分部報告採用全新方式 以向投資者提供更為詳細之資料。現有方法提 供五個業務分部之資料,即商業銀行部、零售 銀行部、財資部、企業及投資銀行部與未分 配分部。商業與零售銀行業務分別包括商業 借貸、貿易融資及零售銀行。財資業務包括外 匯、貨幣市場及資本市場業務。企業與投資銀 行主要包括企業銀行、提供債務資本市場及企 業融資及顧問服務。

#### CRITICAL ACCOUNTING ESTIMATES AND ASSUMPTIONS (continued)

#### (d) Held-to-maturity securities

The Group follows the guidance of HKAS 39 on classifying nonderivative financial assets with fixed or determinable payments and fixed maturity as held-to-maturity. This classification requires significant judgement. In making this judgement, the Group evaluates its intention and ability to hold such securities to maturity. If the Group fails to keep these securities to maturity other than for the specific circumstances - for example, selling an insignificant amount close to maturity - it will be required to reclassify the entire class as available-for-sale. The securities would therefore be measured at fair value but not at amortised cost.

#### Fair value of bank premises and properties

The fair value of the bank premises and properties is estimated based on the valuation made by an independent professional valuer on an open market basis.

#### Estimated impairment of goodwill

The Group tests annually whether goodwill has suffered any impairment, in accordance with the accounting policy. The recoverable amounts of cash-generating units have been determined based on the value-in-use calculations. These calculations require the use of estimates of discount rate and longterm growth rate.

#### Income taxes

The Group is subject to income taxes in numerous jurisdictions. Significant estimates are required in determining the worldwide provision for income taxes. There are many transactions and calculations for which the ultimate tax determination is uncertain during the ordinary course of business. The Group recognises liabilities for anticipated tax audit issues based on estimates of whether additional taxes will be due. Where the final tax outcome of these matters is different from the amounts that were initially recorded, such differences will impact the income tax and deferred tax provisions in the period in which such determination is made.

#### **SEGMENT REPORTING**

#### (a) Geographical area

The Group operates predominantly in Hong Kong. Less than 10% of the Group's income, profit, assets, liabilities, contingent liabilities or commitments are attributable to the Group's overseas operations.

#### (b) Class of business

Starting from this year, the Group adopted a new approach in segmental reporting to provide investors with more details. Under the current approach, information about five business segments is provided. They are Commercial banking, Retail banking, Treasury and markets, Corporate and investment banking and Unallocated. Commercial and retail banking includes commercial lending, trade finance and retail banking respectively. Treasury and markets include foreign exchange, money market and capital market activities. Corporate and investment banking mainly comprise corporate banking, the provision of debt capital market and corporate finance and advisory services.

#### 分部報告(續) 5

#### 5 SEGMENT REPORTING (continued)

#### (b) 業務種類(續)

#### (b) Class of business (continued)

2006	商業銀行 Commercial banking 千港元 HK\$'000	零售銀行 Retail banking 千港元 HK\$'000	財資 Treasury and markets 千港元 HK\$ 000	企業與 投資銀行 Corporate and investment banking 千港元 HK\$'000	未分類 Unallocated 千港元 HK\$'000	分部間撇銷 Inter-segment elimination 千港元 HK\$'000	總計 Total 千港元 HK\$'000
淨利息收入 Net interest income	684,990	576,564	335,086	243,883	12,046	-	1,852,569
收費及佣金收入Fee and commission income收費及佣金支出Fee and commission expense	196,219 (8,169)	171,192 (11,774)	12,848 -	201,295 (411)	1,042 (130)	_	582,596 (20,484)
淨收費及佣金收入 Net fee and commission income	188,050	159,418	12,848	200,884	912	-	562,112
其他營業收入/(虧損) Other operating income/(loss) 分部間收入 Inter-segment income	22,139	10,827 40,882	73,599	(35,353)	111,269 830	(41,712)	182,481
						<u> </u>	
營業收入 Operating income 營業支出 Operating expenses	895,179 (267,545)	787,691 (455,051)	421,533 (82,958)	409,414 (45,751)	125,057 (94,054)	(41,712)	2,597,162 (945,359)
分部間支出 Inter-segment expenses	-	-	-	-	(41,712)	41,712	-
和除減值損失前之 營運溢利 個別減值損失撥備	627,634 (16,573)	332,640 (7,042)	338,575	363,663 (89,122)	(10,709) (448)	-	1,651,803 (113,185)
持至到期之證券 losses-held-to-maturity securities	-	-	(5,666)	-	-	-	(5,666)
組合減值損失 (Charge for)/write-back of collective (撥備)/撥回-客戶貸款 impairment losses-loans and advances	(21,969)	3,400	519	(983)	47	-	(18,986)
和除減值損失後之 Operating profit 營運溢利 after impairment losses/provisions 出售備供銷售證券之 Net gain on disposal of	589,092	328,998	333,428	273,558	(11,110)	-	1,513,966
溢利淨額 available-for-sale securities 出售/重估物業及設 Net (loss)/gain from disposal/reversal 備之(虧損)/溢利 of revaluation deficits of property,	-	-	22,345	60,926	-	-	83,271
淨額   plant and equipment     應佔聯營公司之溢利   Share of profits of an associate	(2,108)	(4,346) -	(353) -	(1) -	6,793 5,739	-	(15) 5,739
除所得税前溢利 Profit before tax	586,984	324,652	355,420	334,483	1,422	-	1,602,961
分部資産 Segment assets     於聯營公司之投資 Investment in an associate     未分類資産 Unallocated assets	29,241,176 - -	21,514,131	66,522,447 - -	26,462,469 - -	280,560 34,485 2,336,491	- - -	144,020,783 34,485 2,336,491
資產總額 Total assets	29,241,176	21,514,131	66,522,447	26,462,469	2,651,536	-	146,391,759
- 分部負債 Segment liabilities	24,859,221	36,920,999	14,498,113	38,862,466	285,822	-	115,426,621
未分類負債 Unallocated liabilities	-	-	-	-	19,879,835	-	19,879,835
負債總額 Total liabilities	24,859,221	36,920,999	14,498,113	38,862,466	20,165,657	-	135,306,456
資本支出 Capital expenditure 折舊及攤銷費用 Depreciation charges	10,689 8,637	56,383 14,224	38 1,341	77 65	12,273 56,709	-	79,460 80,976

## 5 分部報告(續)

## 5 SEGMENT REPORTING (continued)

#### (b) 業務種類(續)

#### (b) Class of business (continued)

2005		商業銀行 Commercial banking 千港元 HK\$'000	零售銀行 Retail banking 千港元 HK\$'000	財資 Treasury and markets 千港元 HK\$'000	企業與 投資銀行 Corporate and investment banking 千港元 HK\$'000	未分類 Unallocated 千港元 HK\$'000	分部間撤銷 Inter-segment elimination 千港元 HK\$'000	總計 Total 千港元 HK\$'000
淨利息收入	Net interest income	467,349	414,083	181,973	222,265	30,327	-	1,315,997
收費及佣金收入 收費及佣金支出	Fee and commission income Fee and commission expense	178,462 (711)	101,479 (9,031)	15,744	97,616	19,054 (47)	-	412,355 (9,789)
淨收費及佣金收入	Net fee and commission income	177,751	92,448	15,744	97,616	19,007	_	402,566
其他營業收入	Other operating income	31,511	22,611	247,914	11,500	886	=	314,422
分部間收入	Inter-segment income	=	22,943	-	-	830	(23,773)	=
營業收入	Operating income	676,611	552,085	445,631	331,381	51,050	(23,773)	2,032,985
營業支出	Operating expenses	(223,030)	(385,039)	(73,371)	(46,425)	(162,360)	-	(890,225)
分部間支出	Inter-segment expenses	-		-	_	(23,773)	23,773	=
扣除減值損失前之	Operating profit/(loss)	450 501	107.040	070.000	004.050	(105.000)		1 1 10 700
營運溢利/(虧損) 個別減值損失(撥備)/	before impairment losses/provisions (Charge for)/write-back of individual	453,581	167,046	372,260	284,956	(135,083)	=	1,142,760
撥回	impairment losses	(93,692)	(5,668)	_	(30,443)	32,737	-	(97,066)
組合減值損失	(Charge for)/write-back of collective							
(撥備)/撥回-客戶貸款	impairment losses-loans and advances	26,837	23,592	(4,139)	25,429	19,023	=	90,742
扣除減值損失後之 營運溢利/(虧損) 出售備供銷售證券之	Operating profit/(loss) after impairment losses/provisions Net gain on disposal of	386,726	184,970	368,121	279,942	(83,323)	-	1,136,436
溢利淨額 出售貸款之	available-for-sale securities  Net gain on disposal of loans	-		51,064	1,559	12,886	-	65,509
溢利淨額 出售/重估物業及設	Net (loss)/gain from disposal/reversal	-	3,638	263	2,261	-	-	6,162
備之(虧損)/溢利 淨額	of revaluation deficits of property, plant and equipment	3	62	-	-	(764)	=	(699)
出售持至到期之證券之 溢利淨額	Net gain on disposal of held-to-maturity securities	_	_	185	_	_	_	185
應佔聯營公司之溢利	Share of profits of an associate	=	-	-	-	260	=	260
除所得税前溢利/ (虧損)	Profit/(loss) before tax	386,729	188,670	419,633	283,762	(70,941)	-	1,207,853
分部資產	Segment assets	22,188,952	21,359,202	42,586,735	25,597,546	644,281		112,376,716
於聯營公司之投資	Investment in an associate	-	-	-	-	28,484	-	28,484
未分類資產	Unallocated assets	=	=	=	-	3,376,477	=	3,376,477
資產總額	Total assets	22,188,952	21,359,202	42,586,735	25,597,546	4,049,242	-	115,781,677
分部負債 未分類負債	Segment liabilities Unallocated liabilities	17,453,654 -	30,215,094	33,585,986	14,698,752	1,123,684 8,834,653	- -	97,077,170 8,834,653
負債總額	Total liabilities	17,453,654	30,215,094	33,585,986	14,698,752	9,958,337	=	105,911,823
資本支出 折舊及攤銷費用	Capital expenditure Depreciation charges	895 1,035	19,344 14,592	1,695 1,324	329 40	85,541 51,257	-	107,804 68,248

#### 利息收入

#### **6 INTEREST INCOME**

		2006 千港元 HK\$'000	2005 千港元 HK\$'000
上市投資利息收入 非上市投資利息收入 商業票據和貸款利息收入 其他利息收入	Interest income on listed investments Interest income on unlisted investments Interest income on trade bills, loans and advances Other interest income	351,258 407,715 4,131,966 2,035,582	308,722 339,772 2,760,373 771,164
		6,926,521	4,180,031

截至二零零六年十二月三十一日止年度,其他利息收 入包括貸款減值損失之利息折扣轉回14,203,229港元 (二零零五年:9,188,442港元)。

Other interest income includes the amount of interest income on unwinding of discount on loan impairment losses of HK\$14,203,229 (2005: HK\$9,188,442) for the year ended 31 December 2006.

#### 其他營業收入

## OTHER OPERATING INCOME

		2006 千港元 HK\$'000	2005 千港元 HK\$'000
外滙交易收益淨額	Net gain from foreign exchange activities	128,578	199,361
持作買賣證券收益淨額	Net gain from trading securities	15,621	689
出售以公平價值經損益表入賬	Net gain on disposal of securities at fair value through		
證券之收益淨額	profit or loss	227	21,340
備供銷售證券虧損淨額	Net loss from available-for-sale securities	(28,940)	(56,968)
以公平價值經損益表入賬金融資產	Net loss from financial assets at fair value through profit		
之虧損淨額	or loss	(22,850)	(27,796)
以公平價值經損益表入賬金融	Net (loss)/gain from financial liabilities		
負債之(虧損)/收益淨額	at fair value through profit or loss	(60,032)	166,494
衍生金融工具收益/(虧損)淨額	Net gain/(loss) on derivative financial instruments	100,545	(9,991)
非上市投資證券之股息收入	Dividend income from unlisted investments in securities	2,619	3,228
其他	Others	46,713	18,065
		182,481	314,422

# Notes to the Accounts

#### 營業支出

#### **OPERATING EXPENSES**

		附註 Notes	2006 千港元 HK\$'000	2005 千港元 HK\$'000
員工支出 一薪金及其他支出 一遣散費 一退休金支出	Staff costs  - Salaries and other costs  - Redundancy payment  - Retirement benefit costs		494,359 401 29,225	462,895 425 28,850
			523,985	492,170
物業及設備支出(不包括折舊) 一物業租金 一其他	Premises and equipment expenses, excluding depreciation  – Rental of premises  – Others		97,449 75,896	92,822 71,209
			173,345	164,031
折舊支出 核數師酬金 行政費用 推廣費用 通訊費用 其他營業支出	Depreciation expenses Auditors' remuneration General administration expenses Business promotion expenses Communication expenses Other operating expenses	26, 27	80,976 3,564 27,907 28,127 32,910 74,545	68,248 3,611 31,383 24,874 30,853 75,055
-			945,359	890,225

#### 退休金支出

自損益表扣除之退休金支出指本集團根據職業退休金 計劃條例計劃及強積金計劃(「計劃1)須作出之供款。

根據計劃,本集團之員工在符合資格全數取得僱主供 款前退出計劃,本集團可沒收供款以扣減應付之供 款。年內已動用合共3,050,000港元(二零零五年: 4,307,000港元) 之沒收供款,於結算日尚餘166,000 港元(二零零五年:111,000港元)留作日後扣減供款 之用。

於結算日並無應付之計劃供款(二零零五年:無)。計 劃之資產由基金獨立持有與本集團之資產分開管理。

#### **RETIREMENT BENEFIT COSTS**

The retirement benefit scheme cost charged to the income statement represents contributions payable by the Group to the ORSO Scheme and the MPF Scheme (the "Schemes").

Under the Schemes, the Group's contributions are reduced by contributions forfeited by those employees who leave the Schemes prior to the contributions vesting fully. Forfeited contributions totalling HK\$3,050,000 (2005: HK\$4,307,000) were utilised during the year leaving HK\$166,000 (2005: HK\$111,000) available at the year-end to reduce future contributions.

No contributions were payable to the Schemes at the year-end (2005: Nil). The assets of the Schemes are held separately from those of the Group in independently administered funds.

#### 10 貸款減值損失

#### 10 IMPAIRMENT LOSSES ON LOANS AND ADVANCES

		2006 千港元 HK\$'000	2005 千港元 HK\$'000
貸款減值損失 支銷/(回撥) 一個別評估(附註22) 一組合評估(附註22)	Charge for/(write-back of) impairment losses on loans and advances – Individually assessed (Note 22) – Collectively assessed (Note 22)	113,186 18,985	97,066 (90,742)
		132,171	6,324
其中 一新增撥備 一撥回 一收回	Of which  – new allowances  – releases  – recoveries	240,908 (64,709) (44,028)	209,037 (186,146) (16,567)
於損益表支銷淨額	Net charge to the income statement	132,171	6,324

#### 11 出售/重估物業及設備之虧損淨額

#### 11 NET LOSS FROM DISPOSAL/REVERSAL OF **REVALUATION DEFICITS OF PROPERTY, PLANT** AND EQUIPMENT

		2006 千港元 HK\$'000	2005 千港元 HK\$'000
出售物業及設備之溢利/(虧損)	Net gain/(loss) on disposal of property, plant		
净額	and equipment	1,989	(986)
撥回物業重估虧絀	Reversal of revaluation deficits of premises of property,		
	plant and equipment	565	287
物業及設備減值損失	Impairment losses on property, plant and equipment	(2,569)	-
		(15)	(699)

# Notes to the Accounts

#### 12 税項

香港利得税乃根據本年度來自香港之估計應課税溢利 按税率17.5%(二零零五年:17.5%)計算。海外分行 及附屬公司按有關國家適用之現行税率計算。

於綜合損益表中支賬之税項如下:

#### 12 TAX

Hong Kong profits tax has been calculated at the rate of 17.5% (2005: 17.5%) on the estimated assessable profits arising in Hong Kong for the year. Tax for overseas branches and subsidiaries is charged at the appropriate current rates of tax ruling in the relevant countries.

The amount of tax charged to the consolidated income statement represents:

		2006 千港元 HK\$'000	2005 千港元 HK\$'000
本期税項-香港利得税準備 本年度税項 往年度撥備不足/(過剩)	Current tax – provision for Hong Kong Profits Tax Tax for the year Underprovision/(overprovision) in respect of prior years	269,322 8,365	180,689 (932)
		277,687	179,757
本期税項-海外 本年度税項 往年度撥備不足	Current tax – overseas Tax for the year Underprovision in respect of prior years	5,907 84,847	3,705 20,000
		90,754	23,705
因暫時差額產生及贖回之 遞延税項(附註32)	Deferred tax relating to the origination and reversal of temporary differences (Note 32)	(11,072)	23,790
		357,369	227,252

本集團有關除稅前溢利之稅項與假若採用香港之稅 率而計算之理論税額之差額如下:

The tax expense for the Group's profit before tax differs from the theoretical amount that would arise using the current tax rate is as follows:

		2006 千港元 HK\$'000	2005 千港元 HK\$'000
除税前溢利	Profit before tax	1,602,961	1,207,853
按税率17.5%(二零零五:17.5%) 計算之税項 不同國家税率之影響 無須課税之收入 不可扣税之支出 過往年度税項調整 使用過往年度税項虧損 分佔一間聯營公司税項	Calculated at a tax rate of 17.5% (2005: 17.5%) Effect of different tax rates in other countries Income not subject to tax Expenses not deductible for tax purposes Adjustments in respect of current tax of previous periods Utilisation of tax losses from previous years Share of tax of an associate	280,519 (1,210) (39,645) 27,700 93,212 (2,203) (1,004)	211,374 5,396 (10,660) 2,120 19,068 - (46)
税項支出	Tax charge	357,369	227,252

#### 13 董事及高層管理人員酬金

#### (a) 董事酬金

截至二零零六年十二月三十一日止年度之每位 董事之酬金如下:

#### 13 DIRECTORS' AND SENIOR MANAGEMENT'S **EMOLUMENTS**

#### (a) Directors' emoluments

The remuneration of every director for the year ended 31 December 2006 is set out below:

公積金供款

董事姓名	Name of director	袍金 Fees 千港元 HK\$'000	薪金及津貼 Salaries and allowances 千港元 HK\$'000	不定額花紅 Discretionary bonuses 千港元 HK\$'000	(附註9) Contribution to pension "Schemes" (as defined in note 9) 千港元 HK\$'000	合計 Total 千港元 HK\$'000
姜建清博士	Dr. Jiang Jianqing	190	-	-	-	190
王麗麗女士	Ms. Wang Lili	140	-	-	-	140
朱琦先生	Mr. Zhu Qi	-	2,300	1,400	212	3,912
陳愛平先生	Mr. Chen Aiping	90	-	-	-	90
黃遠輝先生	Mr. Wong Yuen Fai	-	3,952	500	291	4,743
張懿先生	Mr. Zhang Yi	-	1,690	1,100	156	2,946
Damis Jacobus Ziengs先生 王于漸教授,S.B.S.,	Mr. Damis Jacobus Ziengs Prof. Wong Yue Chim,	90	-	-	-	90
太平紳士*	Richard, S.B.S. J.P.*	220	-	-	-	220
徐耀華先生*	Mr. Tsui Yiu Wa, Alec*	220	-	-	-	220
袁金浩先生*	Mr. Yuen Kam Ho, George*	220	-	-	-	220
		1,170	7,942	3,000	659	12,771

#### 獨立非執行董事

截至二零零五年十二月三十一日止年度之每位 董事之酬金如下:

Independent non-executive directors

The remuneration of every director for the year ended 31 December 2005 is set out below:

董事姓名	Name of director	袍金 Fees 千港元 HK\$'000	薪金及津貼 Salaries and allowances 千港元 HK\$'000	不定額花紅 Discretionary bonuses 千港元 HK\$1000	公積金供款 (附註9) Contribution to pension "Schemes" (as defined in note 9) 千港元 HK\$*000	合計 Total 千港元 HK\$'000
姜建清博士	Dr. Jiang Jianging	190	_	_	_	190
王麗麗女士	Ms. Wang Lili	140	-	-	_	140
朱琦先生	Mr. Zhu Qi		2,300	1,200	212	3,712
陳愛平先生	Mr. Chen Aiping	90	_,,,,,	-,	=	90
黃遠輝先生	Mr. Wong Yuen Fai	_	3,860	200	283	4,343
張懿先生	Mr. Zhang Yi	_	1,690	900	156	2,746
Damis Jacobus Ziengs先生 王于漸教授, S.B.S.,	Mr. Damis Jacobus Ziengs Prof. Wong Yue Chim,	90	_	-	-	90
太平紳士*	Richard, S.B.S. J.P.*	190	_	_	_	190
徐耀華先生*	Mr. Tsui Yiu Wa, Alec*	190	_	_	_	190
袁金浩先生*	Mr. Yuen Kam Ho, George*	190	-	-	_	190
		1,080	7,850	2,300	651	11,881

獨立非執行董事

年內並無董事放棄或同意放棄任何酬金之安 排。

There was no arrangement under which any director waived or agreed to waive any remuneration during the year.

Independent non-executive directors

#### Notes to the Accounts

#### 13 董事及高層管理人員酬金(續)

#### (b) 五名最高薪酬人士

於年內本集團五名最高薪酬人士其中三名為董 事(二零零五年:三名),其酬金詳情已於上文 披露。其餘兩名(二零零五年:兩名)非董事之 人士於年內之酬金如下:

#### 13 DIRECTORS' AND SENIOR MANAGEMENT'S EMOLUMENTS (continued)

#### (b) Five highest paid individuals

The five individuals whose emoluments were the highest in the Group for the year include three directors (2005: three) whose emoluments are reflected in the analysis presented above. The emoluments payable to the remaining two (2005: two) individuals during the year are as follows:

		2006 千港元 HK\$'000	2005 千港元 HK\$'000
基本薪金、房屋津貼、 其他津貼及實物利益 花紅 公積金計劃供款	Basic salaries, housing allowances, other allowances and benefits in kind Bonuses Contributions to Schemes	4,244 1,600 435	3,680 1,000 407
		6,279	5,087

酬金之幅度如下:

The emoluments fall within the following bands:

		Number of	人數 Number of Individuals	
酬金幅度	Emolument bands	2006	2005	
2,000,001港元-2,500,000港元2,500,001港元-3,000,000港元3,000,001港元-3,500,000港元	HK\$2,000,001 to HK\$2,500,000 HK\$2,500,001 to HK\$3,000,000 HK\$3,000,001 to HK\$3,500,000	1	1 1	
3,500,001港元 - 4,000,000港元	HK\$3,500,001 to HK\$4,000,000	1	_	

#### 14 股東應佔溢利

計入本銀行賬目之本集團股東應佔溢利為 1,193,097,000港元(二零零五年:1,338,266,000 港元)指總溢利1,225,939,000港元(二零零五年: 956,070,000港元)加上外匯合約之公平值產生 之匯兑虧損32,842,000港元(二零零五年:盈利 382,196,000港元)。外匯合約乃就對沖海外附屬公 司之風險而訂立。本銀行之匯兑收益及海外附屬公司 之匯兑虧損於綜合損益表中對銷。

#### 14 PROFIT ATTRIBUTABLE TO EQUITY HOLDERS

The profit attributable to equity holders is dealt with in the accounts of the Bank to the extent of HK\$1,193,097,000 (2005: HK\$1,338,266,000), representing a gross profit of HK\$1,225,939,000 (2005: HK\$956,070,000) plus an exchange loss of HK\$32,842,000 (2005: a gain of HK\$382,196,000) arising from the fair value of foreign exchange contracts entered to hedge the exposure of a foreign subsidiary. The exchange gain of the Bank is offset by the exchange loss of the foreign subsidiary in the consolidated income statement.

## Notes to the Accounts

#### 15 每股盈利

#### 15 EARNINGS PER SHARE

每股基本盈利乃按本集團股東應佔溢利,除以年內已 發行普通股股份之加權平均數計算。

Basic earnings per share amounts are calculated by dividing the profit attributable to equity holders by the weighted average number of ordinary shares in issue during the year.

		2006	2005
本集團股東應佔溢利(千港元) 已發行普通股股份之加權	Profit attributable to equity holders (HK\$'000) Weighted average number of ordinary shares	1,245,592	980,601
平均數(千股) 每股基本盈利(每股港元)	in issue (thousands) Basic earnings per share (HK\$ per share)	1,121,259 1.11	1,076,479 0.91

由於截至二零零六年及二零零五年十二月三十一日止 年度並無具攤薄潛力之股份,每股基本盈利與攤薄盈 利之間並無差異。

There was no difference between basic and diluted earnings per share amounts as there were no potential dilutive shares outstanding during the years ended 31 December 2006 and 2005.

#### 16 股息

#### 16 DIVIDENDS

		2006 千港元 HK\$'000	2005 千港元 HK\$'000
中期股息每股普通股0.20港元 (二零零五年:0.18港元) 擬派末期股息每股普通股0.46港元	Interim, paid of HK\$0.20 (2005: HK\$0.18) per ordinary share Final, proposed of HK\$0.46 (2005: HK\$0.35)	224,252	201,827
(二零零五年:0.35港元)	per ordinary share	515,779	392,441
		740,031	594,268

附註:於二零零七年三月二十日會議上,董事宣派每股普通 股0.46港元之末期股息。有關擬派股息於該等賬目中 並非列作應付股息,惟將列作截至二零零七年十二月 三十一日止年度之保留盈餘分派。

Note: At a meeting held on 20 March 2007, the directors proposed a final dividend of HK\$0.46 per ordinary share. This proposed dividend is not reflected as dividend payable in these accounts, but will be reflected as an appropriation of retained earnings for the year ending 31 December 2007.

## 17 現金及短期資金

#### 17 CASH AND SHORT-TERM FUNDS

		本集團 Group		本銀行 Bank	
		2006 千港元 HK\$'000	2005 千港元 HK\$'000	2006 千港元 HK\$'000	2005 千港元 HK\$'000
庫存現金及銀行同業 與其他金融機構之結存 於一個月以內到期之 銀行同業及其他	Cash and balances with banks and other financial institutions (Note 38) Placements with banks and other financial institutions with	1,180,089	896,402	1,119,887	831,788
金融機構存款 庫券(包括外匯 基金票據)	maturity within one month Treasury bills (including Exchange Fund Bills)	44,315,023 1,986,645	23,454,667 966.169	43,806,481 1.986.645	23,090,987 966.169
		47,481,757	25,317,238	46,913,013	24,888,944

附註:

香港金融管理局發行之庫券(包括外匯基金票據)按香港會計準則第39號分類為持至到期證券。

Note:

Treasury bills (including Exchange Fund Bills) which are issued by the Hong Kong Monetary Authority represented held-to-maturity securities according to HKAS 39 categorisation.

#### 18 銀行同業存款及銀行及其他金融機構貸款

# 18 PLACEMENTS WITH BANKS AND ADVANCES TO BANKS AND OTHER FINANCIAL INSTITUTIONS

		本集團 Group		本銀行 Bank	
		2006 千港元 HK\$'000	· 2005 千港元 HK\$'000	2006 千港元 HK\$'000	2005 千港元 HK\$'000
於一到十二個月到期之 銀行同業及其他 金融機構存款	Placements with other banks and other financial institutions maturing between one and twelve months	5,015,135	2,364.951	5,779,578	2,364,951
銀行同業及其他金融機構貸款總額	Gross advances to banks and other financial institutions	-	104,694	-	104,694
		5,015,135	2,469,645	5,779,578	2,469,645

#### 商業票據 19

#### 19 TRADE BILLS

		本集團及本銀行 Group and Bank 2006 20 千港元 千港 HK\$'000 HK\$'0	
商業票據 減:商業票據減值 準備	Trade bills Less: Impairment allowances on trade bills	1,272,555	2,001,557
一個別評估(附註22) 一組合評估(附註22)	<ul><li>Individually assessed (Note 22)</li><li>Collectively assessed (Note 22)</li></ul>	(1,841) (3,645)	(3,402) (5,775)
		1,267,069	1,992,380

# 20 以公平價值經損益表入賬之金融資產(包括持作買賣用途證券)

#### 20 FINANCIAL ASSETS AT FAIR VALUE THROUGH PROFIT OR LOSS (INCLUDING TRADING SECURITIES)

		本集團及本銀行 Group and Bank	
		2006 千港元 HK\$'000	2005 千港元 HK\$'000
債券(列入持作買賣用途證券) 一在香港上市 一非上市	Debt securities (included in trading securities):  – listed in Hong Kong  – unlisted	100 13,768	98 149
股本證券: 一在香港上市	Equity Securities  – listed in Hong Kong	42,600	=
持作買賣用途證券總值	Total trading securities	56,468	247
以公平價值經損益表入賬之金融資產	Financial assets at fair value through profit or loss	1,704,349	1,690,010
以公平價值經損益表入賬之金融 資產總額(包括持作買賣用途證券)	Total financial assets at fair value through profit or loss (including trading securities)	1,760,817	1,690,257
上市證券市值	Market value of listed securities	869,264	1,146,573
以公平價值經損益表入賬之金融資產 (包括持作買賣用途證券)包括: 所持存款證 其他債券 股本證券	Included within financial assets at fair value through profit or loss (including trading securities) are: Certificates of deposit held Other debt securities Equity securities	99,704 1,618,513 42,600	385,526 1,304,731 -
		1,760,817	1,690,257
以公平價值經損益表入賬之金融資產 (包括持作買賣用途證券) 按發行人類別如下: 一中央政府及中央銀行 一公營機構	Financial assets at fair value through profit or loss (including trading securities) are analysed by categories of issuers as follows:  - Central governments and central banks - Public sector entities	208,116 211,099	211,652 200,398
一 公 宮 機構 一 銀行及其他金融機構 一企業	Banks and other financial institutions     Corporate entities	525,721 815,881	483,509 794,698
		1,760,817	1,690,257

## 21 衍生金融工具

#### 21 DERIVATIVE FINANCIAL INSTRUMENTS

於二零零六年十二月三十一日 At 31 December 2006		合約/名義金額 Contractual/ notional amount 千港元 HK\$'000	本集團及本銀行 Group and Bank 公平值 資產 Fair value assets 千港元 HK\$'000	公平值 負債 Fair value liabilities 千港元 HK\$'000
1) 持作買賣用途之衍生工具 a) 外匯衍生工具 一貨幣遠期/換期買賣 一場外貨幣期權買賣	Derivatives held for trading     Foreign exchange derivatives     Currency forwards     OTC currency options brought and sold	78,090,202 10,926,410	275,436 20,773	(278,276) (19,724)
場外衍生工具總額	Total foreign exchange derivatives		296,209	(298,000)
b) 利率衍生工具 一利率掉期 一場外利率期權 一其他利率合約	<ul><li>b) Interest rate derivatives</li><li>– Interest rate swaps</li><li>– OTC interest rate options</li><li>– Other interest rate contracts</li></ul>	25,819,500 7,229,572 905,561	366,340 3,294 1,222	(453,771) (3,341) (474)
場外衍生工具總額	Total interest rate derivatives		370,856	(457,586)
c) 股本衍生工具 一股本期權	c) Equity derivatives  – Equity options	74,678	292	(292)
持作買賣用途衍生工具資產/ (負債)總額	Total derivative assets/(liabilities) held for trading		667,357	(755,878)
2) 持作對沖用途衍生工具 a) 指定為公平值對沖之衍生工具 -利率掉期	Derivatives held of hedging     Derivatives designated as fair value hedges     Interest rate swaps	2,423,452	45,845	(17,238)
持作對沖用途之衍生工具 資產/(負債)總額	Total derivative assets/(liabilities) held for hedging		45,845	(17,238)
已確認衍生工具金融資產/ (負債)總額	Total recognised derivative assets/(liabilities)		713,202	(773,116)

## 21 衍生金融工具(續)

#### 21 DERIVATIVE FINANCIAL INSTRUMENTS (continued)

於二零零五年十二月三十一日 At 31 December 2005		合約/名義金額 Contractual/ notional amount 千港元 HK\$'000	重報 Restated 本集團及本銀行 Group and Bank 公平值 資產 Fair value assets 千港元 HK\$'000	公平值 負債 Fair value liabilities 千港元 HK\$'000
1) 持作買賣用途之衍生工具 a) 外匯衍生工具 一貨幣遠期/換期買賣 一場外貨幣期權買賣	Derivatives held for trading     Foreign exchange derivatives     Currency forwards     OTC currency options brought and sold	24,879,928 3,310,175	56,683 7,816	(35,531) (7,143)
場外衍生工具總額	Total foreign exchange derivatives	-	64,499	(42,674)
b) 利率衍生工具 一利率掉期 一場外利率期權 一其他利率合約	<ul><li>b) Interest rate derivatives</li><li>– Interest rate swaps</li><li>– OTC interest rate options</li><li>– Other interest rate contracts</li></ul>	26,413,818 8,374,692 600,000	479,742 2,857 3,983	(641,187) (3,007) (762)
場外衍生工具總額	Total interest rate derivatives		486,582	(644,956)
c) 股本衍生工具 一股本期權	c) Equity derivatives  – Equity options	71,010	532	(533)
持作買賣用途衍生工具資產/ (負債)總額	Total derivative assets/(liabilities) held for trading		551,613	(688,163)
2) 持作對沖用途衍生工具 a) 指定為公平值對沖之衍生工具 一利率掉期 一交叉貨幣利率掉期	Derivatives held of hedging     Derivatives designated as fair value hedges     Interest rate swaps     Cross currency interest rate swaps	2,711,327 32,653	58,224 -	(33,983) (773)
持作對沖用途之衍生工具 資產/(負債)總額	Total derivative assets/(liabilities) held for hedging	-	58,224	(34,756)
已確認衍生工具金融資產/(負債)總額	Total recognised derivative assets/(liabilities)	-	609,837	(722,919)

#### 21 衍生金融工具(續)

外滙合約

利率合約

其他合約

資產負債表外金融工具的合約或名義金額僅為資產負 債表日業務額的指標,與其所涉及的潛在風險無大關 連。

#### 21 DERIVATIVE FINANCIAL INSTRUMENTS (continued)

The contractual or notional amounts of off-balance sheet instruments provide only an indication of the volume of business outstanding at the balance sheet date and bear little relation to the underlying risks of the exposures.

**本佳園又本紀**仁

	平集團及平城行				
		Group	and Bank		
	2006	6	2005		
		信貸風險		信貸風險	
		加權金額		加權金額	
	重置成本	Credit risk	重置成本	Credit risk	
	Replacement	weighted	Replacement	weighted	
	cost	amount	cost	amount	
	千港元	千港元	千港元	千港元	
	HK\$'000	HK\$'000	HK\$'000	HK\$'000	
Exchange rate contracts	287,355	231,022	111,974	75,752	•
Interest rate contracts	412,987	117,870	537,187	149.296	
	•	117,870	,	149,290	
Other contracts	292	_	533		_
	700,634	348,892	649,694	225,048	

上述資產負債表外風險項目之重置成本及加權平均信 貸風險之數額並未計入雙邊淨額結算安排。

The replacement costs and credit risk weighted amounts of the offbalance sheet exposures do not take into account the effects of bilateral netting arrangement.

#### 22 客戶貸款

佔客戶貸款總額之

百分比

#### 22 LOANS AND ADVANCES TO CUSTOMERS

		本集團 Group		本銀行 Bank	
		2006 千港元 HKS'000	2005 千港元 HKS'000	2006 千港元 HKS'000	2005 千港元 HKS'000
客戶貸款 應計利息 一個別減值	Advances to customers Accrued interest  – Individual impairment	74,481,405 326,433	68,299,287 321,200	73,473,370 320,228	67,158,009 312,379
準備	allowances	(199,271)	(264,016)	(199,271)	(181,902)
-組合減值 準備	<ul> <li>Collective impairment allowances</li> </ul>	(227,880)	(203,808)	(210,320)	(193,197)
客戶貸款	Loans and advances to customers	74,380,687	68,152,663	73,384,007	67,095,289
		本身 Gro		本銀 Bar	
		2006 千港元 HKS'000	2005 千港元 HKS'000	2006 千港元 HKS'000	2005 千港元 HKS'000
減值貸款分析如下: 商業票據 客戶貸款	Impaired loans are analysed as follows: Trade bills Loans and advances to customers	2,982 895,407	3,304 657,772	2,982 895,407	3,304 575,670
		898,389	661,076	898,389	578,974
		本身 Gro	oup	本銀 Bar	nk
		2006 千港元 HKS'000	2005 千港元 HKS'000	2006 千港元 HKS'000	2005 千港元 HKS'000
減值貸款總額(i) 個別減值準備	Gross impaired loans (i) Impairment allowances made in respect	898,389	661,076	898,389	578,974
四川州州田一田	of such loans	201,112	267,418	201,112	185,304

1.2%

註(i) 減值貸款是因於首次確認資產後出現一件或多件對 可以可靠估計未來現金流量有影響之事件(「虧損事 件」),而導致個別出現客觀減值證據而須個別評估的 貸款。

As a percentage of

total loans and advances

於二零零六年十二月三十一日,本集團貸予銀行同業 及其他金融機構的款項中,沒有減值貸款,亦沒有就 該等貸款提供減值準備(二零零五:零)。

Note(i) Impaired loans are defined as those loans having objective evidence of impairment as a result of one or more events that occurred after the initial recognition of the asset ("loss event") and that loss event has an impact on the estimated future cash flows of the loans that can reliably estimated.

0.9%

1.2%

0.8%

There were no impaired advances to banks and other financial institutions as at 31 December 2006 nor were there any individual impairment allowances made for them on that date (2005: Nil).

## 22 客戶貸款(續)

## 22 LOANS AND ADVANCES TO CUSTOMERS (continued)

本集團	Group	個別評估 Individual assessment 千港元 HK\$'000	2006 組合評估 Collective assessment 千港元 HK\$'000	總額 Total 千港元 HK\$'000
貸款減值準備變動	Movement in impairment allowances on loans and advances			
於二零零六年一月一日餘額 轉撥自收購 中國工商銀行香港分行 減值損失(附註10) 撤銷不能收回之貸款 收回過往年度已	Balance at 1 January 2006 Transferred from acquisition of ICBC, Hong Kong Branch Impairment losses (Note 10) Loans written off as uncollectible Recoveries of advances written off in	267,418 514 113,186 (224,034)	209,583 2,948 18,985 -	3,462 132,171 (224,034)
撇銷貸款 匯率及其他調整	previous years Exchange and other adjustments	44,028 -	- 9	44,028 9
於二零零六年十二月三十一日	At 31 December 2006	201,112	231,525	432,637
扣除自: 商業票據(附註19) 客戶貸款	Deducted from: Trade bills (Note 19) Loans and advances to customers	1,841 199,271	3,645 227,880	5,486 427,151
		201,112	231,525	432,637
本集團	Group	個別評估 Individual assessment 千港元 HK\$'000	2005 組合評估 Collective assessment 千港元 HK\$'000	總額 Total 千港元 HK\$'000
貸款減值準備變動	Movement in impairment allowances on loans and advances			
於二零零五年一月一日餘額 轉撥自收購附屬公司 減值損失(附註10) 出售貸款收益 撤銷不能收回之貸款 收回過往年度已	Balance at 1 January 2005 Transferred from acquisition of a subsidiary Impairment losses (Note 10) Gain on disposal of loans Loans written off as uncollectible Recoveries of advances written off in	302,239 - 97,066 - (148,454)	301,751 7,822 (90,742) (6,162)	603,990 7,822 6,324 (6,162) (148,454)
撇銷貸款	previous years	16,567	_	16,567
匯率及其他調整	Exchange and other adjustments		(3,086)	(3,086)
於二零零五年十二月三十一日	At 31 December 2005	267,418	209,583	477,001
扣除自: 商業票據(附註19) 客戶貸款	Deducted from: Trade bills (Note 19) Loans and advances to customers	3,402 264,016	5,775 203,808	9,177 467,824
		267,418	209,583	477,001

## 22 客戶貸款(續)

## 22 LOANS AND ADVANCES TO CUSTOMERS (continued)

本銀行	Bank	個別評估 Individual assessment 千港元 HK\$'000	2006 組合評估 Collective assessment 千港元 HK\$'000	總額 Total 千港元 HK\$'000
貸款減值準備變動	Movement in impairment allowances on loans and advances			
於二零零六年一月一日餘額 轉撥自收購 中國工商銀行香港分行 減值損失 撤銷不可收回貸款 收回過往年度撇銷貸款	Balance at 1 January 2006 Transferred from acquisition of ICBC, Hong Kong Branch Impairment losses Loans written off as uncollectible Recoveries of advances written off in	185,304 514 128,147 (142,708)	198,972 2,948 12,045 -	384,276 3,462 140,192 (142,708)
	previous years	29,855		29,855
於二零零六年十二月三十一日	At 31 December 2006	201,112	213,965	415,077
扣除自: 商業票據(附註 19) 客戶貸款	Deducted from: Trade bills (Note 19) Loans and advances to customers	1,841 199,271	3,645 210,320	5,486 409,591
		201,112	213,965	415,077
本銀行	Bank	個別評估 Individual assessment 千港元 HK\$'000	2005 組合評估 Collective assessment 千港元 HK\$'000	總額 Total 千港元 HK\$'000
貸款減值準備變動	Movement in impairment allowances on loans and advances			
於二零零五年一月一日餘額 因與華比銀行香港分行 合併之增添 減值損失 出售貸款收益 撤銷不可收回貸款 收回過往年度撇銷貸款	Balance at 1 January 2005 Additions through merger with Belgian Bank, Hong Kong Branch Impairment losses Gain on disposal of loans Loans written off as uncollectible Recoveries of advances written off in previous years	98,357 66,677 107,131 - (101,062) 14,201	179,647 96,418 (70,931) (6,162)	278,004 163,095 36,200 (6,162) (101,062) 14,201
於二零零五年十二月三十一日	At 31 December 2005	185,304	198,972	384,276
扣除自: 商業票據(附註 19) 客戶貸款	Deducted from: Trade bills (Note 19) Loans and advances to customers	3,402 181,902 185,304	5,775 193,197 198,972	9,177 375,099 384,276
		100,004	130,372	

#### 23 備供銷售證券

#### 23 AVAILABLE-FOR-SALE SECURITIES

		·	本集團 Group	
		2006 千港元 HK\$'000	2005 千港元 HK\$'000	
債券: -於香港上市 -於香港以外地區上市 -非上市	Debt securities:  – listed in Hong Kong  – listed outside Hong Kong  – unlisted	650,589 4,084,988 5,270,060	607,010 4,456,407 4,561,334	
		10,005,637	9,624,751	
股本證券: 一於香港上市 一非上市	Equity securities:  - listed in Hong Kong  - unlisted	949,303 97,378	415,684 97,376	
		1,046,681	513,060	
 備供銷售證券總額	Total available-for-sale securities	11,052,318	10,137,811	
上市證券之市值	Market value of listed securities	5,684,880	5,479,103	
債券包括: 一所持有之存款證 一其他債券	Included within debt securities are:  - Certificates of deposit held  - Other debt securities	439,225 9,566,412	3,186,907 6,437,844	
		10,005,637	9,624,751	
備供銷售證券按發行人類別 分析如下: 一中央政府及中央銀行 一公營機構 一銀行同業及其他金融機構 一企業 一其他	Available-for-sale securities are analysed by category of issuers as follows:  - Central governments and central banks  - Public sector entities  - Banks and other financial institutions  - Corporate entities  - Others	405,059 739,595 3,884,102 6,022,069 1,493	406,779 564,497 3,575,785 5,589,199 1,551	
		11,052,318	10,137,811	

## 23 備供銷售證券(續)

#### 23 AVAILABLE-FOR-SALE SECURITIES (continued)

			銀行 ank
		2006 千港元 HK\$'000	2005 千港元 HK\$'000
债券: -於香港上市 -於香港以外地區上市 -非上市	Debt securities:  – listed in Hong Kong  – listed outside Hong Kong  – unlisted	650,589 4,084,988 5,269,351	607,010 4,456,407 4,560,579
		10,004,928	9,623,996
股本證券: 一於香港上市 一非上市	Equity securities:  - listed in Hong Kong  - unlisted	949,303 97,378	415,684 97,376
		1,046,681	513,060
備供銷售證券總額	Total available-for-sale securities	11,051,609	10,137,056
上市證券之市值	Market value of listed securities	5,684,880	5,479,103
债券包括: 一所持有之存款證 一其他債券	Included within debt securities are:  - Certificates of deposit held  - Other debt securities	439,225 9,565,703	3,186,907 6,437,089
		10,004,928	9,623,996
備供銷售證券按發行人類別 分析如下: 一中央政府及中央銀行 一公營機構 一銀行同業及其他金融機構 一企業 一其他	Available-for-sale securities are analysed by category of issuers as follows:  - Central governments and central banks  - Public sector entities  - Banks and other financial institutions  - Corporate entities  - Others	405,059 739,595 3,884,090 6,022,069 796	406,779 564,497 3,575,785 5,589,199 796
		11,051,609	10,137,056

#### 24 持至到期證券

#### 24 HELD-TO-MATURITY SECURITIES

		本集團 Group		本銀 Bai	
		2006 千港元 HK\$'000	2005 千港元 HK\$'000	2006 千港元 HK\$'000	2005 千港元 HK\$'000
債券: 一於香港以外地區上市 一非上市證券	Debt securities:  - Listed outside Hong Kong  - Unlisted	666,950 1,485,043	836,232 2,245,267	666,950 1,485,043	836,232 2,246,536
		2,151,993	3,081,499	2,151,993	3,082,768
減值準備	Less: Impairment allowances	(5,666)	_	(5,666)	_
持至到期證券總額	Total held-to-maturity securities	2,146,327	3,081,499	2,146,327	3,082,768
上市證券之市值	Market value of listed securities	668,878	837,923	668,878	837,923
債券包括: 所持之存款證 其他債券	Included within debt securities are: Certificates of deposit held Other debt securities	232,666 1,913,661	1,327,971 1,753,528	232,666 1,913,661	1,327,971 1,754,797
		2,146,327	3,081,499	2,146,327	3,082,768
持至到期之證券按發行者 之分析如下: 一中央政府及	Held-to-maturity securities are analysed by category of issuers as follows:  – Central governments and				
中央銀行 一公營機構 一銀行同業及其他 金融機構 一企業	central banks  - Public sector entities  - Banks and other financial institutions  - Corporate entities	165,791 180,439 907,262 892,835	263,523 254,002 1,675,994 887,980	165,791 180,439 907,262 892,835	263,523 254,002 1,675,994 889,249
		2,146,327	3,081,499	2,146,327	3,082,768

# Notes to the Accounts

#### 25 聯營公司投資

#### **25 INVESTMENT IN AN ASSOCIATE**

				集團 oup
		7	2006 F港元 §'000	2005 千港元 HK\$'000
應佔淨資產	Share of net assets	34	1,485	28,484
				银行 ank
		7	<b>2006</b> f港元 §'000	2005 千港元 HK\$'000
投資按成本列值,非上市股份	Investment at cost, unlisted shares	14	1,508	14,508

本集團於其主要聯營公司之權益,該些聯營公司為非 上市,如下:

The Group's interest in its principal associate, which is unlisted, is as follows:

名稱 Name	註冊成立地點 Place of incorporation	資產 Assets 千港元 HK\$'000	負債 Liabilities 千港元 HK\$'000	收入 Revenues 千港元 HK\$'000	溢利 Profit 千港元 HK\$'000	持有權益 百分比 % Interest held
2006 中國平安保險(香港)有限公司 China Ping An Insurance (Hong Kong) Company Limited	香港 Hong Kong	47,675	13,190	10,743	5,739	25
2005 中國平安保險(香港)有限公司 China Ping An Insurance (Hong Kong) Company Limited	香港 Hong Kong	39,541	11,057	4,401	260	25

中國平安保險(香港)有限公司在香港從事一般保險業 務。本集團擁有200,000股每股100港元之普通股。

China Ping An Insurance (Hong Kong) Company Limited engages in general insurance business in Hong Kong. The Group held 200,000 ordinary shares of HK\$100 each.

## 26 無形資產

#### **26 INTANGIBLE ASSETS**

本集團	Group	商譽 Goodwill 千港元 HK\$'000	電腦軟件 Computer software 千港元 HK\$'000	交易權 Trading rights 千港元 HK\$'000	合計 Total 千港元 HK\$'000
成本值或賬面淨值	Cost or net carrying amount				
於二零零六年一月一日 添置(附註(i)及(iii)) 出售	At 1 January 2006 Additions (Notes (i) and (iii)) Disposal	937,906 15,266 -	183,885 1,570 (1,911)	1,895 - -	1,123,686 16,836 (1,911)
於二零零六年十二月三十一日	At 31 December 2006	953,172	183,544	1,895	1,138,611
累積折舊	Accumulated amortisation				
於二零零六年一月一日 年內攤銷	At 1 January 2006 Charge for the year	_ _	42,832 45,006	- -	42,832 45,006
於二零零六年十二月三十一日	At 31 December 2006	-	87,838	-	87,838
<del></del> 賬面淨值	Net book value				
於二零零六年十二月三十一日	At 31 December 2006	953,172	95,706	1,895	1,050,773
本集團	Group	商譽 Goodwill 千港元 HK\$'000	電腦軟件 Computer software 千港元 HK\$'000	交易權 Trading rights 千港元 HK\$'000	合計 Total 千港元 HK\$'000
成本值或賬面淨值	Cost or net carrying amount				
於二零零五年一月一日 添置(附註(i), (ii)及(iii))	At 1 January 2005 Additions (Notes (i), (ii) and (iii))	870,514 67,392	129,235 54,650	1,895 -	1,001,644 122,042
於二零零五年十二月三十一日	At 31 December 2005	937,906	183,885	1,895	1,123,686
累積折舊	Accumulated amortisation				
於二零零五年一月一日 年內攤銷	At 1 January 2005 Charge for the year	- -	3,590 39,242	- -	3,590 39,242
於二零零五年十二月三十一日	At 31 December 2005	-	42,832	-	42,832
賬面淨值	Net book value				

## 26 無形資產(續)

#### 26 INTANGIBLE ASSETS (continued)

		商譽 Goodwill 千港元	電腦軟件 Computer software 千港元	合計 Total 千港元
本銀行	Bank	HK\$'000	HK\$'000	HK\$'000
成本值或賬面淨值	Cost or net carrying amount			
於二零零六年一月一日 添置(附註(i)) 出售	At 1 January 2006 Additions (Note (i)) Disposal	615,669 - -	183,885 1,529 (1,911)	799,554 1,529 (1,911)
於二零零六年十二月三十一日	At 31 December 2006	615,669	183,503	799,172
累積攤銷	Accumulated amortisation			
於二零零六年一月一日 年內攤銷	At 1 January 2006 Charge for the year	- -	42,832 45,005	42,832 45,005
於二零零六年十二月三十一日	At 31 December 2006	-	87,837	87,837
	Net book value			
於二零零六年十二月三十一日	At 31 December 2006	615,669	95,666	711,335
本銀行	Bank	商譽 Goodwill 千港元 HK\$'000	電腦軟件 Computer software 千港元 HK\$'000	合計 Total 千港元 HK\$'000
成本值或賬面淨值	Cost or net carrying amount			
於二零零五年一月一日 因與華比銀行香港分行合併 之增添 添置(附註(i))	At 1 January 2005 Additions through merger with Belgain Bank, Hong Kong Branch Additions (Note (i))	585,715 29,954 –	129,235 - 54,650	714,950 29,954 54,650
於二零零五年十二月三十一日	At 31 December 2005	615,669	183,885	799,554
 累積攤銷	Accumulated amortisation			
於二零零五年一月一日 年內攤銷	At 1 January 2005 Charge for the year	- -	3,590 39,242	3,590 39,242
於二零零五年十二月三十一日	At 31 December 2005	-	42,832	42,832
	Net book value			
於二零零五年十二月三十一日	At 31 December 2005	615,669	141,053	756,722

### Notes to the Accounts

#### 26 無形資產(續)

#### 附註:

- 綜合業務網絡系統於二零零五年十月進行升級,直 接成本包括軟件開發顧問費及僱員成本,並確認為截 至二零零六年十二月三十一日及二零零五年十二月 三十一日之無形資產。
- 於二零零五年八月十二日,本集團已完成收購華商銀 行。收購成本超出華商銀行於收購日期之淨資產公平 值之超出部分於綜合資產負債表內確認為商譽。
- (iii) 於收購華比銀行之買賣協議第7.13節,當中協定買方 (本銀行)須向賣方(富通銀行)支付於税務契據生效期 間華比銀行之債項之債務人所付款額與買方所付金額 之差額。税務契據第2.1.2條訂明賣方將向買方支付於 完成日期或之前所賺取、應計或收取之收入、溢利或 收益所產生之税務負債。商譽為華比銀行之債項支付 之 余額,與根據稅務契據收取之余額之間之差額。
- 包含商譽的現金生產單位之減值測試 本集團按業務分部分配商譽予可辦別的現金生產單位 如下:

#### 26 INTANGIBLE ASSETS (continued)

#### Notes:

- (i) The Core banking system was upgraded in October 2005 with direct costs including software development consultancy fees and employee costs recognised as intangible asset as at 31 December 2006 and 2005 respectively.
- The Group has completed the acquisition of Chinese Mercantile Bank on 12 August 2005. The excess of the acquisition cost over the fair value of the net assets of Chinese Mercantile Bank at the date of acquisition is recognised as goodwill on the consolidated balance sheet.
- In the sale and purchase agreement of the acquisition of Belgian Bank, Hong Kong Branch section 7.13, it was agreed that the purchaser (our bank) shall pay to the seller (Fortis Bank) the difference between the payment by the debtor of Belgian Bank's debt and the amount paid by purchaser during the period while the tax deed is in effect. The clause 2.1.2 of the tax deed stipulated that the seller will pay to the purchaser the tax liability which has arisen in respect of income, profits or gains earned, accrued or received on or before the completion date. The goodwill represents the difference between amount paid on Belgian Bank's debts and the amount received from tax
- Impairment tests for cash-generating units containing goodwill Goodwill is allocated to the Group's cash-generating units (CGU) identified according to business segment as follows:

		2006 千港元 HK\$'000	2005 千港元 HK\$'000
企業銀行 商業銀行 零售銀行 其他	Corporate Banking Commercial Banking Retail Banking Others	585,715 201,682 124,611 41,164	585,715 192,836 118,191 41,164
		953,172	937,906

現金生產單位的可收回金額則根據使用價值計算。 計算方法按照管理層已核准的5年財務預算的現金流 估計。超過5年期間的現金流按下述的估計利率作推 斷。增長率不可超過該現金生產單位所經營業務的長 期平均增長率。

用於計算使用價值的折扣率為10%至20%(二零零 五年:10%)及長期增長率為14%(二零零五年: 13%)。

管理層根據過往及預計市場發展以決定預算財務表 現。加權平均增長率與行業的預測是一致的。

The recoverable amount of the CGU is determined based on value-inuse calculations. These calculations use cash flow projections based on financial budgets approved by management covering a five-year period. Cash flows beyond the five-year period are extrapolated using the estimate rates stated below. The growth rate does not exceed the long-term average growth rate for the business in which the CGU operates.

The discount rates used for value-in-use calculations are ranging from 10% to 20% (2005: 10%) and the long-term growth rate is 14% (2005: 13%).

Management determined the budgeted financial performance based on the past performance and its expectation for market development. The weighted average growth rates used are consistent with the forecasts in the industry.

## 27 物業及設備

## 27 PROPERTY, PLANT AND EQUIPMENT

本集團 Group

		銀行物業 Bank premises and properties 千港元 HK\$'000	租賃物業裝修 Leasehold improvements 千港元 HK\$'000	<b>傢俬及設備</b> Furniture and equipment 千港元 HK\$'000	總計 Total 千港元 HK\$'000
成本值或估值	Cost or valuation				
於二零零六年一月一日 重新分類 自中國工商銀行香港分行收購	At 1 January 2006 Reclassification Acquired from	138,236 -	144,613 5,356	219,014 -	501,863 5,356
添置 重估(附註 i) 出售	ICBC, Hong Kong Branch Additions Revaluation (Note (i)) Disposals	- 9,941 (3,692)	1,103 40,411 - (22,056)	6,075 24,945 – (16,214)	7,178 65,356 9,941 (41,962)
匯率及其他調整	Exchange and other adjustments	260	(2)	21	279
於二零零六年十二月三十一日	At 31 December 2006	144,745	169,425	233,841	548,011
累積折舊及減值	Accumulated depreciation and impairment				
於二零零六年一月一日 自中國工商銀行香港分行收購 年內扣除 出售 匯率及其他調整	At 1 January 2006 Acquired from ICBC, Hong Kong Branch Charge for the year Disposals Exchange and other adjustments	34,195 - 7,100 (383) 94	88,233 1,103 13,273 (18,789)	3,892 15,597 (13,830) 16	290,521 4,995 35,970 (33,002) 110
於二零零六年十二月三十一日	At 31 December 2006	41,006	83,820	173,768	298,594
 賬面淨值	Net book value				
於二零零六年十二月三十一日	At 31 December 2006	103,739	85,605	60,073	249,417
上述資產成本或估值 分析如下:	The analysis of cost or valuation of the above assets is as follows:				
於二零零六年十二月三十一日 按成本計 按二零零六年十二月之	At 31 December 2006 At cost At professional valuation in	-	169,425	233,841	403,266
專業估值	December 2006	144,745	-	-	144,745
		144,745	169,425	233,841	548,011

#### 27 物業及設備(續)

## 27 PROPERTY, PLANT AND EQUIPMENT (continued)

		銀行房產及物業 Bank premises and properties 千港元 HK\$'000	租賃物業裝修 Leasehold improvements 千港元 HK\$'000	家俬及設備 Furniture and equipment 千港元 HK\$'000	總計 Total 千港元 HK\$'000
成本值或估值	Cost or valuation				
於二零零五年一月一日 重新分類 自附屬公司收購 添置 重估 出售	At 1 January 2005 Reclassification Acquired from a subsidiary Additions Revaluation Disposals	248,200 (229,277) 98,810 - 26,186 (5,683)	115,206 - - 39,381 - (9,974)	213,084 - 8,490 21,095 - (23,655)	576,490 (229,277) 107,300 60,476 26,186 (39,312)
於二零零五年十二月三十一日	At 31 December 2005	138,236	144,613	219,014	501,863
累積折舊及減值	Accumulated depreciation and impairment				
於二零零五年一月一日 自附屬公司收購 年內扣除 出售	At 1 January 2005 Acquired from a subsidiary Charge for the year Disposals	35,131 2,481 (3,417)	86,266 - 11,962 (9,995)	168,096 7,737 14,563 (22,303)	254,362 42,868 29,006 (35,715)
於二零零五年十二月三十一日	At 31 December 2005	34,195	88,233	168,093	290,521
	Net book value				
於二零零五年十二月三十一日	At 31 December 2005	104,041	56,380	50,921	211,342
上述資產成本或估值 分析如下:	The analysis of cost or valuation of the above assets is as follows:	е			
於二零零五年十二月三十一日 按成本計 按二零零五年十二月之 專業估值	At 31 December 2005 At cost At professional valuation in December 2005	- 138,236	144,613	219,014	363,627 138,236
		138,236	144,613	219,014	501,863

## 27 物業及設備(續)

## 27 PROPERTY, PLANT AND EQUIPMENT (continued)

本銀行

		銀行物業 Bank premises and properties 千港元 HK\$'000	租賃物業裝修 Leasehold improvements 千港元 HK\$'000	<b>傢俬及設備</b> Furniture and equipment 千港元 HK\$'000	總計 Total 千港元 HK\$'000
成本值或估值	Cost or valuation				
於二零零六年一月一日 自中國工商銀行香港分行收購 添置 重估(附註i) 出售 匯率及其他調整	Acquired from ICBC, Hong Kong Branch Additions 附註i) Revaluation (Note (i)) Disposals		144,613 1,103 37,217 - (22,056) (2)	213,414 6,075 24,327 - (15,747) 2	377,522 7,178 61,544 1,254 (41,495)
於二零零六年十二月三十一日	於二零零六年十二月三十一日 At 31 December 2006		160,875	228,071	406,003
累積折舊及減值	Accumulated depreciation and impairment				
於二零零六年一月一日 自中國工商銀行香港分行收購 年內扣除 出售 匯率及其他調整			88,233 1,103 11,833 (18,789)	163,857 3,892 15,338 (13,382) 2	252,975 4,995 28,004 (32,554) 2
於二零零六年十二月三十一日	At 31 December 2006	1,335	82,380	169,707	253,422
 賬面淨值	Net book value				
於二零零六年十二月三十一日	At 31 December 2006	15,722	78,495	58,364	152,581
上述資產成本或估值 分析如下:	The analysis of cost or valuation of the above assets is as follows:				
於二零零六年十二月三十一日 按成本計 按二零零六年十二月之	At 31 December 2006 At cost At professional valuation in	-	160,875	228,071	388,946
專業估值 	December 2006	17,057	-	-	17,057
		17,057	160,875	228,071	406,003

Bank

## 27 物業及設備(續)

## 27 PROPERTY, PLANT AND EQUIPMENT (continued)

本銀行 Bank

		銀行物業 Bank premises and properties 千港元 HK\$'000	租賃物業裝修 Leasehold improvements 千港元 HK\$'000	傢俬及設備 Furniture and equipment 千港元 HK\$'000	總計 Total 千港元 HK\$'000
成本值或估值	Cost or valuation				
於二零零五年一月一日 重新分類 因與華比銀行香港分行合併	At 1 January 2005 Reclassification Additions through merger with	248,200 (229,277)	80,211	127,671 –	456,082 (229,277)
之增添 添置	Belgian Bank, Hong Kong Branch Additions	- - -	34,995 39,381	85,066 20,189	120,061 59,570
重估 出售	Revaluation Disposals	572 -	(9,974)	(19,512)	572 (29,486)
於二零零五年十二月三十一日	At 31 December 2005	19,495	144,613	213,414	377,522
累積折舊及減值	Accumulated depreciation and impairment				
於二零零五年一月一日 因與華比銀行香港分行合併	At 1 January 2005 Additions through merger with	-	62,489	92,291	154,780
之增添 年內扣除 出售	Belgian Bank, Hong Kong Branch Charge for the year Disposals	885 -	23,777 11,962 (9,995)	75,458 14,525 (18,417)	99,235 27,372 (28,412)
於二零零五年十二月三十一日	At 31 December 2005	885	88,233	163,857	252,975
<b>賬面淨值</b>	Net book value				
於二零零五年十二月三十一日	At 31 December 2005	18,610	56,380	49,557	124,547
上述資產成本或估值 分析如下:	The analysis of cost or valuation of the above assets is as follows:				
於二零零五年十二月三十一日 按成本計 按二零零五年十二月之	At 31 December 2005 At cost At professional valuation in	-	144,613	213,414	358,027
按─◆◆#+↑─月と 專業估值	December 2005	19,495	-	-	19,495
		19,495	144,613	213,414	377,522

## Notes to the Accounts

#### 27 物業及設備(續)

#### 附註:

銀行物業於二零零六年十二月三十一日根據由獨立專 業估值師 A.G. Wilkinson & Associates 所作出之公開市 場估值進行重估。附屬公司之房產已於二零零六年 十二月三十一日根據由獨立中國註冊資產評估師深圳 南方民和會計師事務所有限責任公司所作出之公開市 場估值進行重估。

### 28 租賃土地權益

#### 27 PROPERTY, PLANT AND EQUIPMENT (continued)

Note:

(i) The bank premises were revalued at 31 December 2006 based on the open market value by A.G. Wilkinson & Associates, an independent professional valuer. The subsidiary's premises were revalued at 31 December 2006 based on the open market value by Shenzhen NanFang-MinHe Certified Public Accountants Co., Ltd, independent Certified Public Valuer of the Mainland

#### 28 LEASEHOLD LAND AND LAND USE RIGHTS

本集團及本銀行 **Group and Bank** 千港元 HK\$'000

賬面淨值	Carrying amount	
於二零零六年一月一日 出售	At 1 January 2006 Disposal	108,736 (37,078)
於二零零六年十二月三十一日	At 31 December 2006	71,658
累計折舊及減值	Accumulated amortisation and impairment	
於二零零六年一月一日 年內扣除 減值 出售	At 1 January 2006 Charge for the year Impairment Disposal	17,032 1,137 874 (8,812)
於二零零六年十二月三十一日	At 31 December 2006	10,231
	Net carrying amount	
於二零零六年十二月三十一日	At 31 December 2006	61,427

本集團及本銀行 Group and Bank 千港元 HK\$'000

賬面淨值	Carrying amount	
於二零零五年一月一日	At 1 January 2005	108,736
累計折舊及減值	Accumulated amortisation and impairment	
於二零零五年一月一日 At 1 January 2005 年內扣除 Charge for the year		15,707 1,325
於二零零五年十二月三十一日	At 31 December 2005	17,032
	Net carrying amount	
於二零零五年十二月三十一日	At 31 December 2005	91,704

# Notes to the Accounts

#### 28 租賃土地權益(續)

#### 28 LEASEHOLD LAND AND LAND USE RIGHTS (continued)

本集團於租賃土地之權益相當於經營租約及其賬面淨 值分析如下: The Group's interests in leasehold land and land use rights represent operating leases and their net book values are analysed as follows:

			本集團及本銀行 Group and Bank	
		2006 千港元 HK\$'000	千港元	
在香港,按下列年期持有: 一租期超過 50 年 一租期在 10 至 50 年之間	In Hong Kong, held on:  – Leases over 50 years  – Leases between 10 to 50 years	47,070 14,357	· · · · · · · · · · · · · · · · · · ·	
		61,427	91,704	

#### 29 於附屬公司之投資

#### 29 INVESTMENTS IN SUBSIDIARIES

		:	本銀行 Bank
		2006 千港元 HK\$'000	2005 千港元 HK\$'000
投資,按成本值非上市股份	Investments at cost, unlisted shares	1,417,707	3,318,639

# Notes to the Accounts

#### 29 於附屬公司之投資(續)

#### 29 INVESTMENTS IN SUBSIDIARIES (continued)

持有已發行股份/

以下為本銀行於二零零六年十二月三十一日持有之附 屬公司:

The following is a list of subsidiaries held by the Bank at 31 December 2006:

公司名稱 Name	註冊成立地點 Place of incorporation	主要業務 Principal activities	註冊資本之詳情 Particulars of issued shares held/registered capital		之權益 est held 2005
華商銀行 <sup># △</sup> Chinese Mercantile Bank <sup># △</sup>	中華人民共和國 People's Republic of China	非人民幣銀行業務 Non-Renminbi banking business	85,300,000美元 US\$85,300,000	100%	100%
工銀亞洲金業有限公司	香港	不活躍	6,000,000 股每股面值 1港元之普通股	100%	100%
ICBC (Asia) Bullion Company Limited	Hong Kong	Inactive	6,000,000 ordinary shares of HK\$1 each		
工銀亞洲投資控股有限公司 (前稱工銀亞洲期貨有限公司) ICBC (Asia) Investment Holdings Limited (Formerly known as ICBC (Asia) Futures Limited)	香港 Hong Kong	管理本銀行之內地 減值貸款組合 Management of the Bank's PRC impaired loan portfolio	26,000,000 股每股面值 1港元之普通股 26,000,000 ordinary shares of HK\$1 each	100%	100%
工銀亞洲代理人有限公司	香港	提供代理人服務	100股每股面值100港元 之普通股	100%	100%
ICBC (Asia) Nominee Limited	Hong Kong	Provision of nominee services	100 ordinary shares of HK\$100 each		
工銀亞洲証券有限公司	香港	提供證券經紀服務	60,000,000 股每股面值1港元 之普通股	100%	100%
ICBC (Asia) Securities Limited	Hong Kong	Provision of securities brokerage services	60,000,000 ordinary shares of HK\$1 each		
工銀亞洲信託有限公司	香港	提供信託服務	30,000 股每股面值 100 港元 之普通股	100%	100%
ICBC (Asia) Trustee Company Limited	Hong Kong	Provision of trustee services	30,000 ordinary shares of HK\$100 each		
ICBC (Asia) Wa Pei Nominees Limited	香港	不活躍	100股每股面值1港元 之普通股	100%	100%
	Hong Kong	Inactive	100 ordinary shares of HK\$1 each		
ICBC Asia Wa Pei Limited#	比利時	不活躍	415,879股每股面值 72.14歐元之普通股	100%	100%
	Belgium	Inactive	415,879 ordinary shares of EUR72.14 each		
ICBCA (C.I.) Limited	開曼群島	發行債券之特設公司	1股每股面值1美元 之普通股	100%	100%
	Cayman Islands	Being a special-purpose vehicle for bond issuance	1 ordinary share of US\$1 each		
友聯中國業務管理有限公司	英屬維爾京群島	不活躍	1股每股面值1美元 之普通股	100%	100%
UB China Business Management Co. Ltd. ("UBCBM")	British Virgin Islands	Inactive	1 ordinary share of US\$1 each		

並非由安永會計師事務所或安永獨立事務所網絡成員 審核之公司

<sup>△</sup> 外商獨資企業

Not audited by Ernst & Young Hong Kong or other Ernst & Young International member firms

Foreign-owned enterprise

#### 30 客戶存款

#### 30 DEPOSITS FROM CUSTOMERS

		• •	美團 Dup	本銀行 Bank	
	20062005千港元千港元HK\$'000HK\$'000		2006 千港元 HK\$'000	2005 千港元 HK\$'000	
活期存款及 往來戶口 儲蓄存款 定期及通知存款	Demand deposits and current accounts Saving deposits Time, call and notice deposits	3,586,664 12,110,797 82,325,274	2,992,817 8,839,142 49,158,189	3,654,181 12,435,397 85,363,588	2,981,215 8,840,286 54,653,960
		98,022,735	60,990,148	101,453,166	66,475,461

#### 31 已發行債券

#### 31 DEBT SECURITIES IN ISSUE

			集團 oup 2005 千港元 HK\$'000
<b>美元固定利率票據:</b> 一公平價值經損益表入賬	US\$ fixed rate note:  – At fair value through profit or loss	2,997,804	2,978,615

於二零零四年九月,本銀行之全資附屬公司ICBCA (C.I.) Limited 發行總本金額為400,000,000美元之票據,年息票率4.125%,並於二零零九年九月十六日到期。有關票據由本銀行無條件及不可撤回擔保。

In September 2004, ICBCA (C.I.) Limited, a wholly-owned subsidiary of the Bank, issued notes with an aggregate principal amount of US\$400,000,000 at a coupon rate of 4.125% per annum maturing on 16 September 2009. The notes are unconditionally and irrevocably guaranteed by the Bank.

# Notes to the Accounts

#### 32 遞延税項

遞延税項採用負債法就暫時差額按主要税率17.5%計 算(二零零五年:17.5%)。

遞延税項資產/(負債)之變動如下:

#### 32 DEFERRED INCOME TAX

Deferred income tax is calculated in full on temporary differences under the liability method using a principal tax rate of 17.5% (2005: 17.5%).

The movement on the deferred income tax assets/(liabilities) account is as follows:

		本集團 Group		本銀 Bar	
		2006 千港元 HK\$'000	2005 千港元 HK\$'000	2006 千港元 HK\$'000	2005 千港元 HK\$'000
於一月一日 通過合併華比銀行香港分行 增加	At 1 January Additions through merger with Belgian Bank, Hong Kong Branch	(4,799)	(8,847)	(4,799)	(29,810)
在損益表記賬/(支賬) (附註12) 在權益(支賬)/記賬	Credited/(charged) to income statement (Note 12) (Debited)/credited to equity	11,072 (122,158)	(23,790) 27,838	11,072 (122,158)	(23,790) 27,838
於十二月三十一日	At 31 December	(115,885)	(4,799)	(115,885)	(4,799)

年內權益(支賬)/記賬之遞延税項如下:

The deferred income tax (debited)/credited to equity during the year is as follows:

			本集團及本銀行 Group and Bank		
		<b>2006</b> 2 千港元 千 <b>HK\$'000</b> HK\$'			
股東權益之公平值儲備 一銀行物業(附註37) 一備供銷售之金融資產(附註37)	Fair value reserves in shareholders' equity  – Bank premises (Note 37)  – Available-for-sale financial assets (Note 37)	(116) (122,042)	(50) 27,888		
		(122,158)	27,838		

# Notes to the Accounts

#### 32 遞延税項(續)

#### 32 DEFERRED INCOME TAX (continued)

年內遞延税項資產及負債(與同一税務機關之結餘抵 銷前)之變動如下:

The movements in deferred income tax assets and liabilities (prior to offsetting of balances within the same tax jurisdiction) during the year are as follows:

#### 遞延税項資產

#### Deferred income tax assets

本集團 Group

		組合減值準備 Collective impairment losses		投資重估儲備 Investment revaluation reserves		加速税項折舊 Accelerated tax depreciation		總 Tota	
		2006 千港元 HK\$'000	2005 千港元 HK\$'000	2006 千港元 HK\$'000	2005 千港元 HK\$'000	2006 千港元 HK\$'000	2005 千港元 HK\$'000	2006 千港元 HK\$'000	2005 千港元 HK\$'000
於一月一日,重報 於合併華比銀行 香港分行後轉撥 至遞延所得税項 負債	At 1 January Transferred to deferred income tax liabilities after the merger with Belgian Bank, Hong Kong Branch	11,618	25,117	16,798	(11,090)	-	11,090	28,416	25,117
在損益表記賬/(支賬) 在權益(支賬)/記賬	Credited/(charged) to income statement (Debited)/credited to equity	3,615 -	(13,499) –	_ (16,798)	_ 27,888	_ _	- -	3,615 (16,798)	(13,499) 27,888
於十二月三十一日	At 31 December	15,233	11,618	-	16,798	-	-	15,233	28,416

本銀行 Bank

		組合減值準備 Collective impairment losses		投資重估儲備 Investment revaluation reserves		總額 Total	
		2006 千港元 HK\$'000	2005 千港元 HK\$'000	2006 千港元 HK\$'000	2005 千港元 HK\$'000	2006 千港元 HK\$'000	2005 千港元 HK\$'000
於一月一日 通過合併 華比銀行香港 分行增加	At 1 January Additions through merger with Belgian Bank, Hong Kong	11,618	15,244	16,798	(11,090)	28,416	4,154
在損益表 記賬/(支賬)	Branch Credited/(charged) to income statement	3,615	9,873 (13.499)	-	-	3,615	9,873 (13,499)
在權益(支賬)/	(Debited)/credited to equity	-	-	(16,798)	27,888	(16,798)	27,888
於十二月三十一日	At 31 December	15,233	11,618	-	16,798	15,233	28,416

### Notes to the Accounts

### 32 遞延税項(續)

### 32 DEFERRED INCOME TAX (continued)

### 遞延税項負債

#### Deferred income tax liabilities

#### 本集團及本銀行 Group and Bank

		銀行物業重估儲備 Bank premises revaluation reserve		Inves	讀重估儲備 加速税 Investment Accelera uation reserves deprec		ated tax 總 總		
		2006 千港元 HK\$'000	2005 千港元 HK\$'000	2006 千港元 HK\$'000	2005 千港元 HK\$'000	2006 千港元 HK\$'000	2005 千港元 HK\$'000	2006 千港元 HK\$'000	2005 千港元 HK\$'000
於一月一日 轉撥自遞延 税項資產/ 通過合併 華比銀行香港	At 1 January Transfer from deferred income tax assets/additions through the merger with Belgian Bank, Hong Kong	299	249	-	_	32,916	33,715	33,215	33,964
分行增加 在損益表	Branch (Credited)/charged to	-	_	-	_	-	(11,090)	-	(11,090)
(記賬)/支賬 在權益支賬	income statement Debited to equity	116	- 50	105,244	- -	(7,457) -	10,291 –	(7,457) 105,360	10,291 50
於十二月三十一日	At 31 December	415	299	105,244	_	25,459	32,916	131,118	33,215

本集團在香港產生之税項虧損5.552.325港元(二零零 五年:18,154,183港元),可無限期用以抵銷產生該 等虧損之公司之未來應課税溢利。由於該等虧損乃來 自部分長期虧蝕之附屬公司,不大可能有應課税溢利 可供動用該等税項虧損以作抵銷,故並無就此等虧損 確認遞延税項資產。

於二零零六年十二月三十一日,由於倘本集團若干附 屬公司之未匯款盈利已匯款本集團並無額外應付之税 項負債,故本集團並無應付之重大未確認遞延税項負 債(二零零五年:無)。

本公司向其股東支付之股息並不附帶任何所得稅後 果。

於資產負債表列賬之金額包括:

遞延税項資產及負債只有對現行税項資產及負債有合 法權利抵銷及遞延税項為同一税務機關下,才作出抵 銷。以下是在綜合資產負債表抵銷後之金額。

The Group has tax losses arising in Hong Kong of HK\$5,552,325 (2005: HK\$18,154,183) that are available indefinitely for offsetting against future taxable profits of the companies in which the losses arose. Deferred tax assets have not been recognised in respect of these losses as they have arisen in subsidiaries that have been loss-making for some time and it is not considered probable that taxable profits will be available against which the tax losses can be utilised.

At 31 December 2006, there was no significant unrecognised deferred tax liability (2005: nil) for taxes that would be payable on the unremitted earnings of certain of the Group's subsidiaries as the Group has no liability to additional tax should such amounts be remitted.

There are no income tax consequences attaching to the payment of dividends by the Company to its shareholders.

The amounts shown in the balance sheet include the following:

Deferred income tax assets and liabilities are offset when there is a legally enforceable right to set off current tax assets against current tax liabilities and when the deferred income taxes relate to the same fiscal authority. The following amounts, determined after appropriate offsetting, are shown in the consolidated balance sheet.

		Group	and Bank
		2006 千港元 HK\$'000	2005 千港元 HK\$'000
遞延税項資產: 超過十二個月後收回 十二個月內收回	Deferred income tax assets: to be recovered after more than 12 months to be recovered within 12 months	15,233 -	28,416 -
		15,233	28,416
遞延税項負債: 超過十二個月後償還 十二個月內償還	Deferred income tax liabilities: to be settled after more than 12 months to be settled within 12 months	(119,509) (11,609)	. , .
		(131,118)	(33,215)
遞延税項負債淨額	Deferred income tax liabilities, net	(115,885)	(4,799)

本集團及本銀行

### 33 與集團成員公司之結餘

### (a) 以下為資產負債表項目中與最終控股公司之結 餘:

### 33 BALANCES WITH GROUP COMPANIES

(a) Included in the following balance sheet captions are balances with the ultimate holding company:

		本集團		本銀行	
		Gro		Bar	
		2006	2005	2006	2005
		千港元	千港元	千港元	千港元
		HK\$'000	HK\$'000	HK\$'000	HK\$'000
資產負債表項目	On-balance sheet				
現金及短期資金	Cash and short-term funds				
一個月內到期之	Placements with banks and other				
銀行同業及其他金融	financial institutions maturing				
機構之存款	within one month	1,705,607	1,946,048	1,266,928	1,628,273
庫存現金及銀行同業	Cash and balances with banks and other financial institutions	21.200	EO 017	14.724	E0.003
與其他金融機構之結存	other linaricial institutions	31,369	59,017	14,734	52,983
		1,736,976	2,005,065	1,281,662	1,681,256
一至十二個月內到期之	Placements with banks and other				
銀行同業及其他	financial institutions maturing				
金融機構之存款	between one and twelve months	309,445	2,364,951	309,445	2,364,951
其他資產	Other assets	91,120	87,729	89,660	87,729
		2,137,541	4,457,745	1,680,767	4,133,936
銀行同業及其他金融	Deposits from banks and				
機構之存款及結餘	other financial institutions	10,993,263	20,513,379	10,993,263	19,737,869
已發行存款證	Certificates of deposit issued	3,891,878	3,877,550	3,891,878	3,877,550
其他負債	Other liabilities	194,050	240,982	194,050	240,982
		15,079,191	24,631,911	15,079,191	23,856,401
次級債券	Subordinated debt	7,527,950	5,338,775	7,527,950	5,338,775

附註:銀行同業及其他金融機構之存款及結餘包括一筆為數388,900,000港元(二零零五年:11,826,528,000港元)之款項,乃最終控股公司授予本銀行作營運資金用途之備用信貸3,000,000,000美元(二零零五年:1,575,000,000美元)中已被動用之數額。

Note: Included in deposits and balances of banks and other financial institutions is an amount of HK\$388,900,000 (2005: HK\$11,826,528,000) representing the utilisation of a standby credit facility of US\$3,000,000,000 (2005: US\$1,575,000,000) granted by the ultimate holding company to the Bank for working capital purposes.

### Notes to the Accounts

### 33 與集團成員公司之結餘(續)

### 33 BALANCES WITH GROUP COMPANIES (continued)

(a) 以下為資產負債表項目中與最終控股公司之結 餘:(續)

(a) Included in the following balance sheet captions are balances with the ultimate holding company: (continued)

> 本集團及本銀行 **Group and Bank**

2006 2005 千港元 千港元

		HK\$'000	HK\$'000
資產負債表外項目	Off-balance sheet		
外匯合約一合約金額	Foreign exchange contracts – contractual amount	30,783,747	6,124,861
利率掉期-名義數額	Interest rate swaps – notional principal	7,179,306	7,766,655
外幣期權一合約金額 一買入期權	Currency options – contractual amount – options purchased	-	44,966
		-	44,966
利率期權一合約金額 一買入期權 一出售期權	Interest rate options – contractual amount – options purchased – options written	784,209 1,568,330	994,623 1,645,751
		2,352,539	2,640,374
一年內到期之其他承擔 一透支信貸	Other commitments with maturity within one year  – overdraft facility	2,660,076	2,753,061

- (b) 以下為資產負債表項目中與其他同系附屬公司 之結餘:
- (b) Included in the following balance sheet captions are balances with fellow subsidiaries:

本集團及本銀行 Group and Bank

2006 2005 千港元 千港元 HK\$'000 HK\$'000 資產負債表項目 On-balance sheet 其他資產 3,023 Other assets 2,276 銀行同業及其他金融 Deposits from banks and other 336,106 112,555 機構之存款 financial institutions 267,787 客戶存款 Deposits from customers 6,139,631 Other liabilities 8,223 其他負債 5,394 6,483,960 385,736 資產負債表外項目 Off-balance sheet 利率掉期一名義數額 Interest rate swaps - notional principal 163,338 301,673

### Notes to the Accounts

### 33 與集團成員公司之結餘(續)

### (c) 以下為資產負債表項目中與最終控股公司的具 重大影響力之股東之關連交易之結餘:

### 33 BALANCES WITH GROUP COMPANIES (continued)

(c) Included in the following balance sheet captions are related party transaction balances with a shareholder with significant influence over the ultimate holding company:

> 本集團及本銀行 **Group and Bank** 2006 千港元 HK\$'000

資產負債表項目	On-balance sheet	
備供銷售證券 其他資產	Available-for-sale securities Other assets	258,822 2,687
		261,509
銀行同業及其他金融 機構之存款 其他負債	Deposits from banks and other financial institutions Other liabilities	1,547,822 680
		1,548,502

註: 該關連方於二零零六年成為最終控股公司之具 重大影響力之股東,因此無需提供比較金額。

Note: The related party becomes a shareholder with significant influence over the ultimate holding company in 2006 and accordingly no comparative amount is presented.

本銀行

(d) 以下為資產負債表項目中與本銀行附屬公司之 結餘:

(d) Included in the following balance sheet captions are balances with subsidiaries of the Bank:

		В	Bank		
		2006 千港元 HK\$'000	2005 千港元 HK\$'000		
資產負債表項目	On-balance sheet				
由友聯中國業務管理發行、 於資產負債表列作「持至 到期之證券」之優先履約票據 銀行同業及其他金融機構之存款	Senior Performance Linked Notes ("PLNs") issued by UBCBM included in the balance sheet under "Held-to-maturity securities" Placements with banks and other financial institutions	- 1,014,450	1,269 -		
其他資產	Other assets	83,929	1,840		
		1,098,379	3,109		
銀行同業及其他金融機構之 存款 客戶存款 其他負債	Deposits from banks and other financial institutions Deposits from customers Other liabilities	1,805 3,464,935 49,914	9,780 5,519,158 73,921		
		3,516,654	5,602,859		
資產負債表外項目	Off-balance sheet				
外匯合約一合約金額	Foreign exchange contracts – contractual amount	-	28,608		

### Notes to the Accounts

### 33 與集團成員公司之結餘(續)

### 33 BALANCES WITH GROUP COMPANIES (continued)

(e) 以下為資產負債表項目中與聯營公司之結餘:

(e) Included in the following balance sheet captions are balances with an associate:

			本集團及本銀行 Group and Bank		
		2006 千港元 HK\$'000	2005 千港元 HK\$'000		
資產負債表項目	On-balance sheet				
客戶存款 其他負債	Deposits from customers Other liabilities	120	15,770 4		
		120	15,774		

### 34 資產負債表外風險

### (a) 或然負債及承擔

以下概要為每個主要類別之或然負債及承擔之 合約價值:

### 34 OFF-BALANCE SHEET EXPOSURES

**未佳園** 

### (a) Contingent liabilities and commitments

The following is a summary of the contractual amounts of each significant class of contingent liability and commitment:

未知仁

		本集團		<b>本銀行</b>	
		Gro	oup	Bar	nk
		2006	2005	2006	2005
		千港元	千港元	千港元	千港元
		HK\$'000	HK\$'000	HK\$'000	HK\$'000
直接信貸代替品	Direct credit substitutes	1,360,327	1,429,763	1,260,327	1,429,763
與交易有關之或然負債	Transaction-related contingencies	275,079	131,935	275,079	131,935
與貿易有關之或然負債	Trade-related contingencies	3,026,229	2,698,287	3,026,229	2,698,287
其他承擔:	Other commitments with an				
	original maturity of:				
一原到期日少於一年	<ul> <li>under one year or which are</li> </ul>				
或可無條件撤銷	unconditionally cancellable	32,424,706	13,602,099	32,424,706	13,602,099
一原到期日在	<ul> <li>One year and over</li> </ul>	16,493,896	9,886,108	16,417,374	9,727,398
一年或以上					
遠期存款	Forward deposits placed	119,892	371,097	119,892	371,097
		53,700,129	28,119,289	53,523,607	27,960,579
信貸承擔之信貸風險	The credit risk weighted amount of				
加權額	credit commitments	9,808,957	6,338,082	9,670,696	6,258,727

### Notes to the Accounts

### 34 資產負債表外風險(續)

### (b) 資本承擔

於十二月三十一日未於賬目中作出撥備之物業 及設備資本承擔餘額如下:

### 34 OFF-BALANCE SHEET EXPOSURES (continued)

### (b) Capital commitments

Capital commitments for property, plant and equipment outstanding as at 31 December not provided for in the accounts were as follows:

			本集團 Group		見行 nk
		2006 千港元 HK\$'000	<b>千港元</b>		2005 千港元 HK\$'000
已訂約惟未撥備之支出	Expenditure contracted but not provided for	13,581	2,319	13,383	_

### (c) 經營租約承擔

於二零零六年十二月三十一日,本集團及本銀行根據不可撤銷經營租約須於未來支付之最低租金總額如下:

### (c) Operating lease commitments

At 31 December 2006, the Group and the Bank had future aggregate minimum lease payments under non-cancellable operating leases as follows:

		本集團 Group		本銀行 Bank	
		2006 千港元 HK\$'000	2005 千港元 HK\$'000	2006 千港元 HK\$'000	2005 千港元 HK\$'000
土地及樓宇 -不超過一年 -一年以上及	Land and buildings  – Not later than one year  – Later than one year and not	121,131	83,644	121,076	83,596
五年以內 一五年以上	later than five years  – More than five years	233,906 97,768	174,447 112,236	233,906 97,768	174,447 112,236
		452,805	370,327	452,750	370,279

### 35 次級債券

### 35 SUBORDINATED DEBT

		平朱閚以平或1]	
		Group a	and Bank
		2006	2005
		千港元	千港元
		HK\$'000	HK\$'000
次級浮息票據	Subordinated floating rate notes		
- 最終於二零一一年七月二日到期	– with a final maturity on 2 July 2011		
(可於二零零六年七月三日贖回)	(callable on 3 July 2006)	584,820	584,820
- 最終於二零一一年十二月十二日到期	- with a final maturity on 12 December 2011	,	ŕ
(可於二零零六年十二月十三日贖回)	(callable on 13 December 2006)	623,808	623,808
- 最終於二零一二年三月二十六日到期	<ul> <li>with a final maturity on 26 March 2012</li> </ul>		,
(可於二零零七年三月二十七日贖回)	(callable on 27 March 2007)	545,916	545,916
- 最終於二零一二年十二月八日到期	<ul> <li>with a final maturity on 8 December 2012</li> </ul>		,
(可於二零零七年十二月十日贖回)	(callable on 10 December 2007)	500,000	500,000
- 最終於二零一四年四月二十八日到期	<ul> <li>with a final maturity on 28 April 2014</li> </ul>		
(可於二零零九年四月二十八日贖回)	(callable on 28 April 2009)	1,169,955	1,169,955
- 最終於二零一六年六月二十九日到期	- with a final maturity on 29 June 2016		
(可於二零一一年六月三十日贖回)	(callable on 30 June 2011)	621,432	_
- 永久(可於二零一二年十二月十日贖回)	- perpetual (callable on 10 December 2012)	1,000,000	1,000,000
- 永久(可於二零一三年七月九日贖回)	– perpetual (callable on 9 July 2013)	935,916	935,916
- 永久(可於二零一六年六月三十日贖回)	– perpetual (callable on 30 June 2016)	1,553,580	_
匯兑調整	Exchange adjustment	(7,477)	(21,640)
		7,527,950	5,338,775

次級債券乃由本銀行籌集作業務拓展用途,並由最終 控股公司全數認購。根據香港銀行業條例附表三,該 等票據合資格並已列入本銀行之附加資本。

截止二零零六年十二月三十一日年度內,本銀行已發 行可贖回次級非永久和永久浮息票據,金額分別為 80,000,000美元和200,000,000美元,並按三個月倫 敦銀行同業拆放利率另加年利率0.5%及0.6%計息。 之後若本銀行沒有於贖回日贖回票據,該票據將分 別按三個月倫敦銀行同業拆放利率另加年利率1%和 1.6%計算。

Subordinated debt was raised by the Bank for the development and expansion of businesses and has been fully subscribed by the ultimate holding company. These notes qualify for and have been included as the Bank's supplementary capital in accordance with the Third Schedule to the Hong Kong Banking Ordinance.

本集国及本銀行

During the year ended 31 December 2006, the Bank has issued callable non-perpetual and perpetual floating rate subordinated notes of US\$80,000,000 and US\$200,000,000. The notes are interest-bearing at rates of 0.5% and 0.6% per annum over three-month LIBOR and then 1% and 1.6% per annum over three-month LIBOR should the call option is not exercised by the Bank to redeem the notes on the callable dates.

### Notes to the Accounts

### 36 股本

#### 36 SHARE CAPITAL

		股份數目 Number of shares (千股) (thousands)	普通股 Ordinary shares 千港元 HK\$'000	普通股溢價 Ordinary share premium 千港元 HK\$'000	優先股溢價 Preference share premium 千港元 HK\$'000	總計 Total 千港元 HK\$'000
於二零零六年一月一日及 二零零六年十二月三十一日	At 1 January 2006 and 31 December 2006	1,121,259	2,242,518	5,323,893	16,126	7,582,537
於二零零五年一月一日 配發新股份予最終控股公司 作為於二零零五年 八月十二日完成收購 華商銀行之代價股份	At 1 January 2005 Allotment of new share to ultimate holding company as consideration shares for the acquisition of Chinese Mercantile Bank on completion date of 12 August 2005	1,047,965 66,698	2,095,930	4,700,602 563,599	16,126	6,812,658 696,995
因富通銀行於二零零五年 八月十二日就收購華商 銀利行使反攤薄權而配發 新股份予富通銀行	Allotment of new shares to Fortis Bank upon the exercise of Anti-dilution Right, on 12 August 2005 regarding the acquisition of Chinese Mercantile Bank	6,596	13,192	59,752	_	72,944
股份發行支出	Share issue expenses	-	-	(60)	-	(60)
於二零零五年十二月三十一日	At 31 December 2005	1,121,259	2,242,518	5,323,893	16,126	7,582,537

法定普通股總數為2,000,000,000股(二零零五年: 2,000,000,000股),每股面值為2港元(二零零五年: 每股2港元)。所有已發行股份均已繳足。

法定可轉換非累計優先股總數為232,000,000股(二 零零五年:232,000,000股),每股面值為5港元(二 零零五年:每股5港元)。截至二零零六年十二月 三十一日止並沒有可轉換非累計優先股發行。

### 購股權

- (a) 僱員購股權計劃 年內並無授出購股權,而於二零零六年十二月 三十一日,並無任何尚未行使之購股權。
- (b) 就發行次等履約票據而發行購股權 就友聯中國業務管理發行次等履約票據而言, 本銀行股東於二零零零年三月二十八日舉行之 股東特別大會上通過一項決議案,批准於次等 履約票據之五年期限屆滿時發行可認購本銀 行股份之購股權,惟須符合若干條件後方可作 實。

The total number of authorised ordinary shares is 2,000 million shares (2005: 2,000 million shares) with a par value of HK\$2 per share (2005: HK\$2 per share). All issued shares are fully paid.

The total number of authorised convertible non-cumulative preference shares is 232 million shares (2005: 232 million shares) with a par value of HK\$5 per share (2005: HK\$5 per share). There is no convertible noncumulative preference share in issue as at 31 December 2006.(2005:

### Share options

- (a) Employee share option scheme During the year, no option has been granted and at 31 December 2006, there was no option outstanding.
- Issue of options in connection with the issue of Junior PLNs In connection with the issue of Junior PLNs by UBCBM, the shareholders of the Bank had, by a resolution passed at the Extraordinary General Meeting held on 28 March 2000, approved the issue of options to subscribe for shares of the Bank at the end of the five-year term of the Junior PLNs subject to the fulfillment of certain conditions. The options had expired on 14 April 2006.

### 37 儲備

#### 37 RESERVES

二零零六年 2006

		本集團 Group 可轉換非累計						
		普通股 溢價 Ordinary share premium 千港元 HK\$'000	優先股溢價 Convertible non-cumulative preference share premium 千港元	銀行物業 重估儲備 Bank premises revaluation reserve 千港元 HK\$'000	投資 重估儲備 Investment revaluation reserve 千港元 HK\$'000	ー般儲備 General reserve 千港元 HK\$'000	保留盈餘 Retained earnings 千港元 HK\$'000	總計 Total 千港元 HK\$'000
於二零零六年一月一日	At 1 January 2006	5,323,893	16,126	26,955	(79,998)	234,020	2,106,340	7,627,336
備供銷售之證券 公年銀行物業 銀行物業重估盈餘 轉撥部份保備 匯兑差額 本年延稅項變動(附註32) 已付二零零五年末期股息 (附註16) 已付二零零六年中期股息 (附註16)	Changes in fair value of available-for- sale securities Disposal of bank premise Revaluation surplus on bank premises Partial transfer of retained earnings to general reserve Exchange differences Profit for the year Change in deferred tax (Note 32) 2005 final dividend paid (Note 16)	- - - - - -	-	- (30) 11,332 - 1 - (116) -	697,382 - - - 2 - (122,042) -	- - 994 - - -	- (994) 21 1,245,592 - (392,441)	697,382 (30) 11,332 - 24 1,245,592 (122,158) (392,441) (224,252)
於二零零六年十二月三十一日	At 31 December 2006	5,323,893	16,126	38,142	495,344	235,014	2,734,266	8,842,785
代表: 本銀行及附屬公司 聯營公司	Representing: Bank and subsidiaries Associate	5,323,893 -	16,126	37,949 193	496,152 (808)	235,014	2,714,102 20,164	8,823,236 19,549
於二零零六年十二月三十一[	At 31 December 2006	5,323,893	16,126	38,142	495,344	235,014	2,734,266	8,842,785

- (a) 一般儲備包括過往年度自保留盈餘轉撥之款 項,並可供分派。
- (b) 董事於年結日後建議派發末期股息515,779,000 港元,有關事項將反映作為截至二零零七年 十二月三十一日止年度保留盈餘之分配(附註 16)。
- (c) 於二零零六年十二月三十一日,本集團從保留 盈利撥出378,728,000港元作「法定儲備」(二 零零五年:392,441,000港元)。法定儲備是為 應付香港銀行業條例中訂明之審慎監察目的而 設。該儲備之變動在向香港金融管理局作出徵 詢後,直接透過保留盈利作出。
- The general reserve comprised previous year's transfers from retained earnings and is distributable.
- (b) The directors proposed a final dividend of HK\$515,779,000 after the year-end which will be reflected as an appropriation of retained earnings for the year ending 31 December 2007 (Note 16).
- As at 31 December 2006, the Group has earmarked a "Regulatory Reserve" of HK\$378,728,000 (2005: HK\$392,441,000) from the retained earnings. The regulatory reserve is maintained to satisfy the provisions of the Hong Kong Banking Ordinance for prudential supervision purposes. Movements in the reserve are made directly through retained earnings and in consultation with the Hong Kong Monetary Authority.

### 37 儲備(續)

### 37 RESERVES (continued)

一零零五年 2005

二零零五年	2005				本集團 Group				
		普通股 溢價 Ordinary share premium 千港元 HK\$'000	可轉換非累計 優先股溢價 Convertible non-cumulative preference share premium 千港元 HK\$'000	銀行物業 重估儲備 Bank premises revaluation reserve 千港元 HK\$*000	投資 重估儲備 Investment revaluation reserve 千港元 HK\$*000	外匯儲備 Exchange reserve 千港元 HK\$'000	一般儲備 General reserve 千港元 HK\$'000	保留盈餘 Retained earnings 千港元 HK\$*000	總計 Total 千港元 HK\$'000
於二零零五年一月一日發行股份(附註36)	At 1 January 2005 Issue of shares (Note 36)	4,700,602 623,351	16,126 -	1,214 -	63,864	122	219,200	1,665,828 -	6,666,956 623,351
股份發行支出(附註36) 備供銷售之證券	Share issue expenses (Note 36) Changes in fair value of available-for-	(60)	-	-	-	-	-	-	(60)
公平值變動	sale securities	-	_	-	(171,750)	_	_	_	(171,750)
銀行物業重估盈餘	Revaluation surplus on bank premises	-	-	25,791	-	-	-	-	25,791
合併華比銀行香港分行 之増加 轉撥部份保留盈利至	Reserves increased from the merger with Belgian Bank, Hong Kong Branch Partial transfer of retained earnings to	-	-	-	-	-	_	1,427	1,427
一般儲備	general reserve	-	-		-	-	14,820	(14,820)	-
匯兑差額 本在第2011	Exchange differences	-	-	-	-	(122)	-	-	(122)
本年度溢利 遞延税項變動(附註32)	Profit for the year Change in deferred tax (Note 32)	=	=	(50)	27,888	=	=- =-	980,601	980,601 27,838
已付二零零四年末期股息 已付二零零五年中期股息	2004 final dividend paid 2005 interim dividend paid	-	=	-	-	-	-	(324,869)	(324,869)
(附註16)	(Note 16)	-	=	=	=	=	=	(201,827)	(201,827)
於二零零五年十二月三十一日	At 31 December 2005	5,323,893	16,126	26,955	(79,998)	-	234,020	2,106,340	7,627,336
代表: 本銀行及附屬公司 聯營公司	Representing: Bank and subsidiaries Associate	5,323,893 -	16,126	27,024 (69)	(79,190) (808)	-	234,020 -	2,091,914 14,426	7,613,787 13,549
於二零零五年十二月三十一日	At 31 December 2005	5,323,893	16,126	26,955	(79,998)	-	234,020	2,106,340	7,627,336

37 儲備(續) 37 RESERVES (continued)

二零零六年 2006

一等等八千 Z	006	普通股 溢價 Ordinary share premium 千港元 HK\$'000	可轉換非累計 優先股溢價 Convertible non-cumulative preference share premium 千港元 HK\$'000	銀行物業 重估儲備 Bank premises revaluation reserve 千港元 HK\$'000	本銀行 Bank 投資 重估儲 Investment revaluation reserve 千港元 HK\$'000	一般儲備 General reserve 千港元 HK\$'000	保留盈餘 Retained earnings 千港元 HK\$'000	總計 Total 千港元 HK\$'000
於二零零六年一月一日	At 1 January 2006	5,323,893	16,126	1,411	(79,188)	219,200	1,826,641	7,308,083
備供銷售之證券公平值變動	Changes in fair value of available-for sale securities				697,382			697,382
出售銀行物業		_	-	(30)	097,302	_	_	(30)
	Disposal of bank premise	_	-	689	-	_	_	(30) 689
銀行物業重估盈餘 來自ICBC Asia Wa Pei Limited 之股息收.	Revaluation surplus on bank premises  A Dividend received from ICBC Asia Wa Pei Limited	_	-	009	-	_	231,025	
		_	-	-	-	-		231,025
本年度溢利(附註14)	Profit for the year (Note 14)	_	-	(116)	(122.042)	_	1,193,097	1,193,097
遞延税項變動(附註32)	Change in deferred tax (Note 32)	-	-	(116)	(122,042)	-	(200 441)	(122,158)
已付二零零五年末期股息(附註16)	2005 final dividend paid (Note 16)	-	_	-	-	-	(392,441)	(392,441)
已付二零零六年中期股息(附註16)	2006 interim dividend paid (Note 16)	-	-	-	_	-	(224,252)	(224,252)
於二零零六年十二月三十一日	At 31 December 2006	5,323,893	16,126	1,954	496,152	219,200	2,634,070	8,691,395

### 37 儲備(續)

### 37 RESERVES (continued)

二零零五年 2005

二零零五年	2005		可轉換非累計		本銀行 Bank			
		普通股 溢價 Ordinary share premium 千港元 HK\$°000	優先股溢價 Convertible non-cumulative preference share premium 千港元 HK\$*000	銀行物業 重估儲備 Bank premises revaluation reserve 千港元 HK\$*000	投資 重估儲備 Investment revaluation reserve 千港元 HK\$'000	一般儲備 General reserve 千港元 HK\$'000	保留盈餘 Retained earnings 千港元 HK\$'000	總計 Total 千港元 HK\$'000
於二零零五年一月一日	At 1 January 2005	4,700,602	16,126	1,176	52,283	219,200	1,080,569	6,069,956
通過合併華比銀行香港分行而 增加 發行股份(附註36) 股份發行支出(附註36) 備供銷售之證券公平值變動	Additions through the merger with Belgian Bank, Hong Kong Branch Issue of shares (Note 36) Share issue expenses (Note 36) Changes in fair value of available-for	623,351 (60)	- - -	- - -	12,391 - -	- - -	56,321 - -	68,712 623,351 (60)
銀行物業重估盈餘合併華比銀行香港分行之增加	sale securities Revaluation surplus on bank premises	-	-	_ 285	(171,750)	-	-	(171,750) 285
本年度溢利(附註14) 遞延稅項變動(附註32) 已付二零零四年末期股息 已付二零零五年中期股息(附註	Belgian Bank, Hong Kong Branch Profit for the year (Note 14) Change in deferred tax (Note 32) 2004 final dividend paid	- - - -	- - - -	- (50) - -	- 27,888 - -	- - - -	(121,819) 1,338,266 - (324,869) (201,827)	(121,819) 1,338,266 27,838 (324,869) (201,827)
於二零零五年十二月三十一日	At 31 December 2005	5,323,893	16,126	1,411	(79,188)	219,200	1,826,641	7,308,083

### 38 現金及等同現金項目

就現金流量表而言,現金及現金等同項目包括下列由 收購日期起計三個月內到期之結餘。

### 38 CASH AND CASH EQUIVALENTS

For the purposes of the cash flow statement, cash and cash equivalents comprises the following balances with an original maturity of three months or less.

		本集團 Group			本銀行 Bank	
			· 重報		重報	
			Restated		Restated	
		2006	2005	2006	2005	
		千港元	千港元	千港元	千港元	
		HK\$'000	HK\$'000	HK\$'000	HK\$'000	
庫存現金及銀行同業與 其他金融機構之結存	Cash and balances with banks and other financial					
(附註17)	institutions (Note 17)	1,180,089	896,402	1,119,887	831,788	
存款證/庫券	Certificates of deposit/treasury bills	1,511,482	_	1,511,482	_	
銀行同業及其他金融機構 之存款	Placements with banks and financial institutions	49,330,158	23,880,843	48,975,620	23,517,163	
		52,021,729	24,777,245	51,606,989	24,348,951	

### Notes to the Accounts

### 39 給予行政人員之貸款

根據香港公司條例第161B(4B)條之規定,行政人員 獲授之貸款披露如下:

### 39 LOANS TO OFFICERS

Particulars of loans made to officers and disclosed pursuant to section 161B(4B) of the Hong Kong Companies Ordinance are as follows:

		於十二月三十一日之未償還餘額 Balance outstanding at 31 December		Maxim	最高結餘 ium balance ig the year
		重報			重報
			Restated		Restated
		2006	2005	2006	2005
		千港元	千港元	千港元	千港元
		HK\$'000	HK\$'000	HK\$'000	HK\$'000
未償還本金及利息總額	Aggregate amount outstanding in		5.005		7.557
	respect of principal and interest	5,447	5,995	5,995	7,557

註: 自收購華比銀行香港分行並合併到本銀行後,本銀 行從新編制職員級別,以適應所有職員需要。為此, 2005年的比較金額需重新呈列,以配合本年之披露。

Note: Following the integration with Belgian Bank, Hong Kong Branch, a new grading system has been introduced for all staff. As a result, the comparative figures for 2005 have been restated to conform with this new grading system.

### 40 關連交易

於本年度,本集團曾於日常業務過程中與關連各方 (包括最終控股公司、同系附屬公司及聯營公司)達成 多宗交易。

### (a) 於一般業務過程中與關連各方達成之交易 概要

與最終控股公司、同系附屬公司及聯營公司之 關連交易應計之收入及支出總額概列如下:

### **40 RELATED PARTY TRANSACTIONS**

During the year, the Group entered into various transactions in the normal course of business with related parties, including the ultimate holding company, fellow subsidiaries and an associate.

### Summary of transactions entered into during the ordinary course of business with related parties

The aggregated income and expense arising from related party transactions with the ultimate holding company, fellow subsidiaries and an associate are summarised as follows:

		2006 千港元 HK\$'000	2005 千港元 HK\$'000
利息收入	Interest income		
一放款(附註(i))	- Placements (Note (i))	291,125	159,706
一利率掉期(附註(ii))	<ul><li>Interest rate swaps (Note (ii))</li></ul>	454,678	381,392
-貸款(附註(iii))(附註42)	<ul><li>Loans and advances (Note (iii)) (Note 42)</li></ul>	3,831	479
利息支出	Interest expense		
-存款(附註(iv))(附註42)	- Deposits (Note (iv)) (Note 42)	(692,880)	(577,959)
一利率掉期(附註(ii))	<ul><li>Interest rate swaps (Note (ii))</li></ul>	(552,376)	(352,427)
-已發行存款證(附註(v))	<ul> <li>Certificates of deposit issued (Note (v))</li> </ul>	(200,423)	(175,886)
一次級債券(附註(vi))	<ul><li>Subordinated debt (Note (vi))</li></ul>	(348,560)	(188,117)
期權溢價支出淨額 (附註 (vii))	Net option premium expense (Note (vii))	(5)	(271)
管理費收入(附註(viii))	Management fee income (Note (viii))	6,000	6,000
證券經紀佣金收入(附註(ix))	Securities brokerage commission income (Note (ix))	-	14
服務費收入(附註(x))	Service fee income (Note (x))	300	1,441
數據處理服務費支出(附註(xiii))	Data processing service fee expense (Note (xiii))	(10,064)	(7,435)
物業收入(附註(xi)及(xii))	Premises income (Note (xi) & (xii))	8,104	5,906
物業支出(附註(xiv))	Premises expense (Note (xiv))	(3,966)	(3,631)
內地貸款服務費支出(附註(xv))	Mainland China loan service fee expense (Note (xv))	(219)	(972)
附屬參與銀團貸款之費用開支(附註(xvi))	Fee expense on sub-participation of syndicated loan (Note (xvi))	(6,143)	(2,700)

### Notes to the Accounts

### 40 關連交易(續)

### (a) 於一般業務過程中與關連各方達成之交易 概要(續)

附註:

- (i) 此為本銀行存放於最終控股公司及同系附屬公司之銀行同業存款按現行市場利率而收取之利息收入。
- (ii) 此為本銀行就利率掉期交易向最終控股公司及同系附屬公司收取及支付之利息收入及支出。該等交易包括按背對背基準與最終控股公司及同系附屬公司訂立之利率掉期。
- (iii) 此為本銀行收取同系附屬公司之貸款利息收入。
- (iv) 此為本銀行支付最終控股公司及同系附屬公司 之存款之利息支出。
- (v) 此為本銀行發行並由最終控股公司認購之面值 為500,000,000美元之存款證而向最終控股公司 支付之利息支出。
- (vi) 利息支出乃就本銀行發行而最終控股公司悉數 認購合共775,000,000美元及1,500,000,000港 元之次級浮息票據而支付予最終控股公司。
- (vii) 期權溢價支出淨額乃本銀行就各類期權合約按 現行市場價格支付最終控股公司之款項。
- (viii) 根據二零零一年七月三日訂立之合作協議及 二零零五年二月四日訂立之補充合作協議,管 理費收入乃本銀行就提供會計與預算、內部稽 核、市場推廣及後台清算及結算等服務而向中 國工商銀行之香港分行(「分行」)收取之費用。
- (ix) 佣金收入乃就提供證券經紀服務予同系附屬公司時所收取。
- (x) 根據二零零二年十二月十八日訂立之外判協議 及二零零五年二月四日訂立之補充外判協議, 服務費收入乃就本銀行為分行於二零零二年 十二月十八日開始在香港推出信用卡業務而提 供之管理、行政及市場推廣服務向分行收取之 款項。此項收入自收購分行信用卡業務後,於 二零零六年四月一日起終止。
- (xi) 根據二零零四年十二月三十一日訂立之許可使 用協議,分行就使用香港中環花園道3號中國工 商銀行大廈28樓部份樓面向本銀行支付物業支 出款項。
- (xii) 根據二零零四年十二月三十一日及二零零五年四月一日分別訂立之兩份許可使用協議·ICEA Services Limited 就使用香港中環花園道3號中國工商銀行大廈25樓2501-2室及26樓全層向本銀行支付物業支出款項。
- (xiii) 根據二零零二年二月二十一日訂立之服務協議、二零零五年二月四日訂立之補充服務協議及二零零六年九月二十八日訂立之第二份補充服務協議,服務費支出乃就最終控股公司向本銀行提入數項。
- (xiv) 根據二零零一年七月三日訂立之合作協議、二零零工年二月四日訂立之補充合作協議及於,物業室工年二月二十七日訂立之特許協議 南東支出乃就本銀行佔用分行所租用部份付信。此項收入自收財務後,物業及管理費用支出乃就本銀行中環分行租用,對於及管理費用支出乃就本銀行中環分行租用,香港中環皇后大道的,以
- (xv) 服務費支出乃就相關中國工商銀行分行向本銀行提供協助辦理內地貸款業務。
- (xvi) 費用支出乃就分行參與銀團貸款而支付。

#### 40 RELATED PARTY TRANSACTIONS (continued)

# (a) Summary of transactions entered into during the ordinary course of business with related parties (continued)

Notes

- Interest income was received on inter-bank deposits placed with the ultimate holding company and fellow subsidiaries at prevailing market rates
- (ii) Interest income and expense were received from and paid to the ultimate holding company and fellow subsidiaries on the interest rate swaps at prevailing market rates. These transactions included interest rate swaps entered on a back-to-back basis with the ultimate holding company and fellow subsidiaries.
- (iii) Interest income was received from loans and advances to fellow subsidiaries.
- (iv) Interest expense was paid on the deposits taken from the ultimate holding company and fellow subsidiaries.
- Interest expense was paid to the ultimate holding company for certificates of deposit issued by the Bank and subscribed by the ultimate holding company and its branches with nominal value of US\$500,000,000.
- (vi) Interest expense was paid to the ultimate holding company for subordinated floating rate notes issued by the Bank and fully subscribed by the ultimate holding company and its branches totalling US\$775,000,000 and HK\$1,500,000,000.
- (vii) Net option premium expense was paid to the ultimate holding company on the various option contracts at prevailing market rates.
- (viii) In accordance with the Collaboration Agreement dated 3 July 2001 and the Supplemental Collaboration Agreement dated 4 February 2005, management fee income was received from the Hong Kong Branch of ICBC (the "Branch") for the provision of services such as accounting and budgeting, internal audit, marketing and back office settlement and clearing.
- (ix) Commission income was received on delivering securities brokerage services to fellow subsidiaries.
- (x) In accordance with the Outsourcing Agreement dated 18 December 2002, and the Supplemental Outsourcing Agreement dated 4 February 2005, service fee income was received from the Branch for the provision of management, administrative and marketing services in respect of credit card business of the Branch launched in Hong Kong commencing from 18 December 2002. This transaction was expired from 1 April 2006 followed the acquisition of the credit card business of the Branch.
- (xi) In accordance with the Licence Agreement dated 31 December 2004, premises expense was paid by the Branch to the Bank for using a portion of floor area on the 28th floor, ICBC Tower, 3 Garden Road, Central, Hong Kong.
- (xii) In accordance with two Licence Agreements dated 31 December 2004 and 1 April 2005 respectively, premises expense was paid by ICEA Services Limited to the Bank for using Suites 2501-2 and the 26th floor, ICBC Tower, 3 Garden Road, Central, Hong Kong.
- (xiii) In accordance with Service Levels Agreement dated 21 February 2002 and the Supplemental Services Levels Agreement dated 4 February 2005 and the Second Supplemental Service Levels Agreement dated 28 September 2006, service fee expense was paid to the ultimate holding company for the provision of data processing services to the Bank.
- (xiv) In accordance with the Collaboration Agreement dated 3 July 2001, the Supplemental Collaboration Agreement dated 4 February 2005 and the Licence Agreement dated 27 December 2001, premises expense was paid to the Branch for using a portion of floor area rented by the Branch. This transaction was expired from 1 April 2006 followed the acquisition of the credit card business of the Branch. In accordance with the Tenancy Agreement dated 31 July 2006, premises expense was paid to a fellow subsidiary for using a portion of the first floor of No.9 Queen's Road Central, Hong Kong.
- (xv) Service fee was paid to related ICBC branches for assisting the Bank in Mainland China loan business.
- (xvi) Fee was paid to the Branch on sub-participation of syndicated loans.

### Notes to the Accounts

### 40 關連交易(續)

### (b) 向關連各方買賣若干資產

#### 從屬參與銀團貸款

於本年度,本銀行與最終控股公司之分行 (「分行」)及同系附屬公司訂立多宗資本市 場交易。該等交易包括分行及同系附屬公 司從屬參與本銀行之銀團貸款, 涉及金額 合 共 為47.829.544.000港 元( 二 零 零 五 年: 4,815,203,000港元),以及本銀行以類似方式 從屬參與分行,最終控股公司及同系附屬公司 之銀團貸款,涉及金額合共為31,364,597,000 港元(二零零五年1,348,854,000港元)。上述 交易應佔費用6,143,000港元(二零零五年: 2,700,000港元) 乃於二零零六年支付予分行。 該等交易乃按相關貸款協議之條款(如適用)或 可供比較之現行市場價格定價,或以不遜於給 予其他獨立銀團貸款成員之條款定價。

#### 買賣債券

年內,本銀行向最終控股公司及同系附屬公 司購買債券38,857,000港元(二零零五年: 65,931,000港元)。本銀行向最終控股公司及同 系附屬公司出售之債券賬面值為436,571,000 港元(二零零五年:1,443,549,000港元)。此等 交易乃參考現行市場價格而訂立。

#### 收購信用卡業務

年內,本銀行同意向分行收購(1)港元信用卡戶 口名下之所有信用卡應收款項及信用卡相關分 期貸款應收款項;(2)分行與信用卡持有人就上 述信用卡應收款項及上述分期貸款應收款項訂 立之信用卡會員協議及貸款協議項下之一切利 益;及(3)若干信用卡相關設備、信用卡積分換 購禮品及使用分行曾用於處理信用卡相關數據 之若干軟件程序之利益。本銀行支付上述收購 的代價金額約為38,742,000港元。

於收購信用卡業務完成日期之前,本集團仍就 有關信用卡業務向分行收取服務收入及支付物 業支出,並於附註40(a)(x)及40(a)(xiv)內詳細説

### (c) 最終控股公司作出之承諾

為表示對本銀行之支持,最終控股公司於二零 零一年七月三日簽署信心保證書。據此,最終 控股公司將向本銀行提供所需資金,以確保維 持充足資本及流動資金水平。

### 40 RELATED PARTY TRANSACTIONS (continued)

### (b) Buy and sale of certain assets from/to related parties

Sub-participation of syndicated loans

During the year, the Bank entered into various capital market transactions with the branches of the ultimate holding company (the "Branches") and fellow subsidiaries. These transactions included sub-participation in syndicated loans of the Bank by the Branches. the ultimate holding company and fellow subsidiaries for a total amount of HK\$47,829,544,000 (2005: HK\$4,815,203,000) and similar sub-participation in syndicated loans of the Branches and fellow subsidiaries by the Bank for a total of HK\$31,364,597,000 (2005: HK\$1,348,854,000). Fee attributable to the above transactions of HK\$6,143,000 was paid to the Branches in 2006 (2005: HK\$2,700,000). These transactions were priced based either on the terms of the underlying loan agreement, if applicable, or prevailing market rates if such comparable rates are available, or on terms that are no less favourable than those available to other independent syndicate members.

#### Purchase and sale of debt securities

During the year, the Bank purchased debt securities of HK\$38,857,000 (2005: HK\$65,931,000) from the ultimate holding company and fellow subsidiaries. Debt securities of total carrying value of HK\$436,571,000 (2005: HK\$1,443,549,000) were sold by the Bank to the ultimate holding company, branch and fellow subsidiaries. These transactions were priced with reference to prevailing market rates.

#### Acquisition of the credit card business

During the year, the Bank acquired from the Branch (1) all the credit card receivables under the Hong Kong dollar credit card accounts and the credit card related instalment loan receivables; (2) all the benefits under the cardmembers' agreements and loan agreements in relation to the above credit card receivables and the above instalment loan receivables entered between the Branch and the cardholders: and (3) certain credit card related equipment. credit card bonus points redemption gifts and the benefit to use certain software programs previously used by the Branch in processing credit card related data. The consideration paid by the Bank in respect of the above acquisition was approximately HK\$38,742,000.

Service fee income received and premises expense paid by the Group from and to the Branch in relation to the credit card business prior to the acquisition is detailed in notes 40(a)(x) and 40(a)(xiv) respectively.

### Undertaking from the ultimate holding company

To demonstrate its support to the Bank, a Letter of Comfort dated 3 July 2001 was executed by the ultimate holding company, pursuant to which it will provide the Bank with such funding as may be required by the Bank to ensure that the Bank will maintain sufficient capital and liquidity levels.

### Notes to the Accounts

### 40 關連交易(續)

### (c) 最終控股公司作出之承諾(續)

於二零零一年七月三日,最終控股公司及本銀行訂立一份擔保協議,據此,最終控股公司同意就因根據業務轉讓協議轉讓予本銀行之「大額風險」作出高達9,000,000,000港元之擔保,並就該等客戶一旦違約所產生損失對本銀行作出賠償保證。於二零零六年十二月三十一日,本銀行就該項擔保大額風險所保障之資產負債表項目之金額達140,315,000港元(二零零五年:601,745,000港元)及資產負債表外項目之金額為零港元(二零零五年:157,075,000港元)。

(d) 以下為損益表項目中與最終控股公司的具 重大影響力之股東的關連交易:

### 40 RELATED PARTY TRANSACTIONS (continued)

- (c) Undertaking from the ultimate holding company (continued) Simultaneously on 3 July 2001, the ultimate holding company and the Bank entered into a guarantee agreement whereby the ultimate holding company agreed to guarantee to the extent of HK\$9,000,000,000 of payment obligations of certain customers whose "large exposures" were transferred to the Bank pursuant to the Business Transfer Agreement and to indemnify the Bank in respect of any losses incurred if any obligation of such customers becomes unenforceable. The amount of such on-balance sheet large exposures of the Bank covered by this guarantee as at 31 December 2006 was HK\$140,315,000 (2005: HK\$601,745,000) and off-balance sheet large exposure of HK\$nil (2005: HK\$157,075,000).
- (d) Included in the following income statement captions are related party transactions with a shareholder with significant influence over the ultimate holding company:

本集團及本銀行 Group and Bank 2006 千港元 HK\$'000

損益表

備供銷售證券利息收入 存款利息支出 Income Statement

Interest income from available-for-sale securities Interest expense from deposits 27,189 8,268

註: 該關連方於二零零六年成為最終控股公司之具 重大影響力之股東,因此無需提供比較金額。

### (e) 與其他國家控制實體之交易

於二零零五年,本集團認為,中國政府直接持 有於市場流通股份或投票權超過50%,而中國 政府有能力控制或有權管轄其財務或營運政策 的所有受國家控制實體為關連人士。

隨著最終控股公司於二零零六年在聯交所上市後,本集團遵從最終控股公司採納關連人士的 定義,並只認為下列受國家控制實體為關連人士:

- 中國財政部(「財政部」)
- 中央滙金投資有限責任公司(「滙金」)
- 一 滙金擁有股權的其他銀行及金融機構

按上述定義之轉變,比較金額亦相應作出呈 列。 Note: The related party becomes a shareholder with significant influence over the ultimate holding company in 2006 and accordingly no comparative amount is presented.

### (e) Transaction with other state-controlled entities

In 2005, the Group considered all state-controlled entities which the PRC government directly holds over 50% of the outstanding shares or voting rights, and has the ability to control or the power to govern their financial or operational policies as related parties.

Following the listing of the ultimate holding company on the Stock Exchange, in 2006, the Group follows the definitions of related parties adopted by the ultimate holding company and only the following state-controlled entities are considered as related parties:

- The Ministry of Finance PRC ("MOF")
- Central SAFE Investments Limited ("Huijin")
- Other banks and financial institutions which Huijin has equity interest

Due to the change in definitions, the comparatives have been restated accordingly.

### Notes to the Accounts

### 40 關連交易(續)

### (e) 與其他國家控制實體之交易(續)

本集團與此等關連人士進行的交易,被董事認 為於本集團日常業務過程中進行。包括貸款、 存款、投資證券、貨幣市場交易及資產負債表 外風險項目。該等交易於進行交易時按相關市 場利率進行。

年末之關連交易之結餘,以及年內之主要關連 收入及/或開支載列如下:

### 客戶貸款

### 40 RELATED PARTY TRANSACTIONS (continued)

### (e) Transaction with other state-controlled entities (continued)

Transactions which the Group entered into with these related parties are considered by the directors to be entered into in the Group's normal course of business. These include loans, deposits, investment securities, money market transactions and off-balance sheet exposures. These transactions are executed at the relevant market rates at the time of the transactions.

The outstanding balances of related party transactions at the year end, and the related major income and/or expense for the year are as follows:

#### Loans and advances to customers

		2006 百萬港元 HK\$'million	2005 百萬港元 HK\$'million
本年度利息收入	Interest income recognised during the year	10	_
(ii) 投資證券	(ii) Investment securities		
		2006 百萬港元 HK\$'million	2005 百萬港元 HK\$'million
年末結餘 一持作買賣用途證券	Outstanding balance at the end of the year  – Trading securities	43	_
本年度出售備供銷售證券溢利	Gain on disposal of available-for-sale securities recognised during the year	1	-
本年度其他營業收入	Other operating income recognised during the year	13	

### (iii) 應收其他銀行及金融機構

#### (iii) Due from other banks and financial institutions

		2006 百萬港元 HK\$'million	2005 百萬港元 HK\$'million
年末結餘	Outstanding balance at the end of the year	2,007	822
本年度利息收入	Interest income recognised during the year	58	2

### Notes to the Accounts

### 40 關連交易(續)

### 40 RELATED PARTY TRANSACTIONS (continued)

### (e) 與其他國家控制實體之交易(續) (iv) 應付其他銀行及金融機構

(e) Transaction with other state-controlled entities (continued)
(iv) Due to other banks and financial institutions

			2006 百萬港元 HK\$'million	2005 百萬港元 HK\$'million
年末結餘	Outstanding balance at the end of the year		-	2,218
本年度利息支出	Interest expense recognised during the year		99	11
(v) 客戶存款	(v)	Deposit from customers		
			2006 百萬港元 HK\$'million	2005 百萬港元 HK\$'million
年末結餘	Outstanding balance at the end of the year		421	157
本年度利息支出	Interest expense recognised during the year		6	2
(vi) 其他	(vi)	Others		
			2006 百萬港元 HK\$'million	2005 百萬港元 HK\$'million
年末結餘	Outstanding balance at the end of the year		931	-
本年度利息支出 本年度其他收入	Interest expense recognised during the year Other income recognised during the year		27 2	- -
(vii) 資產負債表外風險	(vii)	Off-balance sheet expose	ures	
			2006 百萬港元 HK\$'million	2005 百萬港元 HK\$'million
年末結餘	Outstanding balance at the end of the year		41	431

就與上述以外的受國家控制實體(包括受財政部控制及監督的企業及法定實體)於年內在日常業務過程進行的交易而言,在審慎考慮關係的實際性質後,董事認為,並無此等交易被認為屬於關連人士交易需要披露。

For transactions with state-owned entities other than the above, including those enterprises and legal entities under the control or supervision of the MOF, which are conducted in the ordinary course of business during the year, with due regard to the substance of the relationship, the directors are of the opinion that none of these transactions are considered related party transactions that require disclosure.

### Notes to the Accounts

### 40 關連交易(續)

#### 主要行政人員酬金 (f)

主要行政人員酬金,包括披露於附註13(a)之本 銀行董事酬金及附註13(b)之五名最高薪酬人士 之酬金,如下:

#### 40 RELATED PARTY TRANSACTIONS (continued)

### Key management personnel remuneration

Remuneration for key management personnel, including the Bank's directors emoluments as disclosed in Note 13(a) and five highest paid individuals as disclosed in Note 13(b), is as follow:

> 本集團及本銀行 Group and Bank 2006 2005 千港元 千港元 HK\$'000 HK\$'000

> > 本集團及本銀行

26,811 22,890 僱員福利 Employee benefits

#### 與主要行政人員之重大交易 (g)

於本年度內,本集團與主要行政人員在正常商 業活動下進行之銀行交易,包括貸款,存款及 其他金融相關交易,該等交易方包括本銀行之 主要行政人員,其家庭成員及受其控制或重大 影響之公司。

與本集團及本銀行之主要人員及其有關連人士 的重大交易如下:

### Material transactions with key management personnel

During the year, the Group entered into certain banking transactions consisting loans and advances, deposits and other financial related transactions with key management personnel in the normal course of business. These transactions include transactions with key management personnel of the Bank, their close family members and companies controlled or significantly influenced by them.

Material transactions conducted with key management personnel and their related parties are as follows:

			and Bank
		2006 千港元 HK\$'000	2005 千港元 HK\$'000
貸款 存款 利息收入 利息支出	Loans and advances Deposits Interest income Interest expense	5,447 22,747 220 809	5,995 17,334 129 388

### 41 最終控股公司

中國工商銀行股份有限公司乃本銀行之最終控股公 司。

### 42 比較金額

根據賬目附註2.4之説明,已對過往年度作出若干調 整且若干比較金額已重新歸類及重新呈列,以符合今 年之呈列及會計處理方法。

### 43 賬目之批准

本賬目於二零零七年三月二十日經董事會批准及授權 發出。

### 41 ULTIMATE HOLDING COMPANY

Industrial and Commercial Bank of China Limited is the ultimate holding company of the Bank.

### **42 COMPARATIVE AMOUNTS**

As further explained in note 2.4 to the accounts, certain prior year adjustments have been made and certain comparative amounts have been reclassified and restated to conform with the current year's presentation and accounting treatment.

### 43 APPROVAL OF ACCOUNTS

The accounts were approved and authorised for issue by the board of directors on 20 March 2007.

### 附加財務資料 Supplementary Financial Information

下列資料僅為賬目附加資料之部份,並不構成經審核賬目任何部份。

The following information is disclosed as part of the accompanying information to the accounts and does not form part of the audited accounts.

#### 1 資本充足比率及流動資金比率

### 1 CAPITAL ADEQUACY AND LIQUIDITY RATIOS

		2006	2005
資本充足比率	Capital adequacy ratio	16.1%	15.8%
經調整資本充足比率	Adjusted capital adequacy ratio	16.0%	15.7%
流動資金比率	Liquidity ratio	44.1%	36.5%

資本充足比率指本銀行、ICBC Asia Wa Pei Limited (前稱華比銀行)、ICBC (Asia) Nominee Limited、ICBCA (C.I.) Limited、友聯中國業務管理有限公司及華商銀行於二零零六年十二月三十一日及二零零五年十二月三十一日按香港銀行業條例附表三編製之綜合比率。

經調整資本充足比率指本銀行、ICBC Asia Wa Pei Limited、ICBC (Asia) Nominee Limited、ICBCA (C.I.) Limited、友聯中國業務管理有限公司及華商銀行於二零零六年十二月三十一日及二零零五年十二月三十一日按香港金融管理局頒佈之「維持充足資本應付市場風險」指引編製之綜合比率。經調整資本充足比率已計及於十二月三十一日之信貸及市場風險。

流動資金比率為本銀行及華商銀行截至二零零六年十二月三十一日止年度及二零零五年十二月三十一日止年度之財政年度內十二個月各曆月之平均流動資金比率之簡單平均數計算,並已遵照香港銀行條例附表四而編製。

The capital adequacy ratio represents the consolidated ratio of the Bank, ICBC Asia Wa Pei Limited (formerly known as Belgian Bank), ICBC (Asia) Nominee Limited, ICBCA (C.I.) Limited, UB China Business Management Company Limited and Chinese Mercantile Bank as at 31 December 2006 and 31 December 2005, computed in accordance with the Third Schedule of the Hong Kong Banking Ordinance.

The adjusted capital adequacy ratio represents the consolidated ratio of the Bank, ICBC Asia Wa Pei Limited, ICBC (Asia) Nominee Limited, ICBCA (C.I.) Limited, UB China Business Management Company Limited and Chinese Mercantile Bank 31 December 2006 and 31 December 2005, computed in accordance with the guideline "Maintenance of Adequate Capital Against Market Risks" issued by the Hong Kong Monetary Authority. The adjusted ratio takes into account both the credit and market risks as at 31 December.

The liquidity ratio is calculated as the simple average of each calendar month's average liquidity ratio for the twelve months of the financial year of the Bank and Chinese Mercantile Bank for the year ended 31 December 2006 and 31 December 2005, computed in accordance with the Fourth Schedule of the Hong Kong Banking Ordinance.

## 附加財務資料 Supplementary Financial Information

#### 扣減後之資本基礎組成部份 2

扣減後之資本基礎組成部份用作計算上述於十二月 三十一日之資本充足比率並填報予香港金融管理局分 析如下:

### **COMPONENTS OF CAPITAL BASE AFTER DEDUCTIONS**

The capital base after deductions used in the calculation of the above capital adequacy ratios as at 31 December and reported to the Hong Kong Monetary Authority is analysed as follows:

本集團

			r 来國 Group
		2006 千港元 HK\$'000	2005 千港元 HK\$'000
核心資本: 繳足普通股股本 普通股溢價 可轉換優先股股份溢價 儲備 扣除:商譽	Core capital: Paid-up ordinary share capital Ordinary share premium Convertible preference share premium Reserves Deduct: Goodwill	2,242,518 5,323,893 16,126 1,842,810 (951,787)	2,242,518 5,323,893 16,126 1,404,323 (936,520)
		8,473,560	8,050,340
合資格附加資本: 土地及土地權益之重估儲備 非持作買賣用途之證券	Eligible supplementary capital: Reserves on revaluation of land and interests in land Reserves on revaluation of holding of securities	1,368	18,917
重估儲備	not held for trading	33,346	(67,821)
已減值資產之組合減值準備 及法定儲備 永久次級債券 次級債券	Collective impairment allowances for impaired assets and regulatory reserves Perpetual subordinated debts Subordinated debt	615,919 3,488,960 4,038,990	561,611 1,930,612 3,408,163
合資格附加資本總額	Total eligible supplementary capital	8,178,583	5,851,482
扣減前之資本基礎總額	Total capital base before deductions	16,652,143	13,901,822
扣除: 持有附屬公司或控股公司之股份 對關連公司之風險承擔 持有非附屬公司百分之二十 或以上之股權 持有其他銀行及金融機構之 資本投資	Deductions: Shareholdings in subsidiaries or holding company Exposures to connected companies Equity investment of 20% or more in non-subsidiary companies Investment in the capital of other banks and financial institution	(79,806) (474,084) (14,508) (42,288)	(28,806) (580,761) (14,508)
扣減總額	Total deductions	(610,686)	(624,075)
扣減後之資本基礎總額	Total capital base after deductions	16,041,457	13,277,747

# Supplementary Financial Information

### 3 外幣持盤量

### 3 CURRENCY CONCENTRATIONS

倘每種貨幣佔總倉盤淨額 10% 或以上均為外幣時, 須披露外幣倉盤淨額。 The net position in a foreign currency is disclosed when the currency constitutes 10% or more of the total net position of all foreign currencies.

二零零六年 As at 31 December 2006 十二月三十一日

		本集團			
港元等值	Equivalent in Hong Kong dollars	美元 US\$ 千港元 HK\$'000	日圓 JPY 千港元 HK\$'000	Group 人民幣 RMB 千港元 HK\$'000	總計 Total 千港元 HK\$'000
現貨資產 現貨負債 遠期買入 遠期賣出 期權盤淨額	Spot assets Spot liabilities Forward purchases Forward sales Net option position	72,055,601 (60,871,421) 35,505,948 (45,486,539) 69,636	770,773 (344,128) 1,523,062 (1,821,707) (31,481)	296,608 (214,685) 13,141,674 (13,022,646)	73,122,982 (61,430,234) 50,170,684 (60,330,892) 38,155
長盤淨額	Net long position	1,273,225	96,519	200,951	1,570,695

二零零五年 十二月三十一日 As at 31 December 2005

		本集團					
		Group					
		美元	日圓	人民幣	總計		
		US\$	JPY	RMB	Total		
		千港元	千港元	千港元	千港元		
港元等值	Equivalent in Hong Kong dollars	HK\$'000	HK\$'000	HK\$'000	HK\$'000		
現貨資產	Spot assets	45,309,000	1,806,000	274,000	47,389,000		
現貨負債	Spot liabilities	(54,237,000)	(227,000)	(193,000)	(54,657,000)		
遠期買入	Forward purchases	17,817,000	420,000	1,485,000	19,722,000		
遠期賣出	Forward sales	(8,349,000)	(1,921,000)	(1,508,000)	(11,778,000)		
期權盤淨額	Net option position	(16,000)	(1,000)	_	(17,000)		
長盤淨額	Net long position	524,000	77,000	58,000	659,000		

期權盤淨額乃採用香港金融管理局批准之「模式使用者」方法計算。

The net options position is calculated using the model user approach which has been approved by the Hong Kong Monetary Authority.

### Supplementary Financial Information

### 分類資料

### (a) 客戶貸款

(i) 按行業分類之客戶貸款總額

### **SEGMENTAL INFORMATION**

#### (a) Loans and advances to customers

Gross loans and advances to customers by industry sector

本集團

		Group	
		2006	2005
		千港元	千港元
		HK\$'000	HK\$'000
在香港使用之貸款	Loans for use in Hong Kong		
工商及金融	Industrial, commercial and financial		
一物業發展	<ul> <li>Property development</li> </ul>	4,422,104	4,202,630
<b>-物業投資</b>	<ul> <li>Property investment</li> </ul>	13,304,411	10,554,322
一金融企業	<ul> <li>Financial concerns</li> </ul>	3,860,244	3,709,737
一股票經紀	<ul><li>Stockbrokers</li></ul>	147,042	91,305
一批發及零售業	<ul> <li>Wholesale and retail trade</li> </ul>	2,194,440	1,665,212
一土木工程	- Civil engineering works	409,532	830,649
一製造業	- Manufacturing	3,255,617	6,195,831
一運輸及運輸設備	- Transport and transport equipment	8,036,027	9,323,538
一電力、煤氣及通訊 一酒店、住宿及飲食業	Electricity, gas and telecommunications	936,168	1,140,181
一	<ul><li>Hotels, boarding house and catering</li><li>Others</li></ul>	1,121,759 4,796,105	1,232,911 5,136,568
一共吧	- Others	4,790,105	5,130,508
個人	Individuals		
- 購買 「居者有其屋計劃」、	<ul> <li>Loans for the purchase of flats in Home Ownership Scheme,</li> </ul>		
「私人參建居屋計劃」及	Private Sector Participation Scheme and		
「租者置其屋計劃」樓宇之貸款	Tenants Purchase Scheme	155,421	130,242
-購買其他住宅物業之貸款	<ul> <li>Loans for the purchase of other residential properties</li> </ul>	10,736,652	11,447,846
一信用咭貸款	<ul> <li>Credit card advance</li> </ul>	104,831	51,198
一其他	- Others	1,246,530	980,815
貿易融資 	Trade finance	5,574,619	5,501,227
在香港以外使用之貸款	Loans for use outside Hong Kong	14,179,903	6,105,075
		74,481,405	68,299,287

### 按區域分類之客戶貸款總額

於二零零六年十二月三十一日及二零零五 年十二月三十一日,本集團沒有單一在香 港以外的國家/地區佔有10%或以上的客 戶貸款、減值貸款及逾期貸款。編撰本分 析時並無計及與交易方處於不同國家之另 一方所作擔保之轉移風險。

Gross loans and advances to customers - by geographical

At 31 December 2006 and 31 December 2005, there is no single country or geographical area located outside Hong Kong constitutes 10% or more of the Group's advances to customers, impaired loans and overdue loans. In determining this analysis, the transfer of risk with respect to claims guaranteed by a party in a country, which is different from that of the counterparty has not been taken into account.

# Supplementary Financial Information

### 4 分類資料(續)

### (b) 跨境申索

本集團按地區分析跨境申索。編撰本分析時, 已計及與交易方處於不同國家之另一方所作擔 保之任何轉移風險。佔總跨境申索10%以上之 地區列示如下:

### 4 SEGMENTAL INFORMATION (continued)

### (b) Cross-border claims

The Group analyses cross-border claims by geographical area. In determining this analysis, it has been taken into account any transfer of risk with respect to claims guaranteed by a party in a country different from that of the counterparty. Those areas which constitute 10% or more of the aggregate cross-border claims are as follows:

		本集團			
		Group			
	1	銀行同業及 其他金融機構 Banks and other financial institutions 百萬港元 HK\$'million	公營機構 Public sector entities 百萬港元 HK\$'million	其他 Others 百萬港元 HK\$'million	總計 Total 百萬港元 HK\$'million
於二零零六年十二月三十一日	As at 31 December 2006				
亞太區(不包括香港) 北美及南美 歐洲	Asia Pacific excluding Hong Kong North and South America Europe	12,843 2,444 38,425	894 434 -	8,094 6,495 2,228	21,831 9,373 40,653
於二零零五年十二月三十一日	As at 31 December 2005				
亞太區(不包括香港) 北美及南美 歐洲	Asia Pacific excluding Hong Kong North and South America Europe	10,659 1,001 20,334	483 438 97	8,569 5,776 1,049	19,711 7,215 21,480

## 附加財務資料 Supplementary Financial Information

### 逾期、重整貸款及收回資產

### (a) 逾期貸款

本集團客戶貸款之逾期部份總額分析如下:

### **OVERDUE, RESCHEDULED ADVANCES AND REPOSSESSED ASSETS**

### (a) Overdue advances

The gross amounts of the Group's advances to customers which have been overdue are analysed as follows:

### 本集團 Group

		總貸款 Gross advances 千港元 HK\$'000	佔客戶貸款 百分比 Percentage of advances to customers	抵押品市值 Market value of collateral 千港元 HK\$'000	有抵押 金額 Secured amount 千港元 HK\$'000	無抵押 金額 Unsecured amount 千港元 HK\$'000	個別 減值準備 Individual impairment losses 千港元 HK\$'000
於二零零六年	At 31 December 2006						
十二月三十一日 六個月或以下但 超過三個月 一年或以下但	Six months or less but over three months One year or less but	95,707	0.1	104,466	68,006	27,701	17,174
超過六個月	over six months	71,967	0.1	39,934	32,872	39,095	24,575
超過一年	Over one year	31,716	0.0	11,903	7,848	23,868	25,921
		199,390	0.2	156,303	108,726	90,664	67,670
於二零零五年	At 31 December 2005						
十二月三十一日 六個月或以下但	Six months or less but						
超過三個月	over three months	105,922	0.2	50,134	26,060	79,862	41,454
一年或以下但	One year or less but	,		,	,	,	,
超過六個月	over six months	94,553	0.1	22,797	12,039	82,514	69,171
超過一年	Over one year	136,180	0.2	21,114	13,326	122,854	107,994
		336,655	0.5	94,045	51,425	285,230	218,619

# Supplementary Financial Information

### 逾期、重整貸款及收回資產(續)

### (a) 逾期貸款(續)

本集團商業票據之逾期部份總額分析如下:

### **OVERDUE, RESCHEDULED ADVANCES AND** REPOSSESSED ASSETS (continued)

#### (a) Overdue advances (continued)

The gross amounts of the Group's trade bills which have been overdue are analysed as follows:

### 本集團 Group

		總貸款 Gross advances 千港元 HK\$'000	佔客戶貸款 百分比 Percentage of advances to customers	抵押品市值 Market value of collateral 千港元 HK\$'000	有抵押 金額 Secured amount 千港元 HK\$'000	無抵押 金額 Unsecured amount 千港元 HK\$'000	個別 減值準備 Individual impairment losses 千港元 HK\$'000
於二零零六年	At 31 December 2006						
十二月三十一日							
六個月或以下但 超過三個月	Six months or less but over three months	2,361	0.0	2,152	2,152	209	
一年或以下但	One year or less but	2,301	0.0	2,132	2,132	209	_
超過六個月	over six months	_	0.0	_	_	_	_
超過一年	Over one year	1,444	0.0	-	-	1,444	1,444
		3,805	0.0	2,152	2,152	1,653	1,444
於二零零五年	At 31 December 2005						
十二月三十一日							
六個月或以下但	Six months or less but	1 440	0.0	0.005	1 110		1 440
超過三個月	over three months	1,440	0.0	2,295	1,440	_	1,440
一年或以下但 超過六個月	One year or less but over six months	1,864	0.0	_	=	1,864	1,962
超過一年	Over one year	1,004	0.0	-	-	1,004	1,502
		3,304	0.0	2,295	1,440	1,864	3,402

於二零零六年十二月三十一日及二零零五年 十二月三十一日,並無逾期超過三個月之銀行 同業及其他金融機構貸款及債券。

At 31 December 2006 and 31 December 2005, there were no advances to banks and other financial institutions and debt securities which were overdue for over three months.

# Supplementary Financial Information

### 逾期、重整貸款及收回資產(續)

### **OVERDUE, RESCHEDULED ADVANCES AND** REPOSSESSED ASSETS (continued)

### (b) 重整貸款

### (b) Rescheduled advances

		<b>本集</b> 團			
			G	roup	
		<b>佔客戶貸款</b>			佔客戶貸款
			<b>百分比</b> 百分		
		2006	Percentage of	2005	Percentage of
		千港元	advances	千港元	advances
		HK\$'000	to customers	HK\$'000	to customers
重整客戶貸款	Rescheduled advances to customers	43,044	0.1	68,749	0.1

根據修訂後還款條款逾期超過三個月之重整貸 款已列入上文(a)段之逾期貸款分析內。

於二零零六年十二月三十一日及二零零五年 十二月三十一日,並無重整銀行同業及其他金 融機構之貸款。

(c) 其他逾期資產

Rescheduled advances which have been overdue for more than three months under the revised repayment terms are included in the analysis of overdue advances in (a) above.

At 31 December 2006 and 31 December 2005, there were no rescheduled advances to banks and other financial institutions.

水佳圃

#### (c) Other overdue assets

		平集圈 Group	
		2006 千港元 HK\$'000	2005 千港元 HK\$'000
應計利息 一六個月或以下但超過三個月 一一年或以下但超過六個月 一超過一年	Accrued interest  - Six months or less but over three months  - One year or less but over six months  - Over one year	320 1 1	105 - 2
重整資產	Rescheduled assets	322 12	107 152
		334	259

### (d) 收回資產

於二零零六年十二月三十一日,本集團之收回 資產之估計市值為37,065,000港元(二零零五: 9,110,000港元)。

### (d) Repossessed assets

At 31 December 2006, the estimated market value of the repossessed assets of the Group amounted to HK\$37,065,000 (2005: HK\$9,110,000).

# 附加財務資料 Supplementary Financial Information

### 6 風險管理

本集團已釐定一系列關於辨識、釐定、控制及監察風險因素(包括信貸、流動資金、市場、息率、營運和法律及規管風險)之策略及步驟。管理層及相關功能委員會定期評審該等策略及步驟,而本集團之內部稽核部亦會進行定期審查,確保能符合該等策略及步驟。

#### (a) 信貸風險管理

信貸風險乃指本集團之借款人或交易方未能或 不願意履行其還款責任之風險。本集團已制訂 多項標準、政策及程序,並設立指定職能部門 控制及監察有關風險。

本集團深明信貸風險管理必須妥善有效,方可取得業務增長及提高本集團之資源效益。管理層不時檢討、更新及改良各項信貸政策及系統以識辨、釐定及監控各項信貸風險。該過程確保本集團信貸業務審慎和有競爭力,並有助及早察覺及解決其潛在問題。隨著本銀行擴大對中小企業融資和零售業務,本銀行的信貸風險監控和策略也作出相應調整。

本集團高層次之信貸政策方針,由相關功能委員會負責制定、審閱及定期更新,至於重大問題則由董事會權衡市場及規管發展,再配合日常審批情況及業務發展等因素,加以制定、檢討及定期修訂。所有該等信貸政策、程序及慣例(隨著不斷改進、更新、審核及修訂)被列入信貸審批政策及補充借貸產品手冊以供內部控制及規管。鑑於Basel II資本協定已於二零零七年實施,本集團已調整信貸風險政策和措施,以符合Basel II和香港金融管理局所發出的最新相關指引。

信貸授權乃授予個別批核人,以維持效率及競爭性。除小企業貸款及消費貸款外,概無任何商業批款人可單獨審批任何貸款。本集團一般要求「雙重」審批程序,而貸款建議須得到業務部門及信貸功能部之共同審批。信貸功能部批核人於本銀行之信貸委員會亦派有代表,而信貸委員會負責審批所有信貸政策及大額貸款。只有已獲信貸委員會審批之貸款建議才會於有需要時呈交行政總裁批核。

#### 6 RISK MANAGEMENT

The Group has established policies and procedures for the identification, measurement, control and monitoring of risk factors (including credit, liquidity, market, interest rate, operational, legal and compliance risks). The management and the relevant functional committees review these policies and procedures on a regular basis, and the Group's Internal Audit Department also performs regular checks to ensure due compliance with policies and procedures.

### (a) Credit risk management

Credit risk is the risk that a borrower or a counterparty of the Group will be unable or unwilling to honour a repayment obligation. The Group has standards, policies, procedures and designated functional departments in place to control and monitor these risks.

The Group recognizes that sound credit risk management is essential to business growth and maximization of the return on Group resources employed. The management has been reviewing, revising and refining credit policies and system to identify, measure, monitor and control risks inherent in lending business. This process ensures competitiveness, prudence and early detection of deteriorating risk. As the Group claims a larger market share in SMEs and retail business, credit policies and practice apposite to their risk monitoring are designed in tandem.

High-level credit policies of the Group are set, reviewed and constantly updated by the relevant functional committees, and for prominent issues, by the Board of Director to take balanced accounts of the dynamic market situation, regulatory development, the Group's usual prudent lending practices and the latest business strategies. All these credit policies, processes and practices, as they are developed, updated, reviewed and revised, are written into credit manuals and supplementary lending product manuals for internal control and compliance purposes. As the Basel II capital accord comes into effect in 2007, the Group has been and shall be adjusting and implementing credit policies and practice to be in line with relevant Basel II guidelines and those released by the Hong Kong Monetary Authority (HKMA) for Basel II purposes.

Credit authorities are delegated to individual approvers for maintaining efficiency and competitiveness. Except for small business loans and consumer loans, no business originator can singly approve any loan. The Group generally requires "Dual" approval whereby loan proposals shall require the approval by the business line and credit function jointly. Credit Function approvers also sit prominently in the Bank's Credit Committee, which approve all credit policies and large loans. Only the loan proposals approved by Credit Committee would be submitted to CEO for signature where it is needed.

### Supplementary Financial Information

#### 6 風險管理(續)

### 信貸風險管理(續)

信貸風險管理部門乃本銀行授權執行信貸政策 之中央部門。此外,該部門亦提供獨立信貸評 估、審批後信貸管理及其他信貸監控等,務求 信貸過程符合管理層制訂之信貸政策及指引。 除獨立信貸評估及分層審批過程外,信貸風險 管理部亦就特定貸款組合或營運單位進行定期 信貸審核。為了保持獨立性,本銀行信貸風險 管理部直接向獨立於業務之副總經理負責。

管理層竭盡所能,致力監控貸款組合之質素及 表現。一套符合 Basel II 要求的信貸評級標準, 以十五級分類監察貸款組合質素的改變。集團 也注視並防範風險集中的情況。經過多年內部 數據累積後,預期本集團將可更進一步利用信 貸統計數據,計算拖欠還款之機會率, 及實踐 其他信貸風險管理程式。而新信貸級模式將成 為其主要部分。目前而言,集團的信貸風險管 理是採用 Basel II 的標準法,也因此而建立了一 個自動化系統,抽取最準確可靠的客戶信貸資 料計算資本充足率。

### 流動資金風險管理

流動資金風險乃指本集團於財務責任到期時未 能償債之風險。因此,流動資金風險管理可確 保本集團具備充足之現金流,務求以具成本效 益之方法應付一般及突發情況下之任何財務責 任,並同時遵守一切監管規定。為管理流動資 金風險,本集團已制定資產及流動資金管理政 策,並經由相關功能委員會審閱,及得到董事 會批核。2006年見證了本集團的客戶貸款得 到了穩定的客戶存款支援。本集團緊密管理及 預測流動資金流向,務求讓財資部及相關功能 委員會按照市況波動迅速行動,並且及時實行 應變計劃。本集團每一季做壓力測試,以評估 或然融資需求及採取相應補救措施。本集團繼 續發掘及拓展多項融資渠道,以充分把握業務 擴充機會。母公司中國工商銀行在加強本銀行 流動資金能力上提供之支持,保證本銀行有雄 厚資金實力。於截至二零零六年十二月三十一 日,本集團擁有總額達約129億港元已發行存 款證,以爭取長期資金。

二零零六年之流動資金狀況依然充裕,平均 流動資金比率為44.1%(二零零五年平均: 36.5%),遠高於最低25%之法定要求。

### RISK MANAGEMENT (continued)

#### Credit risk management (continued)

Credit Risk Management Department is the centralized department in the Bank mandated to carry out credit policies. It performs independent credit assessment, post-approval credit administration and other credit control functions to ensure that the credit process complies with credit policies and guidelines laid down by the management. Apart from the independent credit assessment and matrix approval process, regular credit audits are conducted on specific loan portfolio or operating units in the credit process. To maintain its independence, the Credit Risk Management Department of the Bank has a direct reporting line to a Deputy General Manager independent of business.

The management spares no efforts in monitoring the quality and behavior of the loan portfolio. A new 15-grade credit rating system built on Basel II - complaint attributes is in use to track the healthiness of the Group's credit portfolio. Concentration risk. where applicable, is heeded and guarded. With internal data being constantly enriched through years of experience, it is expected that the Group could make further use of the credit statistics to profile and track down credit risk migration, to measure loan default probabilities and to practise other credit risk management processes, of which the new credit rating model is substantially an integral part. For the time being, the Group manages its credit risk on the basis of the standardized approach of Basel II, for which the Group invests in and implements an automated system that draws into the Group's prime database for data integrity.

### Liquidity risk management

Liquidity risk is the risk that the Group cannot meet its financial obligations as and when they fall due. Liquidity risk management is therefore to ensure adequate cash flows to meet all financial obligations under both normal and contingency circumstances in a cost-effective manner and within regulatory requirements. To manage liquidity risk, the Group has established asset and liquidity management policies that generally call for approval by the Board of Directors. Usage and sources of fund are constantly reviewed by the relevant departments and functional committees. 2006 witnessed the Group's loan assets adequately supported by stable customer deposits. Liquidity is also forecasted regularly to enable Treasury and Markets ("T&M") and the relevant functional committee to act proactively according to changing market conditions. Stress tests are quarterly performed to assess contingent funding needs, for which corresponding remedial measures will be taken, if deemed necessary. The Group continues to explore and diversify funding channels to capitalise on business expansion opportunities, as and when they arise. Though not extensively used by us, concrete funding availability is proven from the parent company, ICBC, in strengthening our liquidity capability. The Group keeps on with relevant initiatives and with investment in systems to strengthen its liquidity risk management. As at 31 December 2006, the Group has a total of approximately HKD12.9 billion certificates of deposit issued to secure longer term funding.

The liquidity position remained affluent throughout 2006 with an average liquidity ratio at 44.1% (Average for 2005: 36.5%), which was well above the statutory requirement of 25%.

### Supplementary Financial Information

### 6 風險管理(續)

#### (c) 資本管理

本集團透過管理其資本,以有效執行其策略性業務計劃,及支援其增長及投資。本集團在二零零六年六月發行二億八仟萬美元次級債券以應付集團的資本需要。本集團於二零零六年十二月三十一日之資本基礎水平及資本比率保持穩健,相信資本充足比率將維持在遠高於Basel II法定最低要求。本集團於二零零六年十二月三十一日之經調整一級及總資本充足比率分別為8.5%及16.1%。本集團不時調整其業務策略以優化其風險回報組合。集團將於二零零七年內,經由董事局參與和監察,分階段訂立資本計劃和策略,以符合Basel II精神及HKMA指引。

### (d) 市場風險管理

市場風險是指資產、負債及資產負債表外持倉額之市場息率及價格出現變動而導致之盈虧風險。一般而言,本集團之市場風險與外匯、債券及衍生工具之持倉額相關。大部分在資產負債表外之衍生工具持倉額源自執行客戶指令及用作對沖之持倉額。自二零零六年下半年開始,本集團開始作出小量新股投資。

此外,多項可靠的財資系統及其新增功能已獲 採用,以進一步加強監管及監管各個職能。

於截至二零零六年十二月三十一日止期間,本集團源自市場風險相關業務之平均每日收益為694,000港元(二零零五年:324,000港元),而每日收益之標準偏差為977,000港元(二零零五年:573,000港元)。本集團逐步穩健地增加擴闊其市場風險活動,以輔補一直以來依賴貸款資產帶來收入。

### 6 RISK MANAGEMENT (continued)

#### (c) Capital management

The Group manages its capital to execute its strategic business plans and support its growth and investments in an efficient way. New subordinated debts for US\$280 million were raised in June 2006 to prepare for the Group's capital needs. The Group level of capital base and capital ratio as at 31 December 2006 continued strong, with capital adequacy ratios likely well above the Basel II regulatory requirements. The Group adjusted Tier 1 and total capital adequacy ratios were 8.5% and 16.1%, respectively as at 31 December 2006. The Group adjusts its business strategy from time to time to optimize its risk-return profile. In this respect, capital planning and policy will be enhanced in phases, with Board participation and oversight in the course of 2007 in line with Basel II spirit and latest HKMA recommendations.

#### (d) Market risk management

Market risk is the risk that market rates and prices on assets, liabilities and off-balance sheet positions change, thus causing profits or losses. Generally, the Group market risk is associated with its positions in foreign exchange, debt securities and derivatives. Most off-balance sheet derivative positions arise from the execution of customer-related orders and positions taken for hedging purpose. Since the second half of 2006, the Group has begun to take trading positions in shares at the time of their respective IPO process.

Market risk exposure for different types of transactions is managed within risk limits and guidelines approved by the management and the Asset and Liability Management Committee ("ALCO"), and for prominent issues, by the Board of Directors. Exposures are measured and monitored against limits on positions, stop-loss, value-at-risk, sensitivity, delta, gamma, etc. Daily risk monitoring is carried out by an independent Middle Office Department, which ensures all dealing activities are conducted within approved limits. The Group market risk exposures are reviewed by the ALCO and the Risk Management Committee. All exceptions to limits are reported to the ALCO. Stress tests are performed regularly to estimate the possible losses under extreme circumstances. The Group's Internal Audit Department also performs regular review and testing on dealing activities to ensure compliance with all internal guidelines.

Besides, various reputable treasury systems and their upgraded versions are being used to further strengthen the functions of control and monitoring.

The average daily revenue earned from the Group market risk related activities during the year ended 31 December 2006 was HK\$ 694,000 (2005: HK\$324,000) and the standard deviation for such daily revenue was HK\$977,000 (2005: HK\$573,000). The Group gradually increases and broadens its market risk activities within commensurate proportion to complement its reliance on loan assets for revenue.

# Supplementary Financial Information

#### 風險管理(續) 6

### 市場風險管理(續)

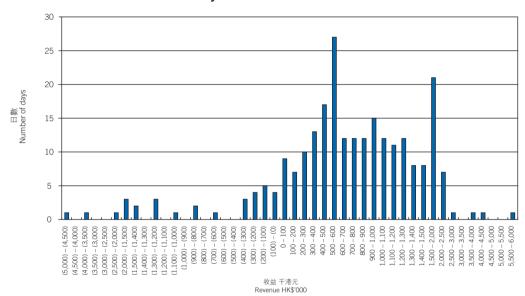
下列統計圖表列示本集團源自市場風險活動之 每日收益於二零零六年及二零零五年之分佈情

### RISK MANAGEMENT (continued)

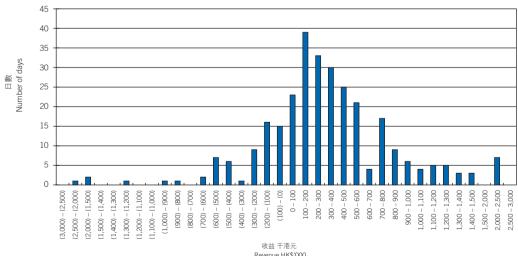
### Market risk management (continued)

The following histograms show the frequency distribution of daily revenues related to market risk activities of the Group in 2006 and

### 截至二零零六年十二月三十一日止年度 For the year ended 31 December 2006



### 截至二零零五年十二月三十一日止年度 For the year ended 31 December 2005



### Supplementary Financial Information

### 6 風險管理(續)

### (e) 利率風險管理

利率風險乃指由於市場利率變動而對本集團的 狀況造成不利影響之風險。利率風險主要源自 期限錯配和計息資產及負債及收益曲線變動。

本集團透過資產負債表內和外之利率對沖工具管理其利率風險。對沖業務之有效性定期根據香港會計準則第39號之規定定期進行評估。利率風險亦根據資產及負債委員會批准及監控之風險限制管理,風險管理部亦會參與。本集團之利率風險倉盤,需定期向風險管理委員會匯報,並由其仔細審查。更進一步于每月或每季作出壓力測試,以肯定本集團未有涉及過度的利率風險。

用以購買港元資產之外幣資金,一般會採用掉 期或遠期貨幣兑換合約,以中和外匯風險。本 集團將於二零零七年內裝置先進的系統,務使 集團提高其利率風險管理的能力。

### (f) 營運風險管理

#### 6 RISK MANAGEMENT (continued)

#### (e) Interest rate risk management

Interest rate risk is the risk that the Group's position may be adversely affected by a change in market interest rates. Interest rate risk arises mainly from the maturity mismatch of interest bearing assets and liabilities and yield curve movement.

The Group manages its interest rate risk by way of entering into on or off balance sheet interest risk hedging instruments. The effectiveness of the hedging activities is assessed regularly in accordance with the Hong Kong Accounting Standard 39. Interest rate risk exposure is managed within risk limits approved and monitored by ALCO with the participation of the Risk Management Department. The Group interest rate risk position is further regularly reported to and scrutinized by the Risk Management Committee. In addition, stress tests are done monthly and quarterly to assure against excessive exposures in our interest sensitive activities.

Foreign currency funding used to fund Hong Kong dollar assets is normally hedged using currency swaps or forward exchange contracts to neutralize foreign exchange risk. With the implementation of more sophisticated software expected in 2007, the Group will be in an even better position to handle its interest rate risk.

### (f) Operational risk management

Operational risk is the risk of unexpected financial losses resulting from inadequate or failed internal processes, people, systems and from external events. It is inherent to every business organization and covers a wide spectrum of issues. Enhanced efforts in identifying and understanding the underlying operational risks in processes are taken. Such risk is mitigated through the implementation of comprehensive internal control systems, adequate insurance cover, offshore computer back-up sites and contingency plans with periodic drills. The Group's Internal Audit Department also plays an important role in detecting any deviations from operating procedures and identifying weaknesses at all operating levels independently and objectively. Pursuit of an operational risk management policy and system matching Basel II principles will continue into 2007 that should help improve the Group's operational control and customer services.

### 附加財務資料 Supplementary Financial Information

#### 風險管理(續) 6

### 法律及規管風險管理

法律及合規風險乃本集團因違反或不符合所有 與經營業務有關之適用法律、規則、內部政策 而可能遭受之法律及法規制裁、財務虧損或名 譽損失。

法律及合規部為一獨立部門,並負債就法律與法 規發展給予管理層意見與及協助其制定政策、 程序及建立監控系統以確保符合法律與法規要 求。該部門會進行定期合規檢查,以使本集團 能洞悉任何潛在違規事項並及時採取補救措 施。該部門亦每月發佈公告及定期安排培訓以 豐富全體職員的法律與法規之知識,並就違規 事項及法律與法規發展向風險管理委員會作出 定期報告。

### RISK MANAGEMENT (continued)

#### Legal and compliance risk management

Legal and compliance risk is the prospective risk of legal and regulatory sanctions, financial loss, or reputation loss that the Group may suffer as a result of violations of, or non-compliance with, all applicable laws, regulations, internal policies with respect to the conduct of business.

Legal and Compliance Department is an independent department and is charged with the responsibility to advise the management on legal and regulatory developments and assist them in establishing policies, procedures and monitoring program to ensure compliance with the legal and regulatory requirements. It conducts regular compliance reviews so that the Group can identify any potential non-compliance issue and take remedial action on a timely basis. It also issues monthly bulletin and arranges regular training to enrich the knowledge of all staff in the legal and regulatory requirements. Furthermore, it also reports on a regular basis, non-compliance matters and legal and regulatory developments to the Risk Management Committee.

### 股東週年大會通告

### Notice of Annual General Meeting

茲通告中國工商銀行(亞洲)有限公司(「本銀行」)訂於二零 零十年五月十日(星期四) | 午十時正假座香港中環花園道 三號中國工商銀行大廈三十三樓舉行股東週年大會,以討 論下列事項:

- 一、 省覽截至二零零六年十二月三十一日止年度之經審核 賬項及董事會與核數師之報告書。
- 二、 宣佈派發末期股息。
- 三、 選舉董事。
- 四、 通過截至二零零六年十二月三十一日止年度之董事袍
- 五、 委聘安永會計師事務所為本銀行之核數師,並授權董 事釐定其酬金。

考慮及酌情以特別事項方式通過下列普通決議案(不論是否 予以修訂):

#### 六、「動議

- (a) 在下文(b)段之規限下,一般及無條件地授權及 批准本銀行董事會行使本銀行之組織章程細則 第142節所載的權力,以給予普通股持有人權 利,就本銀行可能於直至第六項普通決議案獲 通過日期後第五年所舉行的股東週年大會(包括 該日)止的任何期間所可能宣佈或派發的全部或 部分股息(包括(惟不限於)任何末期及/或中期 股息)(為免生疑,股息亦包括就截至二零零六 年十二月三十一日止年度所宣佈或派發的任何 股息),選擇收取本銀行股本中每股面值2.00港 元、已入賬列作繳足股款的新普通股,以代替 其部分或全部現金股息,並採取所有與本銀行 之組織章程細則有關的措施(包括惟不限於本銀 行之組織章程細則第142節所述的措施);及
- (b) 本銀行董事會須按照本銀行之組織章程細則有 關的措施(包括惟不限於本銀行之組織章程細則 第142節所述的措施)行使上述權力,致使(其 中包括)選擇收取新普通股的股東有權收取有關 總面值盡可能接近彼本應收取現金股息價值的 普诵股,惟不超過現金股息的價值,有關價值 乃按本銀行之組織章程細則第142節計算。」

NOTICE IS HEREBY GIVEN that the Annual General Meeting of the Members of Industrial and Commercial Bank of China (Asia) Limited (the "Bank") will be held at 33/F., ICBC Tower, 3 Garden Road, Central, Hong Kong on Thursday, 10 May 2007 at 10:00 a.m. for the following purposes:

- To receive and consider the audited Statement of Accounts and the Reports of the Directors and of the Auditors for the year ended 31 December 2006.
- To declare a final dividend.
- 3. To elect Directors.
- To approve the payment of Directors' fees for the year ended 31 December 2006.
- To appoint Ernst & Young as the Auditors of the Bank and to authorize the Directors to fix their remuneration.

To consider and, if thought fit, pass with or without amendments the following Ordinary Resolutions by way of special business:

#### "THAT

- (a) subject to paragraph (b) below, the exercise by the Board of Directors of the Bank of the power contained in Article 142 of the Articles of Association of the Bank to offer ordinary shareholders the right to choose to receive new ordinary shares of HK\$2.00 each in the capital of the Bank, which are credited as fully paid up, instead of the whole or part of their cash dividend, in respect of some or all of the dividends (including, without limitation, any final and/or interim dividends) which may be declared or paid in any period up to and including the Annual General Meeting of the Bank which is held in the fifth year after the date on which this Ordinary Resolution 6 is passed (including, for the avoidance of doubt, any dividends which may be declared or paid in respect of the financial year ended 31 December 2006), and to take all actions in connection therewith contemplated in the Articles of Association of the Bank (including. without limitation, Article 142), be and is hereby generally and unconditionally authorized and approved; and
- such power shall be exercised by the Board of Directors of the Bank in accordance with the Articles of Association of the Bank (including, without limitation, Article 142) such that, amongst other things, a shareholder who accepts an offer to receive new ordinary shares will be entitled to receive ordinary shares the total relevant value of which is as near as possible to the value of the cash dividend he would otherwise have received, but not more than the value of such cash dividend, such relevant value being calculated in accordance with Article 142."

### 股東週年大會通告 Notice of Annual General Meeting

#### →、「動議

- (a) 在下文(b)段之規限下,一般及無條件地批准本 銀行董事會於有關期間(按下文之定義)內,行 使本銀行一切權力以配發、發行及處理本銀行 股本中之額外股份,及作出或授出將須或可能 須行使上述權力之售股建議、協議或認股權(包 括可轉換為本銀行股份之認股權證、債券及公 司債券);
- (b) 本銀行董事會根據本文第(a)段所述之批准而配 發或同意有條件或無條件配發(不論是否根據認 股權或其他方式)本銀行股本中之股份總額(根 據(i)供股(按下文之定義);(ii)因根據本銀行任 何認股權證或可轉換為本銀行股份之證券之條 款行使認購權或換股權;(iii)根據本銀行之組 織章程細則不時進行之任何以股代息或類似安 排,以配發股份代替股份的全部或部分股息; 或(iv)根據任何認股權計劃或當時授納之類似 安排,以向本銀行及/或其附屬公司之僱員授 予或發行本銀行股份或認購本銀行股份權利除 外),不得超過本銀行於本決議案通過之日已發 行股本面值總額之20%,而上述批准亦須受此 數額限制;及

#### (c) 就本決議案而言:

「有關期間」乃指由本決議案通過之日起至下列 任何一項較早發生之期間:

- 本銀行下屆股東週年大會結束時;
- 依照本銀行之組織章程細則或公司條例規 定本銀行須召開下屆股東週年大會期限屆 滿之日;或
- (iii) 本決議案所授予之權力經由本銀行股東在 股東大會上通過普通決議案將之撤銷或修 訂之日。

「供股」乃指於本銀行董事會在指定之期間內, 向某一指定記錄日期名列於股東名冊內之本銀 行股份持有人,按其當時持股比例或股份類別 提呈發售本銀行股份(惟本銀行董事可在必要或 權宜時就零碎股權或經考慮適用於本銀行之任 何地區之法例所定之任何限制或責任,或任何 認可管制機構或證券交易所之規定,取消此方 面之權利或另作安排)。」

#### "THAT

- (a) subject to paragraph (b) below, the exercise by the Board of Directors of the Bank during the Relevant Period (as defined below) of all the powers of the Bank to allot, issue and deal with additional shares in the capital of the Bank, and to make or grant offers, agreements or options (including warrants, bonds and debentures convertible into shares of the Bank) which would or might require the exercise of such powers, be and is hereby generally and unconditionally approved;
- the aggregate nominal amount of shares in the capital of the Bank allotted or agreed conditionally or unconditionally to be allotted (whether pursuant to an option or otherwise) by the Board of Directors of the Bank pursuant to the approval in paragraph (a) above, otherwise than pursuant to (i) a Rights Issue (as defined below); (ii) the exercise of rights of subscription or conversion under the terms of any warrants of the Bank or any securities which are convertible into shares of the Bank: (iii) any scrip dividend or similar arrangement providing for the allotment of shares in lieu of the whole or part of a dividend on shares of the Bank pursuant to the Articles of Association of the Bank from time to time; or (iv) any option scheme or similar arrangement for the time being adopted for the grant or issue to employees of the Bank, and/or any of its subsidiaries of shares or rights to acquire shares of the Bank, shall not exceed 20% of the aggregate nominal amount of the issued share capital of the Bank as at the date of passing of this Resolution and the said approval shall be limited accordingly; and
- for the purpose of this Resolution:
  - "Relevant Period" means the period from the passing of this Resolution until whichever is the earlier of:
  - the conclusion of the next Annual General Meeting of the Bank.
  - the expiration of the period within which the next Annual General Meeting of the Bank is required by the Articles of Association of the Bank or the Companies Ordinance to be held; or
  - (iii) the revocation or variation of the authority given under this Resolution by an ordinary resolution of the shareholders of the Bank in general meeting.

"Rights Issue" means an offer of shares of the Bank open for a period fixed by the Board of Directors of the Bank to holders of shares of the Bank whose names appear on the register of members of the Bank on a fixed record date in proportion to their then holdings of such shares or class thereof (subject to such exclusions or other arrangements as the Directors of the Bank may deem necessary or expedient in relation to fractional entitlements or having regard to any restrictions or obligations under the laws of, or the requirements of any recognized regulatory body or any stock exchange in, any territory applicable to the Bank)."

### 股東週年大會通告

### Notice of Annual General Meeting

#### 八、「動議

- (a) 在下文(b)段之規限下,一般及無條件地批准本 銀行董事會於有關期間(按下文之定義)內,在 符合所有適用法例及不時修訂之香港聯合交易 所有限公司證券上市規則之規定下,行使本銀 行一切權力購回本銀行股本中之股份;
- (b) 本銀行根據上文(a)段所述之批准可能購回之本銀行股本中之股份面值總額,不得超過本銀行於本決議案通過之日已發行股本面值總額之10%,而上述批准亦須受此數額限制;及
- (c) 就本決議案而言:

「有關期間」乃指由本決議案通過之日起至下列 任何一項較早發生之期間:

- (i) 本銀行下屆股東週年大會結束時;
- (ii) 依照本銀行之組織章程細則或公司條例規 定本銀行須召開下屆股東週年大會期限屆 滿之日:或
- (iii) 本決議案所授予之權力經由本銀行股東在 股東大會上通過普通決議案將之撤銷或修 訂之日。|
- 九、「動議待載列於召開本大會之通告(「本通告」)(本決議案為其一部分)內之第七及第八項普通決議案獲通過後,擴大根據本通告所載列之第七項普通決議案所授予本銀行董事根據其時生效之一般性授權,以配發、發行及處理本銀行額外股份之權力,將相當於本銀行根據本通告所載列之第八項普通決議案所授出之授權而購回之本銀行股本之股份總面值納入其中,惟購回股份之數額不得超過本銀行於普通決議案通過之日已發行股本面值總額之10%。」

### 十、「動議

(a) 在香港聯合交易所有限公司上市委員會批准根據認股權計劃(註有「A」字樣之副本已提呈本大會並由大會主席簽署以資識別)(「認股權計劃」),而授出之認股權獲行使而將予發行之本銀行股本中每股面值2.00港元之普通股股份(「股份」)上市及買賣之情況下,批准及採納認股權計劃:及

#### 8. "**THAT**

- (a) subject to paragraph (b) below, the exercise by the Board of Directors of the Bank during the Relevant Period (as defined below) of all the powers of the Bank to repurchase shares in the capital of the Bank, subject to and in accordance with all applicable laws and the requirements of the Rules Governing the Listing of Securities on The Stock Exchange of Hong Kong Limited as amended from time to time, be and is hereby generally and unconditionally approved:
- (b) the aggregate nominal amount of shares in the capital of the Bank which may be repurchased by the Bank pursuant to the approval in paragraph (a) above shall not exceed 10% of the aggregate nominal amount of the issued share capital of the Bank as at the date of passing of this Resolution, and the said approval shall be limited accordingly; and
- (c) for the purpose of this Resolution:
  - "Relevant Period" means the period from the passing of this Resolution until whichever is the earlier of:
  - the conclusion of the next Annual General Meeting of the Bank:
  - (ii) the expiration of the period within which the next Annual General Meeting of the Bank is required by the Articles of Association of the Bank or the Companies Ordinance to be held; or
  - (iii) the revocation or variation of the authority given under this Resolution by an ordinary resolution of the shareholders of the Bank in general meeting."
- 9. "THAT, conditional upon the passing of the Ordinary Resolution Nos. 7 and 8 as set out in the notice convening this Meeting of which this Resolution forms part (the "Notice"), the general mandate granted to the Directors of the Bank and for the time being in force to exercise the powers of the Bank to allot, issue and deal with additional shares pursuant to the Ordinary Resolution No. 7 set out in the Notice be and is hereby extended by the addition thereto of an amount representing the aggregate nominal amount of shares in the capital of the Bank repurchased by the Bank under the authority granted to the Board of Directors of the Bank pursuant to the Ordinary Resolution No. 8 set out in the Notice, provided that such amount of shares so repurchased shall not exceed 10% of the aggregate nominal amount of the issued share capital of the Bank as at the date of the said Ordinary Resolution."

### 10. "**THAT**

(a) conditional upon the Listing Committee of The Stock Exchange of Hong Kong Limited granting approval of the listing of, and permission to deal in, any ordinary shares in the capital of the Bank with a nominal value of HK\$2.00 each (the "Shares") which may fall to be issued pursuant to the exercise of options to be granted under the share option scheme, a copy of which has been produced to this Meeting marked "A" and signed by the chairman of this Meeting for the purpose of identification (the "Share Option Scheme"), the Share Option Scheme be and is hereby approved and adopted; and

### 股東週年大會通告 Notice of Annual General Meeting

(b) 董事獲授權根據認股權計劃向合資格人士授出 認股權,及根據認股權計劃之條款及條件,於 任何據此而授出之任何認股權獲行使而配發及 發行股份,並就認股權計劃生效及進行彼等 酌情認為必須、應當及適宜之行動、事宜及事 項。|

> 承董事會命 公司秘書 鄭佩玲

香港,二零零七年三月二十日

#### 附註:

- 有權出席大會並於會上投票之股東均有權委派一名或最多兩 名受委代表代其出席及投票表決。倘超過一名受委代表獲委 任,則須就獲委任之每名受委代表列明股份之數目及類別。 受委代表毋須為本銀行之股東。
- 代表委任表格,連同經簽署之授權書或其他授權文件(如有) 或經由公證人簽署證明之有關授權書,須於大會或其任何續 會指定舉行時間四十八小時前交回本銀行之股份過戶登記 處,登捷時有限公司,地址為香港灣仔皇后大道東二十八號 金鐘匯中心二十六樓,方為有效。填妥及交回代表委任表格 後,股東仍可親自出席大會或其任何續會,並於會上投票。
- 本銀行將由二零零七年五月三日(星期四)至二零零七年五 月十日(星期四)(包括首尾兩天),暫停辦理股份過戶登記 手續。為符合資格享有是次股息分派,過戶表格連同有關股 票,須於二零零七年五月二日(星期三)下午四時正前送抵本 銀行之股份過戶登記處登捷時有限公司,地址為香港灣仔皇 后大道東二十八號金鐘匯中心二十六樓。
- 載有關於第三項普通決議案、第六項普通決議案、第八項普 通決議案和第十項普通決議案之説明函件,將寄發予本銀行
- 就上述第七及第八項普通決議案,本銀行現正按照公司條例 及香港聯合交易所有限公司證券上市規則徵求股東批准一般 授權,以便本銀行有需要發行新股份或購回本銀行任何現有 股份時,本銀行董事會可靈活運用酌情權配發及發行最多達 本銀行已發行股本20%之股份, 連同本銀行根據第八項普通 決議案所述之一般授權購回之股份數目(詳情載述於第七、 八及九項普通決議案)。

於本通告刊發日期,董事會成員包括執行董事朱琦先生、 黃遠輝先生及張懿先生,非執行董事姜建清博士、王麗麗 女士、陳愛平先生及Damis Jacobus Ziengs先生,以及獨立 非執行董事王于漸教授,S.B.S.,太平紳士、徐耀華先生 及袁金浩先生。

the Directors be and are hereby authorized to grant options to the eligible persons under the Share Option Scheme and to allot and issue Shares upon the exercise of any options granted thereunder and pursuant to the terms and conditions thereof, and to do all such acts, matters and things as they may in their discretion consider necessary, expedient or desirable to give effect to and implement the Share Option Scheme."

> By Order of the Board Cheng Pui Ling, Cathy Company Secretary

Hong Kong, 20 March 2007

#### Notes:

- A member entitled to attend and vote at the meeting is entitled to appoint one or a maximum of two proxies to attend and, on a poll, to vote on his behalf. If more than one proxy is so appointed, the appointment shall specify the number and class of shares in respect of which each such proxy is so appointed. A proxy need not be a member of the Bank
- To be valid, a form of proxy, together with the power of attorney or other authority (if any) under which it is signed, or a notarially certified copy of such power of attorney, must be lodged with the Bank's Share Registrars, Tengis Limited at 26/F., Tesbury Centre, 28 Queen's Road East, Wanchai, Hong Kong, not less than 48 hours before the time appointed for holding the meeting (or any adjournment thereof) and in default the proxy shall not be treated as valid. Completion and return of a form of proxy will not preclude members from attending in person and voting at the meeting or any adjournment thereof should they so wish.
- The register of members of the Bank will be closed from Thursday, 3 May 2007 to Thursday, 10 May 2007, both days inclusive, during which period no transfer of shares will be registered. In order to qualify for the proposed dividends, all transfers, accompanied by the relevant share certificates, must be lodged for registration with the Bank's Share Registrars, Tengis Limited at 26/F., Tesbury Centre, 28 Queen's Road East, Wanchai, Hong Kong before 4:00 p.m. on Wednesday, 2 May 2007.
- Circulars containing details in respect of the Ordinary Resolutions Nos 3, 6, 8 and 10 will be sent to the Bank's shareholders.
- In connection with the Ordinary Resolution Nos. 7 and 8 above, approval is being sought from members, as a general mandate in compliance with the Companies Ordinance and the Rules Governing the Listing of Securities on The Stock Exchange of Hong Kong Limited, so that in the event it becomes desirable for the Bank to issue any new shares or to repurchase any existing shares of the Bank, the Board of Directors of the Bank are given the flexibility and discretion to allot and issue new shares up to 20% of the issued share capital of the Bank, together with such number of shares as may be repurchased by the Bank pursuant to the general mandate under the Ordinary Resolution No. 8, as more particularly described in the Ordinary Resolution Nos. 7, 8 and 9.

As at the date of this notice, the Board of Directors comprises Mr. Zhu Qi, Mr. Wong Yuen Fai and Mr. Zhang Yi as executive directors, Dr. Jiang Jianqing, Ms. Wang Lili, Mr. Chen Aiping and Mr. Damis Jacobus Ziengs as non-executive directors and Professor Wong Yue Chim, Richard, S.B.S., J.P., Mr. Tsui Yiu Wa, Alec and Mr. Yuen Kam Ho, George as independent non-executive directors.

### Branches, Subsidiaries and Associate

### 總辦事處

香港中環花園道3號 中國工商銀行大廈33樓 電話:2588 1188 圖文傳真:2805 1160 電訊:73264 ICBCA HX

郵箱:香港郵政總局信箱872號 環球銀行金融電信:UBHKHKHH 網址:http://www.icbcasia.com

### 投資服務中心

香港上環德輔道中317-319號

啓德商業大廈2樓 電話:3471 8688

### 分行 — 香港島區

### 西環分行

香港西營盤皇后大道西242-244號

電話: 2559 8166

#### 上環分行

香港上環德輔道中317-319號 啓德商業大廈地下F舖 電話: 2543 3866

### 皇后大道中分行

香港中環皇后大道中122-126號

電話: 2534 3333

### 中環分行

香港皇后大道中9號1字樓 電話:28405840

### 堅道分行

香港堅道22號廣堅大廈地下

電話: 2526 6278

### 灣仔分行

香港灣仔軒尼詩道117-123號

電話: 2527 3711

### 軒尼詩道分行

香港銅鑼灣軒尼詩道468號 金聯商業中心地下2A號舖 電話:2834 6148

### **HEADQUARTERS**

33/F., ICBC Tower 3 Garden Road, Central,

Hong Kong

Telephone: 2588 1188 Facsimile: 2805 1166 Telex: 73264 ICBCA HX Post Box: GPO Box 872 SWIFT: UBHKHKHH

Website: http://www.icbcasia.com

### **INVESTMENT SERVICE CENTRE**

2/F., Kai Tak Commercial Building,

317-319 Des Voeux Road Central, Sheung Wan,

Hong Kong

Telephone: 3471 8688

### **BRANCHES - HONG KONG ISLAND**

### **West Point Branch**

242-244 Queen's Road West, Sai Ying Pun,

Hong Kong

Telephone: 2559 8166

#### **Sheung Wan Branch**

Shop F, G/F., Kai Tak Commercial Building, 317-319 Des Voeux Road Central, Sheung Wan,

Hong Kong

Telephone: 2543 3866

### Queen's Road Central Branch

122-126 Queen's Road Central, Central,

Hong Kong

Telephone: 2534 3333

### **Central Branch**

1/F., 9 Queen's Road Central,

Hong Kong

Telephone: 2840 5840

### Caine Road Branch

G/F., Caine Building, 22 Caine Road,

Hong Kong

Telephone: 2526 6278

### Wanchai Branch

117-123 Hennessy Road, Wanchai,

Hong Kong

Telephone: 2527 3711

### **Hennessy Road Branch**

Shop 2A, G/F. & Basement, Cameron Commercial Centre,

468 Hennessy Road, Causeway Bay,

Hong Kong

Telephone: 2834 6148

### Branches, Subsidiaries and Associate

跑馬地分行

香港跑馬地景光街23號 電話:2575 5720

銅鑼灣分行

香港銅鑼灣渣甸街50號 渣甸中心A舖 電話: 2504 5888

電氣道分行

香港電氣道113-115號 電話: 2570 0388

城市花園分行

香港北角電氣道233號 城市中心商場23號舖 電話:28873811

北角分行

香港北角英皇道436-438號地下 電話: 2503 2993

鰂魚涌分行

香港鰂魚涌英皇道1036-1040號地下

電話: 2563 8724

筲箕灣分行

香港筲箕灣道195號 電話: 2568 5730

分行 — 九龍區

尖沙咀東分行

九龍尖沙咀漆咸道南39號 鐵路大廈地下B鋪 電話:3510 1000

尖沙咀分行

九龍尖沙咀漢口道5-15號 漢口中心地下6-7號舖 電話: 2369 5329

佐敦分行

九龍佐敦柯士甸道83號 柯士甸廣場地下1C及1D號舖

電話:2376 1822

Happy Valley Branch

23 King Kwong Street, Happy Valley, Hong Kong

Telephone: 2575 5720

Causeway Bay Branch

Shop A, G/F., Jardine Center, 50 Jardine's Bazaar, Causeway Bay,

Hong Kong

Telephone: 2504 5888

**Electric Road Branch** 

113-115 Electric Road, Tin Hau,

Hong Kong

Telephone: 2570 0388

City Garden Branch

Shop Unit 23, G/F., Maximall, City Garden, 233 Electric Road, North Point,

Hong Kong

Telephone: 2887 3811

**North Point Branch** 

G/F., 436-438 King's Road, North Point,

Hong Kong

Telephone: 2503 2993

**Quarry Bay Branch** 

G/F., 1036-1040 King's Road, Quarry Bay,

Hong Kong

Telephone: 2563 8724

Shau Kei Wan Branch

195 Shau Kei Wan Road,

Hong Kong

Telephone: 2568 5730

### **BRANCHES - KOWLOON**

Tsimshatsui East Branch

Shop B, G/F., Railway Plaza, 39 Chatham Road South, Tsimshatsui,

Kowloon

Telephone: 3510 1000

Tsim Sha Tsui Branch

Shop 6-7, G/F., Hankow Centre, 5-15 Hankow Road, Tsimshatsui,

Kowloon

Telephone: 2369 5329

Jordan Branch

Shop 1C & 1D, G/F., Austin Plaza, 83 Austin Road, Jordan,

Kowloon

Telephone: 2376 1822

### Branches, Subsidiaries and Associate

油麻地分行

九龍油麻地彌敦道542號 電話:27716060

旺角分行

九龍旺角彌敦道 721-725號 華比銀行大廈地下 電話: 2309 7700

太子分行 九龍旺角彌敦道777號 電話: 2380 3008

**深水埗分行** 九龍深水埗荔枝角道290號地下

電話: 2725 5133

荔枝角分行 九龍荔枝角長沙灣道833號 長沙灣廣場地下G06號舖 電話: 2741 8787

**愛民分行** 九龍何文田愛民邨商場F18-F19號舖

電話:2713 9261

木廠街分行 九龍土瓜灣木廠街12-14號 電話:27145151

**新蒲崗分行** 九龍新蒲崗寧遠街3-23號 越秀廣場G10號舖 電話: 2325 5387

康寧道分行

九龍觀塘康寧道58號 電話: 2797 2683

觀塘分行

九龍觀塘開源道50號 利寶時中心地下 電話:2342 0103

Yaumatei Branch

542 Nathan Road, Yaumatei,

Kowloon

Telephone: 2771 6060

Mongkok Branch

G/F., Belgian Bank Building, 721-725 Nathan Road, Mongkok,

Kowloon

Telephone: 2309 7700

**Prince Edward Branch** 

777 Nathan Road, Mongkok, Kowloon

Telephone: 2380 3008

Shamshuipo Branch

G/F., 290 Lai Chi Kok Road, Shamshuipo,

Kowloon

Telephone: 2725 5133

Lai Chi Kok Branch Shop G06, G/F., Cheung Sha Wan Plaza, 833 Cheung Sha Wan Road, Lai Chi Kok,

Kowloon

Telephone: 2741 8787

Oi Man Branch

Shop F18 & F19, Oi Man Commercial Complex,

Oi Man Estate, Homantin,

Kowloon

Telephone: 2713 9261

**Mok Cheong Street Branch** 

12-14 Mok Cheong Street, Tokwawan,

Kowloon

Telephone: 2714 5151

San Po Kong Branch Shop G10, Yue Xiu Plaza,

3-23 Ning Yuen Street, San Po Kong,

Kowloon

Telephone: 2325 5387

Hong Ning Road Branch

58 Hong Ning Road, Kwun Tong,

Kowloon

Telephone: 2797 2683

**Kwun Tong Branch** 

G/F., Lemmi Centre, 50 Hoi Yuen Road, Kwun Tong,

Kowloon

Telephone: 2342 0103

### Branches, Subsidiaries and Associate

### 分行 一 新界區

### 將軍澳分行

新界將軍澳欣景路8號

新都城中心2期商場2樓2011-2012號舖

電話:3194 3382

### 葵芳分行

新界葵芳葵涌廣場 二字樓 C63A-C66 號舖 電話: 2485 8000

### 葵涌分行

新界葵涌和宜合道63號 麗晶中心A座G02 電話:24209288

### 荃灣青山公路分行

新界荃灣青山道 423-427 號地下

電話:2492 0167

#### 沙咀道分行

新界荃灣沙咀道297-313號 眾安大廈地下4號舖 電話: 2439 9278

### 屯門分行

新界屯門天后路18號 南豐工業城中央服務大樓217號A-F

電話: 2466 8161

#### 大興分行

新界屯門大興邨商場21-23號舖

電話: 2462 2400

#### 元朗分行

新界元朗青山道197-199號地下

電話: 2442 5005

### 太和分行

新界大埔太和商場2樓216號舖

電話:2650 2986

### **BRANCHES - NEW TERRITORIES**

#### Tseung Kwan O Branch

Shop Nos. 2011-2012, Level 2, Metro City, Plaza II, 8 Yan King Road, Tseung Kwan O. New Territories

Telephone: 3194 3382

### Kwai Fong Branch

C63A-C66, 2F., Kwai Chung Plaza,

Kwai Fong, **New Territories** Telephone: 2485 8000

### **Kwai Chung Branch**

Unit G02, Tower A, Regent Centre, 63 Wo Yi Hop Road, Kwai Chung, **New Territories** 

Telephone: 2420 9288

#### Tsuen Wan Castle Peak Road Branch

G/F., 423-427 Castle Peak Road, Tsuen Wan,

**New Territories** Telephone: 2492 0167

### Sha Tsui Road Branch

Shop 4, G/F., Chung On Building, 297-313 Sha Tsui Road, Tsuen Wan,

**New Territories** Telephone: 2439 9278

### Tuen Mun Branch

217 A-F Central Services Building, Nan Fung Industrial City, 18 Tin Hau Road, Tuen Mun, **New Territories** 

Telephone: 2466 8161

### Tai Hing Branch

Shop 21-23 Tai Hing Commercial Complex, Tai Hing Estate, Tuen Mun,

New Territories

Telephone: 2462 2400

**Yuen Long Branch** G/F., 197-199 Castle Peak Road, Yuen Long,

New Territories

Telephone: 2442 5005

### Tai Wo Branch

Shop 216, 2/F., Tai Wo Shopping Centre,

Tai Wo Estate, Tai Po, **New Territories** 

Telephone: 2650 2986

### Branches, Subsidiaries and Associate

大埔分行

新界大埔廣福道9號 電話: 2638 3199

沙田分行

新界沙田中心3樓22J號舖 電話: 2693 3330

Tai Po Branch

9 Kwong Fuk Road, Tai Po, New Territories Telephone: 2638 3199

**Shatin Branch** 

Shop 22J, Level 3, Shatin Centre, New Territories

Telephone: 2693 3330

### 海外分行

### 開曼群島分行

6 Cardinall Avenue, 3/F., Scotiabank Building, P.O. Box 501, Grand Cayman KY1-1106

Cayman Islands

### **OVERSEAS BRANCH**

### Cayman Islands Branch

6 Cardinall Avenue, 3/F., Scotiabank Building, P.O. Box 501, Grand Cayman KY1-1106

Cayman Islands

### 附屬公司

#### 華商銀行

工銀亞洲金業有限公司 工銀亞洲投資控股有限公司 (前稱工銀亞洲期貨有限公司)

工銀亞洲代理人有限公司 (前稱ICBC (Asia) Nominee Limited)

工銀亞洲証券有限公司

工銀亞洲信託有限公司

ICBC (Asia) Wa Pei Nominees Limited

ICBC Asia Wa Pei Limited ICBCA (C.I.) Limited

友聯中國業務管理有限公司

### **SUBSIDIARIES**

Chinese Mercantile Bank ICBC (Asia) Bullion Company Limited ICBC (Asia) Investment Holdings Limited (formerly known as ICBC (Asia) Futures Limited) ICBC (Asia) Nominee Limited

ICBC (Asia) Securities Limited ICBC (Asia) Trustee Company Limited ICBC (Asia) Wa Pei Nominees Limited ICBC Asia Wa Pei Limited ICBCA (C.I.) Limited

UB China Business Management Co. Ltd.

### 聯營公司

### 中國平安保險(香港)有限公司

### **ASSOCIATE**

China Ping An Insurance (Hong Kong) Company Limited

### 中國工商銀行(亞洲)有限公司 Industrial and Commercial Bank of China (Asia) Limited

香港中環花園道3號中國工商銀行大廈33樓

33/F, ICBC Tower, 3 Garden Road, Central, Hong Kong

電話 Tel (852) 2588 1188 傳真 Fax (852) 2805 1166 網址 Website http://www.icbcasia.com