

(STOCK CODE 股份代號: 349)

合併發力 Together - Setting a Higher Vision

更晉一程



2005 Annual Report 年報



# 大事回顧 05 Event Highlights

## 一月 January

- 搬遷及擴充尖沙咀東分行,其內增設股票服務中心。
- 聯想集團指定本行作為其6億美元銀團貸款 的協調牽頭行,解決其收購IBM電腦及手提 電腦業務所需的融資。
- Relocated and expanded Tsimshatsui East Branch in which securities services centre was newly established.
- Acted as a Coordinating Arranger to arrange USD600 million syndicated term loan for Lenovo Group Limited to finance its acquisition of the desktop and notebook businesses of IBM.

## 三月 March

- 搬遷及擴充深水埗分行,其內增設股票服務中心。
- 推出基本卡、聯營卡(明愛萬事達卡及政府 人員協會VISA卡)及萬事達公司卡的迎新推 廣,以小巧家電吸引年輕中產一族。
- 推出香港專業會計員協會聯營卡,該卡同時 為協會會員卡及信用卡之用。
- Relocated and expanded Shamshuipo Branch in which securities services centre was newly established.
- Launched acquisition campaign for Generic Card, affinity cards (Caritas MasterCard and GEA VISA card) and MasterCard Corporate Card with home appliance to attract young families.
- Launched HKAAT VISA Card which is both a HKAAT membership card and credit card.

## 五月 May

- 為香港明愛及香港舞蹈團籌款而舉行的慈善 舞蹈表演,一共為兩所機構籌得約70萬港元 的善款。
- Charity Dance Performance was held to raise funds for Caritas-Hong Kong and Hong Kong Dance Company. Nearly HKD700,000 donation was raised.



七月Jul







## 二月 February

- 獲香港社會服務聯會頒發「商界展關懷」標誌。
- 成為杜拜政府港務局16億美元國際銀團貸款 的主要安排行。
- Awarded by The Hong Kong Council of Social Service the Caring Company Logo.
- Appointed as a Mandated Lead Arranger to arrange USD1.6 billion global syndicated facility for Port Authority of the Government of Emirate of Dubai.

## 四月 April

- 通過零售分行網絡發售港幣Step-up存款 證。
- Issued HKD Step-up certificates of deposit through our retail branch network.

## 六月 June

- 本行採用香港郵政發出的電子證書作網上銀行「雙重認證」工具。
- 爭取到首筆中國物業收購業務項目的財務顧問委任。
- Applied Hong Kong Post e-Cert as our internet banking two-factor authentication tool.
- Won the Bank's first financial advisory mandate relating to China properties acquisition.



## 七月 July

- 舉辦第二屆為期八天的遊學團,先後到達山 西及上海,全程共有60人參與,當中包括中 學生、社工、教師及銀行職員。
- · Organized the Bank's second China Study Tour to Shanxi and Shanghai. 60 participants including secondary school students, social workers, teachers and bank staff joined the 8day tour and it concluded successfully.

## 九月 September

- 提升「電話理財」服務,客戶透過全新的客戶 服務熱線享用多項電話理財功能
- 提升「個人網上理財」及「商業網上理財」服 務,提供嶄新的網上理財交易版面和多項新 增的網上理財服務。
- · Launched the enhanced Phone Banking Service and customer can enjoy more functions via the new Customer Service Hotline.
- · Launched the enhanced Personal Internet Banking and Commercial Internet Banking with a new look and different functions.

## 十一月 November

- 接受香港按揭證券有限公司之邀請,成為其新計劃「十年定息 按揭 | 之指定六間銀行之一,為買家提供按揭 | 資 成為香港第一批推出零售不交收人民幣遠期業務的銀行。
- 獲穆迪投資將本行「Bank Financial Strength Rating」由D級調高
- · Being invited by The Hong Kong Mortgage Corporation Limited to become one of the six appointed banks to provide a new plan "1-Year to 10-Year Fixed Rate Mortgage Scheme" to homebuyers.
- Became one of the first banks in Hong Kong introducing the "Retail CNY NDF" service to personal customers.
- · Moody's upgraded our "Bank Financial Strength Rating" from D to







## 八月 August

- 於 8月12日正式完成了收購華商銀行。
- 推出人民幣及港元存款推廣,以利率、匯率 及擦擦卡三重優惠作吸引。
- 為印度ICICI銀行安排1.25億美元銀團貸款。 贏取本行首個印度銀團貸款委任行資格。
- Completed the acquisition of Chinese Mercantile Bank on 12 August 2005.
- Launched RMB & HKD Deposit Promotion with triple offers including interest rate, exchange rate and scratch cards.
- Won the Bank's first syndicated loan mandate in India, to arrange a USD125 million syndicated term loan facility for ICICI Bank.

## 十月 October

- 於10月10日成功合併華比銀行。
- 成功推出客戶關係管理系統及完成核心銀行 系統更新。
- 所有員工皆積極參與明愛賣物會及銷售慈善 抽獎券,此活動為香港明愛共籌得接近60萬
- · Successfully completed the integration of Belgian Bank on 10 October 2005.
- · Successfully launched Customer Relationship Management System and upgraded Core Banking System.
- · Actively participated in the Caritas bazaar and raffle ticket sales by all level of staff. Close to HKD600,000 was raised for Caritas-Hong Kong in the event.

## 十二月 December

- 搬遷及擴充上環分行,其內增設股票服務中心並提供保管箱服
- 推出新增的人民幣業務,容許[指定商戶]開立人民幣存款戶
- 華商銀行獲得深圳市政府金融發展專項資金500萬元人民幣, 作為未來業務發展之用。
- 成功安排了聯想集團收購IBM個人電腦業務所需的6億美元銀團 貸款融資,為本行贏得三項國際公開獎項,名列如下 《International Financing Review》 2005年度最佳亞太地區貸款; 《International Financing Review Asia》2005年度最佳銀團貸款; 及《財資》2005年度AAA最佳銀團貸款
- · Relocated and expanded Sheung Wan Branch in which securities services centre was newly established and provided the safe deposit box services.
- · Launched Designated Business Customer RMB Deposit Account to enhance existing RMB services.
- Chinese Mercantile Bank was given an incentive award RMB5,000,000 by Shenzhen Government for future business development.
- Won three international renowned awards for arranging Lenovo Group's syndicated term loan facility, namely: International Financing Review's 2005 Award for Asia Pacific Loan; International Financing Review Asia's 2005 Award for Syndicated Loan of the Year; and The Asset's Triple A Best Syndicated Loan, 2005.



## 目錄

- 2 銀行簡介
- 4 公司資料
- 6 財務概況
- 13 主席獻辭
- 15 管理層之討論與分析
- 25 董事及高層管理人員簡歷
- 49 董事會報告
- 58 企業管治報告
- 68 核數師報告
- 69 綜合損益表
- 70 綜合資產負債表
- 71 資產負債表
- 72 綜合權益變動表
- 73 綜合現金流量表
- 75 賬目附註
- 176 附加財務資料
- 189 股東週年大會通告
- 192 分析員
- 193 分行、附屬及聯營公司

## Contents

- 3 Company Profile
- **5** Corporate Information
- 6 Financial Performance
- 31 Chairman's Statement
- 33 Management's Discussion & Analysis
- 45 Biographical Details of Directors & Senior Management
- **49** Report of the Directors
- **58** Corporate Governance Report
- **68** Auditors' Report
- 69 Consolidated Profit and Loss Account
- 70 Consolidated Balance Sheet
- **71** Balance Sheet
- 72 Consolidated Statement of Changes in Equity
- 73 Consolidated Cash Flow Statement
- **75** Notes to the Accounts
- **176** Supplementary Financial Information
- 189 Notice of Annual General Meeting
- 192 Analyst Coverage
- 193 Branches, Subsidiaries and Associate

## Company Profile

#### INDUSTRIAL AND COMMERCIAL BANK OF CHINA (ASIA) LIMITED

Industrial and Commercial Bank of China (Asia) Limited ("ICBC (Asia)"), a group member of Industrial and Commercial Bank of China Limited ("ICBC")\*, enjoys ample support in various areas such as funding, settlement, information technology and credit card business.

ICBC (Asia), formerly known as Union Bank of Hong Kong Limited, was established in Hong Kong in 1964 and publicly listed in 1973 (Stock Code: 349). Over the years, the Bank offered new and diversified banking services to its customers. Following the Bank's change of name to "Industrial and Commercial Bank of China (Asia) Limited" on 21 August 2000, the Bank has become a member of ICBC.

In July 2001, ICBC injected the commercial banking business of its Hong Kong Branch into ICBC (Asia). By doing so, it expanded ICBC (Asia)'s customer base, improved its deposits and loans portfolio and also diversified its product mix. Such transfer of business therefore led to a substantial enhancement of the competitive edge of ICBC (Asia). The Bank has since become the flagship of ICBC in developing overseas business.

ICBC (Asia) acquired Fortis Bank Asia HK's retail and commercial banking operations on 30 April 2004. Fortis Bank Asia HK has been renamed Belgian Bank, Hong Kong Branch and become a wholly-owned subsidiary of ICBC (Asia). In October 2005, Belgian Bank, Hong Kong Branch is legally merged into ICBC (Asia). Currently, ICBC (Asia) ranks sixth in terms of total assets among banks listed in Hong Kong.

On 23 November 2005, ICBC (Asia) was assigned A2/Prime-1 long-term/short-term deposit ratings and D+ Bank Financial Strength Rating (BFSR) by Moody's Investors Service.

With the nationwide branch network, leadership and expertise provided by ICBC, ICBC (Asia) will continue to offer a range of banking and financial services, including various types of deposits and loans, trade finance, remittance, settlement, commercial and industrial finance, syndicated loans, inward and outward bills of exchange, China business advisory and financial services, securities business and bullion brokerage services as well as insurance agency services.

ICBC is the largest commercial bank (in terms of total assets) in the Mainland China. By the end of 2004, its total assets amounted to approximately RMB5,700 billion, which is equivalent to 18% of total assets of all financial institutions within Mainland banking industry and enabled the Group to keep the largest market share in all major commercial banking business areas of China. ICBC has nearly 22,000 domestic outlets and established a global branch network in Hong Kong, Singapore, Tokyo, Seoul, Busan, Frankfurt, Luxembourg and Macau, subsidiary banks in Almaty (Kazakhstan) and London as well as representative offices in New York, Sydney and Moscow.

In 2004, ICBC was awarded as "Best Bank of China" by "The Banker" and "Euromoney". At the same year, "Global Finance" presented ICBC with the award of "Best Consumer Internet Bank of China".

## **Corporate Information**

#### **BOARD OF DIRECTORS**

Jiang Jianqing (Chairman)

Wang Lili (Vice Chairman)

**Zhu Qi** (Managing Director & Chief Executive Officer)

Chen Aiping (Non-executive Director)

Wong Yuen Fai

(Director & Deputy General Manager)

**Zhang Yi** (Director & Deputy General Manager)

Damis Jacobus Ziengs (Non-executive Director)

Wong Yue Chim, Richard, S.B.S., J.P.

(Independent Non-executive Director)

Tsui Yiu Wa, Alec

(Independent Non-executive Director)

Yuen Kam Ho, George, FHKIoD

(Independent Non-executive Director)

#### **COMPANY SECRETARY**

Cheng Pui Ling, Cathy

#### **AUDIT COMMITTEE**

Wong Yue Chim, Richard, S.B.S., J.P.

(Independent Non-executive Director & Chairman)

Yuen Kam Ho, George, FHKIOD

(Independent Non-executive Director &

Alternate Chairman)

Tsui Yiu Wa, Alec

(Independent Non-executive Director)

Chen Aiping (Non-executive Director)

#### REMUNERATION COMMITTEE

Yuen Kam Ho, George, FHKIoD

(Independent Non-executive Director & Chairman)

Wong Yue Chim, Richard, S.B.S., J.P.

(Independent Non-executive Director)

Tsui Yiu Wa, Alec

(Independent Non-executive Director)

**Chen Aiping** (Non-executive Director)

Damis Jacobus Ziengs (Non-executive Director)

### NOMINATION COMMITTEE

Tsui Yiu Wa, Alec

(Independent Non-executive Director & Chairman)

Yuen Kam Ho, George, FHKIoD

(Independent Non-executive Director)

Chen Aiping (Non-executive Director)

#### SENIOR MANAGEMENT

Zhu Qi (Managing Director & Chief Executive Officer)

Wong Yuen Fai

(Director & Deputy General Manager)

**Zhang Yi** (Director & Deputy General Manager)

Kong Xiang Guo (Deputy General Manager)

Fung Siu Ming (Deputy General Manager

& Chief Risk Officer)

Tang Kam Sun (Assistant General Manager

& Chief Financial Officer)

Kwan King Chi, George

(Assistant General Manager & Chief Operation Officer)

**Wang Hanming** 

(Chief Information Officer)

#### **SOLICITORS**

**Herbert Smith** 

23/F., Gloucester Tower

11 Pedder Street

Hong Kong

Telephone: 2845 6639

Facsimile: 2845 9099

#### **AUDITORS**

#### **PricewaterhouseCoopers**

22/F., Prince's Building

Central

Hong Kong

Telephone: 2289 8888

Facsimile: 2810 9888

#### **REGISTRAR**

**Tengis Limited** 

26/F., Tesbury Centre

28 Queen's Road East

Wanchai

Hong Kong

Telephone: 2980 1888

Facsimile: 2810 8185

#### REGISTERED OFFICE

33/F., ICBC Tower

3 Garden Road, Central

Hong Kong

Telephone: 2588 1188

Facsimile: 2805 1166

Telex: 73264 ICBCA HX

Post Box: GPO Box 872

SWIFT: UBHKHKHH

English version of this Annual Report can be accessed through the internet at: http://www.icbcasia.com/eng/

investor/report/report\_a.shtml

### 二零零五年財務摘要 2005 Financial Highlights

<b>全年</b> (百萬港元)	For the Year (in HK\$ million)		2005	2004	變動百分比 % Change
淨利息收入	Net Interest Income Other Operating Income		1,316	1,275	
其他營業收入 營業支出	Operating Expenses		717 890	370 744	
ス ス ス 環 版 (回 形)	(Write-back of) Bad and		830	744	720
	Doubtful Debts		_	(22	-100
貸款減值損失	Impairment Losses on Loans				
	and Advances		6	_	_
除税前盈利	Profit before Taxation		1,208	937	
税項 股東應佔盈利	Taxation  Profit Attributable to the Equity Hold	lore	227	176	+29
<b>双木</b> 應 [] 益刊	of the Group	1612	981	760	+29
<b>XI F (X F</b> (7 ++ \ + - \				0004	變動百分比
<b>於年結日</b> (百萬港元)	At Year End (in HK\$ million)		2005	2004	% Change
貸款及墊款	Loans and Advances		70,406	62,740	+12
資產總值	Total Assets		115,399	99,344	
存款總額	Total Deposits		70,341	63,404	+11
股東資金	The Equity Holders' Funds of the Group		9,870	8,541	+16
財務比率	Financial Ratios		2005	2004	
次末六日以東(伽知敏)	Conital Adamsons (Adissated)		15 70/	17 40/	
資本充足比率(經調整) 全年平均流動資金比率	Capital Adequacy (Adjusted)  Average Liquidity for the Year		15.7% 36.5%	17.4% 37.8%	
成本對收入比率	Cost to Income		43.8%	41.9%	
貸款對存款比率	Loans to Deposits		97.4%	94.9%	
財務誌要	Financial Calendar				
公佈末期業績 年報寄發日期 暫停股份登記期間 股東週年大會日期 股息派發日期	Final Results Announcement Posting Date for Annual Report Share Register Closing Period Date of Annual General Meeting Dividend Payment Date	二零零六章 二零零六章 二零零六章	年三月二十一日 年四月四日 年四月二十一3 年四月二十七日 年五月十六日	5二十七日	21 March 2006 4 April 2006 21–27 April 2006 27 April 2006 16 May 2006

#### 五年財務概況

#### **Five Year Summary**

<b>全年</b> (百萬港元)	For the Year (in HK\$ million)	2005	2004	2003	重報 As restated 2002	2001
淨利息收入 其他營業收入 營業比(回路) /格供	Net Interest Income Other Operating Income Operating Expenses	1,316 717 890	1,275 370 744	823 321 314	689 391 307	488 203 289
呆壞賬(回撥)/撥備 減值貸款損失	(Write-back of)/Charge for Bad and Doubtful Debts Impairment Losses on Loans	_	(22)	129	182	66
除税前盈利 税項 股東應佔盈利	and Advances Profit before Taxation Taxation Profit Attributable to the Equity	6 1,208 227	937 176	645 123	- 571 96	331 1
	以来應位盈利 Profit Altributable to the Equity Holders of the Group		760	522	475	330
每股計(港元)	Per Share (in HK\$)	2005	2004	2003	重報 As restated 2002	2001
每股基本盈利 每股股息	Basic Earnings per Share Dividend per Share	0.91 0.53	0.80 0.45	0.71 0.38	0.69 0.35	0.56 0.27
<b>於年結日</b> (百萬港元)	At Year End (in HK\$ million)	2005	2004	重報 As restated 2003 2002		2001
貸款及墊款 資產總額 存款總額 股東資金	Loans and Advances Total Assets Total Deposits The Equity Holders' Funds of the Group	70,406 115,399 70,341 9,870	62,740 99,344 63,404 8,541	41,811 75,320 42,307 5,917	32,874 62,262 40,180 5,907	28,452 43,497 29,705 5,071
財務比率	Financial Ratios	2005	2004	重報 As restated 2003 2002 2		2001
資本充足比率 (經調整) 全年平均流動資金比率 貸款對存款比率 貸款對資產總額比率 減值貸款/不履約貸款比率 組合/一般撥備覆蓋率* 成本對收入比率 派息比率 平均資產回報率 平均普通股本回報率	Capital Adequacy (Adjusted) Average Liquidity for the Year Loans to Deposits Loans to Total Assets Impaired Loan/NPL ratio Collective/General Provision Coverage* Cost to Income Dividend Payout Return on Average Assets Return on Average Common Equity	15.7% 36.5% 97.4% 61.0% 0.9% 0.8% 43.8% 60.6% 0.9% 11.0%	17.4% 37.8% 94.9% 63.2% 1.3% 0.8% 41.9% 62.0% 0.9% 10.3%	16.7% 41.3% 96.0% 55.5% 1.7% 0.8% 27.4% 66.4% 0.8% 10.2%	17.8% 35.9% 80.0% 52.8% 2.3% 0.9% 28.5% 61.0% 1.0%	16.1% 39.7% 92.0% 65.4% 6.8% 0.8% 41.9% 59.9% 1.1% 9.3%

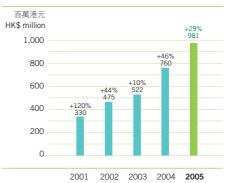
<sup>\*</sup> 包括「法定儲備」

#### 未扣除減值損失/準備之營業溢利 Operating Profit Before Impairment Losses/Provisions

### 百萬港元 HK\$ million 1,200 1,000 800 600 400 200 0 2001 2002 2003 2004 2005

### \* Including "Regulatory Reserve"

#### 股東應佔溢利 Profit Attributable to the Equity Holders of the Group



posits

按類別劃分	2005	2004
<b>投热</b> 加到力	2003	2004
活期	4.9%	6.1%
儲蓄	14.5%	19.3%
定期	80.6%	74.6%
合計	100.0%	100.0%
按剩餘到期日劃分	2005	2004
須於要求時即時償	19.5%	25.6%
三個月或以下	76.9%	70.9%
一年或以下但超過	2.9%	2.7%
五年或以下但超過	0.7%	0.8%
合計	100.0%	100.0%
按貨幣劃分	2005	2004
	51.9%	48.5%
美元	39.7%	41.9%
其他	8.4%	9.6%
合計	100.0%	100.0%
他營業收入		
	2005	2004
—————————————————————————————————————	56.1%	73.2%
		10.8%
券收益淨額	13.1%	1.8%
資證券之股息收入	0.5%	2.0%
也	2.5%	12.2%
<del> </del>	100.0%	100.0%
資證券之股息收入 也	0.5% 2.5%	1



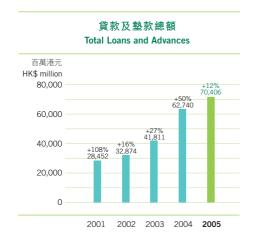


#### 貸款組合\*

#### Loan Portfolio\*

	P. W. L. C.								
1.	按行業劃分	1.	By Industry Sectors	2005	2004				
	在香港使用之 開金融 一大學 一大學 一大學 一大學 一大學 一大學 一大學 一大學 一大學 一大學		Loans for Use in Hong Kong Industry, Commercial and Financial Property Development Property Investment Financial Concerns Stockbrokers Wholesale and Retail Trade Civil Engineering Works Manufacturing Transport and Transport Equipment Electricity, Gas and Telecommunications Hotels, Boarding House & Catering Others	6.2% 15.5% 5.4% 0.1% 2.4% 1.2% 9.1% 13.7% 1.7% 1.8% 7.5%	4.5% 13.9% 6.7% - 3.8% 1.1% 10.6% 14.2% 2.3% 3.4% 8.0%				
	個人 購買「居者有其屋 計劃」計劃」計劃」計劃」計劃」計算屋質之住 建實工 其實之性 人籍 人 人 ,		Individuals Loans for the purchases of flats in Home Ownership Scheme, Private Sector Participation Scheme and Tenants Purchase Schemes Loans for the purchase of Other Residential Properties Credit Card Advances Others  Trade Finance Loans for Use outside Hong Kong Total	0.2% 16.8% 0.1% 1.4% 8.0% 8.9% 100.0%	0.2% 20.8% 0.1% 1.7% 7.6% 1.1% 100.0%				
2.	按剩餘到期日劃分	2.	By Remaining Maturity	2005	2004				
	須於要求時即時償還 一年或以下 五年或以下但超過一年 超過五年 並無限期 合計		Repayable on Demand One Year or Less Five Years or Less, but Over One Year Over Five Years Undated Total	7.2% 22.9% 38.3% 30.6% 1.0% 100.0%	3.3% 18.7% 44.0% 31.4% 2.6% 100.0%				
3.	按貨幣劃分	3.	By Currency	2005	2004				
	港元 美元 其他 合計		HKD USD Others Total	79.0% 18.0% 3.0% 100.0%	82.0% 14.2% 3.8% 100.0%				

<sup>\*</sup> 不包括商業票據及銀行同業及其他金融機構貸款





<sup>\*</sup> Excluding Trade Bills and Advances to Banks and Other Financial Institutions









中國工商銀行(亞洲)合併後組建更強的金融服務平台,開拓更廣闊的市場空間,新的團隊更具發展動力,以十足拼勁,為客戶提供稱心滿意的銀行服務及產品。

ICBC (Asia) creates a robust financial services platform that enables us to pursue growth on a broader front subsequent to the merger. Our new team is geared to offer banking products and services that our customers can trust upon.



DR. JIANG JIANQING Chairman

## Chairman's Statement

The year 2005 was a remarkable one for the Hong Kong banking industry. Following the Hong Kong economy's broad-based upturn, both property price and consumer spending, even employment prospects showed solid improvement. As a result, increased demand for loan financing created an optimistic market environment for the banking community. At the same time, last year was also a challenging time for Hong Kong banking industry. The interest rate soared progressively, property investment slowed down, the price of petroleum remained high and avian flu spread out. All these factors had an impact on the development of our industry. For Industrial and Commercial Bank of China (Asia) Limited, the year 2005 represented a milestone in our development. We not only successfully merged with Belgian Bank, Hong Kong Branch, but also upgraded our Core Banking System during the year. Our group activities achieved satisfactory results, it was all due to the joint efforts of management and staff member.

The group's audited consolidated profit after tax was HK\$981 million in 2005, representing a 29% growth. Of this, non-interest income was increased by 94% to HK\$717 million in 2005. The ratio of non-interest income to operating income increased to 35%. Concerning our assets quality, the group continues to improve the quality of its assets by implementing close monitoring of credit risk policy. As a result, the impaired loan/NPL ratio dropped to 0.9% from 1.3%. Our bank's consolidated total assets reached HK\$115.4 billion which was 16% higher than the previous year. Due to a successful market strategic plan, our bank recorded remarkable growth in the personal, small and medium enterprises and corporate banking businesses. Therefore, the assets structure continued to grow in a healthy way. For our bond investment strategy, we continue to concentrate our investments in those high quality bonds with grade BBB- or above.

Our Group remains as the leading bank in the local corporate syndication finance market. In order to explore more sources of fee income, we are expanding our business to international corporation and markedly developing corporate finance and financial advisory services, etc. 2005 was also a milestone year for our retail banking development. The successful integration with Belgian Bank, Hong Kong Branch on 10 October 2005 which contributed a double growth in our branch network. Moreover, under the united brand name of ICBC (Asia), we can provide more comprehensive, convenient and high quality retail banking services and products to our valuable customers.

Our Group is dedicated to business diversification. In 2005, we successfully served as the receiving bank of Initial Public Offering (IPO) business for many major China corporations. These experiences firmly established our expertise in the receiving bank business of IPO issues. In view of the steady reformation of economic and financial policies in China and mainland enterprises targeting Hong Kong to raise funds, our group will continue to develop capital market businesses to expand our source of revenue. Additionally, ICBC (Asia) completed the acquisition of Chinese Mercantile Bank (CMB) in Shenzhen on 12 August 2005. We have strengthened the company structure and upgraded the company policy and its operating procedure. In future, CMB will focus on enhancing business development, especially the business potential between Hong Kong and China to expand its sources of revenue.

Looking forward in 2006, management and staff of ICBC (Asia) are full of confidence. At present, our group has already acquired the credit card business from Industrial and Commercial Bank of China, Hong Kong Branch, and will adopt various activities to promote the credit card business. Furthermore, it will fully utilize the cross-selling opportunity to promote product plans and credit card consumption plans to build closer relationships with our customers. In future, our Group will capitalize on the advantages of parent company - Industrial and Commercial Bank of China and reinforce the relationship with our Belgian shareholders in order to establish the compelling advantages of customer relationships in China, Hong Kong and Europe. The Group is dedicated to strengthening the overall competitive edge in order to enhance its brand image and with ultimate goals of becoming one of the leading commercial banks, as a result to maximize return for our customers and shareholders.

I wish to take this opportunity to extend my sincere gratitude to our customers, our business partners and our shareholders for their enormous support; and to express my heartfelt thanks for the hard work of all members of our staff.

Dr. Jiang Jianging Chairman

21 March 2006



## 高層管理人員 SENIOR MANAGEMENT

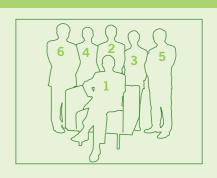
- 1. 朱琦先生(董事總經理暨行政總裁)
- 2. 黃遠輝先生(董事暨副總經理)
- 3. 張懿先生(董事暨副總經理)
- 4. 孔祥國先生(副總經理)
- 5. 馮兆明先生(副總經理暨風險總監)
- 6. 鄧錦新先生(助理總經理暨財務總監)
- 1. Mr. Zhu Qi (Managing Director & Chief Executive Officer)
- 2. Mr. Wong Yuen Fai

(Director & Deputy General Manager)

3. Mr. Zhang Yi

(Director & Deputy General Manager)

- **4. Mr. Kong Xiang Guo** (Deputy General Manager)
- 5. Mr. Fung Siu Ming (Deputy General Manager & Chief Risk Officer)
- 5. Mr. Tang Kam Sun (Assistant General Manager & Chief Financial Officer)



#### **OVERVIEW**

In Year 2005, Hong Kong economy experienced a steady growth and the operation environment had sustained continual improvement. Property price, consumer spending and employment prospects showed solid improvement; as a result, the market demand for loan financing increased and created an optimistic market environment for banking business. However, the banking industry still faced many challenges including the narrowing of interest rate spread, the uptrend of interest rate, the slow down of property investment, the high level of petroleum price and the spread of avian flu over regions etc. Considering the implementation of new Basel Capital Accord, our group will continue to devote more resources to strengthen our overall risk management and internal reporting systems in order to well prepare for meeting the new policies and challenges in the coming year.

#### FINANCIAL REVIEW

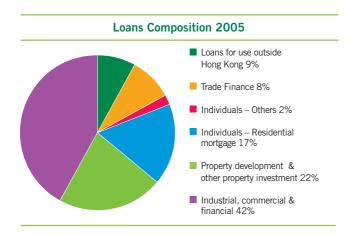
The Group has achieved a consolidated profit attributable to equity holders of HK\$981 million for the year ended 31 December 2005, representing an increase of 29% over the HK\$760 million achieved in 2004.

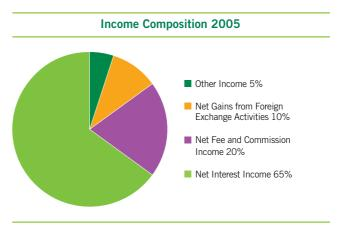
Net interest income for the period ended 31 December 2005 increased HK\$41 million or 3% to HK\$1,316 million. The improvement came from 12% loans growth was partially offset by the narrowing of interest margin from 1.46% to 1.19%, which was mainly caused by the adoption of HKAS 39, where the interest from funding swap was reclassified to other operating income. When excluding this effect, the interest margin was 1.32%.

Other operating income surged up 94% to HK\$717 million from HK\$370 million for the same period of 2004. The increase was mainly due to the reclassification of funding swap interest, the increase in fees and commission benefited from healthy loan growths, the full year effect of the acquisition of Belgian Bank, Hong Kong Branch as well as the increase in trading profits on investment in securities. The ratio of other operating income to the total operating income increased to 35%, compared with 23% for the same period of 2004.

Operating expenses increased HK\$201 million or 29% to HK\$890 million from HK\$689 million (excluding goodwill amortization HK\$55 million). The cost to income ratio raised from 41.9% to 43.8%, mainly due to the full year effect of the acquisition of Belgian Bank, Hong Kong Branch and computer enhancement expense. Nevertheless, the ratio has been slightly improved by 1% when compared with 44.9% recorded in the period ended June 2005. In 2006, the Group is confident to improve the ratio by enhancing cross selling, achieving branch rationalization and releasing cost synergy.

The consolidated impairment losses on loans and advances was HK\$6 million for the year ended 31 December 2005. For the period ended 31 December 2005, the group realized HK\$66 million gain from the disposal of investment securities.





#### **BALANCE SHEET**

The consolidated total assets of the Group reached HK\$115,399 million as at 31 December 2005, representing an increase of HK\$16,055 million or 16%, compared with HK\$99,344 million as at 31 December 2004. Consolidated total loans and advances increased by HK\$7,666 million or 12% to HK\$70,406 million as at 31 December 2005. New loans of HK\$1,059 million were attributed to the acquisition of Chinese Mercantile Bank, while the rest were mainly derived from Corporate and Hire Purchase & Leasing loans. Total customer deposits amounted to HK\$60,990 million, this represented an increase of 9%, as compared with HK\$56,058 million as at 31 December 2004.



The successful merger of ICBC (Asia) and Belgian Bank, Hong Kong Branch creates a robust financial services platform that enables to pursue

Total certificates of deposit issued amounted to HK\$9,351 million, representing an increase of 27%, compared with HK\$7,345 million as at 31 December 2004. These deposits can provide the bank with long-term and low cost funding.

#### CAPITAL AND LIQUIDITY MANAGEMENT

At the end of 2005, the adjusted consolidated capital adequacy ratio for the Group was 15.7% (2004: 17.4%). The Group maintained an adequate level of capital in 2005 and the average liquidity ratio amounted to 36.5% (2004: an average of 37.8%).

#### **ASSET QUALITY**

Consolidated impaired loans/non-performing loans decreased by HK\$104 million to HK\$661 million as at 31 December 2005, compared with HK\$765 million as at 31 December 2004. The consolidated impaired loan/non-performing loan ratio was reduced from 1.3% to 0.9%.

As at 31 December 2005, the cumulative loan impairment allowances (previously referred to as the "provisions for bad and doubtful debts") aggregated to HK\$477 million (2004: HK\$836 million), which included HK\$267 million (2004: HK\$333 million) of individual impairment allowance and HK\$210 million (2004: HK\$503 million) of collective impairment. The drop of the impairment allowance was mainly due to the improvement of assets quality and the adoption of HKAS 39.

Overdue loans decreased from HK\$479 million as at 31 December 2004 to HK\$340 million as at 31 December 2005.

#### CREDIT RATINGS FROM MOODY'S

ICBC (Asia) received A2/Prime-1 long term/short term deposit ratings and D+ Bank Financial Strength Rating (BFSR) by Moody's Investors Service. The outlooks for the deposit ratings are stable and the outlook for the BFSR rating is stable, reflecting ICBC (Asia)'s moderate financial fundamentals and evolving franchise in Hong Kong's intensely competitive market.

#### **RETAIL BANKING BUSINESS**

2005 was a milestone of our retail banking development, we have successfully integrated with Belgian Bank, Hong Kong Branch on 10 October, which contributed to our massive growth of retail banking business bases and a double growth of our branch network to 42 branches. Moreover, the smooth integration and swift cooperation among our branches after the merger help to uplift our service capability, solidify our business bases and pave a strong platform for our future branch rationalization and retail business development.

To manage our expanded branch network, we implemented Branch Zone Management after merger by splitting our branch network into 6 zones: Hong Kong Central, Hong Kong East, Kowloon Central, Kowloon South-east, New Territories West and New Territories East. We appointed the branch managers of the core branch in each zone to be the zone managers to assist and coordinate the business development of the branches within their zones.

In respect of branch rationalisation, following the relocation of the Yaumatei Branch in September 2004, we have relocated and expanded the Tsimshatsui East Branch, Shamshuipo Branch and Sheung Wan Branch in 2005 to provide a more comfortable branch environment. By offering a wide range of banking facilities such as safe deposit box and securities services centre, it significantly improves the business development capability of the branch network. The business performance of the Tsimshatsui East Branch and the Shamshuipo Branch is better than expected.



ICBC (Asia) Tsimshatsui East Branch provides more comfortable environment to our customers.

Mortgage business in Hong Kong was volatile in 2005. While the HK property market was bullish in the first half year, the property prices and number of property transactions were decreased as a result of increasing interest rate by 2.50% in total. The HK property market was quiet in the end of 2005. It is expected that property price will remain steady in 2006. Like previous years, our bank will not lead the market in the price competition but will revise our pricing strategy from time to time with reference to competitors' offers so as to maintain our market share in the mortgage business. Similar to most small to medium sized banks, our capital cost is relatively high and lacks the price competency of those big leading banks. To maintain our competitive power in mortgage business, we will further improve our mortgage loan products and raise our customer service so as to suit customer needs.

We have opened up our mortgage business in Beijing after our hard work in 2005. Our loan portfolio in Mainland had reached HK\$500 million at the end of year 2005, representing an 84% increase as compared with that of 2004. In 2006, we expect the business in Shanghai will be more or less the same as 2005, whilst the business in Beijing is expected to grow steadily. Other than current developed locations in mainland, we are going to expand our mortgage business in 2006 to some other major cities, like Nanjing, Chengdu, Hangzhou, Suzhou and Kunshan.

Due to historical constraints, we were relatively less active in providing personal unsecured loan products. Since the gradual recovery of the HK economy in recent years and the establishment of personal positive credit data sharing, our peers are active in further developing personal credit business. As our integration project was a main focus, we did not expand this business area in 2005. In 2006, we shall develop more personal unsecured loan products to the market, such as unsecured overdraft and personal revolving loans etc., to increase, year by year, interest income generated from high yield loan products and to achieve a more reasonable and balanced retail lending portfolio.

Hire Purchase and Leasing Business has achieved a remarkable growth of 28.7% compared with 2004, it accounted for over 9% of the bank's total loan portfolio. In 2005, our Taxi/Public Light Bus loan grew significantly. Our market share is around 15% which is top 5 in the market. Past due ratio was well stood at below 0.15% during the year. It was well below the statistical figure of about 0.28% according to the HKMA. However, due to higher funding cost, profitability has largely trimmed down. It is anticipated the profitability will improve with surging prime rate. In 2006, we not only aim at achieving a growth in our hire purchase and leasing business with a balance of risk and profit, but also aim at developing new products and cross-selling opportunities to maximize the profit contribution.



ICBC (Asia) applied Hong Kong Post e-Cert as his internet banking twofactor authentication tool.

In 2005, our group continued to enhance the wealth management services and expanded the investment products range. Five batches of Certificates of Deposit and one batch of Structured Deposit were issued for customers' subscription. During the same period, we cooperated with different international financial institutions to offer 17 structured products that linked to stocks price or credit performance. We lined up with one renowned fund house in the first quarter and succeeded the business relationship between Belgian Bank, Hong Kong Branch and their fund houses in October. We totally offered more than 400 funds managed by 11 fund houses. We extended the business of Equity Linked Investment to participate in the distribution of Callable Equity-Linked Deposit offered by Bank Macquarie. Moreover, as part of the development of the wealth management business, we launched a promotion program for new deposit and unit

trusts business in the second quarter and reduced the minimum deposit amount for High Yield Currency-Linked Deposit in June. Both of them aimed to make the investment products more attractive and competitive in the retail market and to extend the products to more potential customers. We cooperated with the Treasury Markets Forum of Hong Kong to offer the RMB Non-Deliverable Forward Contract for retail customers in November. Customer can have more options for RMB investment. Further to the People's Bank of China has agreed to expand the RMB business, we have launched deposit accounts for "designated merchants" as well as increased the transaction limit for exchange of RMB cash and remittance of RMB to the mainland for personal customers in December.

New insurance products including Savings Plan 8 Plus, Rainbow Age Whole Life Plan and Peaceful Age Whole Life Plan were launched to provide customers with life protection as well as savings plan. Meanwhile, the Accidental Emergency Medical & Hospitalization Insurance was launched to provide customers with medical treatment protection via network of authorized hospitals in the mainland.

In 2005, we have proactively expanded our e-channel services so as to offer more convenient services to our customers. Apart from the launch of Internet Securities Service, enhanced Personal Internet Banking and Commercial Internet Banking, we have also revamped our website to project a new image for our bank and facilitate our customer to search our information via internet. For the security of internet banking services, we applied Hong Kong Post e-Cert as our internet banking two-factor authentication tool.

During 2005, we also acted as the receiving bank of the following Chinese enterprises, "Air China", "China Shenhua Energy", "Bank of Communications", "China Construction Bank" and "Xiamen International Port" in their initial public offering (IPO) activities.

#### TREASURY AND MARKETS

Despite intense competition among financial institutions and the volatile market environment, Treasury and Markets ("T&M") was able to keep its profitability up in 2005.

T&M put strong emphasis on marketing and sales of financial products in 2005. We successfully strengthened relationships with Government-linked institutions, large listed companies and SMEs in funding and structured product business, especially after the merger with Belgian Bank, Hong Kong Branch. As a result, revenues from marketing sales and intermediary service increased remarkably.

T&M has set up RMB Non-Deliverable Forward Contract ("NDF") and currency options trading functions in 2005. This enabled the Bank to become one of the first banks in Hong Kong to introduce the "Retail RMB NDF" service in November. Dealers were able to quote highly competitive prices for customer transactions. Moreover, this is a new stream of revenue from customer flow trading.

The asset and liability management ("ALM") of the Bank is one of the important roles of our treasury operation. The ALM team continued to deliver outstanding performance. With accurate prediction of market movements and high standard of ALM techniques, remarkable revenue was produced. The team also put strong effort to maintain adequate liquidity and provide business units with sufficient funding for their business.

The Bank issued a total of HK\$25 billion certificates of deposit, denominated in various currencies. These deposits provided the Bank with long-term and low-cost funding. Out of the total, HK\$220 million comprised of 5 issues of structured certificates of deposit, which provided customers with more investment choices and enhanced their hedging and liability management capabilities.

The investment environment was unsettled in 2005. The rise in Federal Fund Rate, from 2.25% to 4.25%, translated into a higher funding cost of the Bank. The flattening of the yield curve also lowered the return of investment. Nevertheless, T&M achieved satisfactory results from investment using an active management strategy, which was in line with the market movement. The new accounting standards HKAS 32 and HKAS 39 have been adopted in 2005. All derivative financial instrument are marked to market. The change in fair value of the derivative financial instruments is recorded in the profit and loss account immediately.

For bond origination, the Bank acted as a Co-Lead Manager in the 7-year US\$300 million Eurobond issuance for China Overseas Development in July and as the Lead Manager in the HK\$100 million floating rate certificates of deposit issued by Asia Commercial Bank in August.

The Group made every effort to keep its risk management and control capability in pace with business development. The first stage of the straight-through processing project, which aimed to enhance control and reduce manual errors, has been completed. Policies and guidelines were also revised for better risk and operational control.

The investment and business environment in 2006 would be challenging. The rising commodity prices and the less certain US monetary stance could tilt the investment landscape with little forewarning. Working under the guidance of the Board and its approved framework, the team of professionals in T&M will continue to exercise vigilance in this difficult environment and to manage the various business lines prudently.

#### **COMMERCIAL BANKING**

2005 is another fruitful year for Commercial Banking. Benefiting from continued global economic recovery and blooming local market, customer advances and deposits registered strong growth at 30% and 23% respectively. Our professional relationship management team, stable lending policy and strong presence in China of the Bank's ultimate holding company - Industrial and Commercial Bank of China - are also the major back-ups for the success.

The Group continued to be customer and solution-driven to serve our target customers, of which Small and Medium Enterprises (SME) are our focuses. New services such as "Commercial Internet Banking" empowered us with more capabilities to meet customer daily banking needs "Factoring" also facilitated international trade on open account basis, which have contributed significantly to our business growth, particularly in Trade Finance which has surged by more than 33%. Thanks to good cross-border co-operations, commercial loans to Mainland China and Macau enjoyed encouraging increase as a result.



ICBC (Asia) is committed to better its branch network. The new Shamshuipo Branch allows the customers to enjoy full banking services at larger premise.

In spite of softening effect in the market brought about by hiking interest rates and high oil price, we still hold unabated optimism for the year of 2006. After the merger with Belgian Bank, Hong Kong Branch in October 2005, we start to benefit from the synergy effect. We will continue to go for higher return by putting forth skilled products like Trade Finance, Factoring and Equipment Finance as our focused sales. Apart from enhancing profitability, customer satisfaction remains to be our prime commitment.

#### CORPORATE BANKING

Corporate and Investment Banking had an outstanding year despite strong competition and depressing yield on loans. It contributed HK\$284 million before tax profit to equity holders, an increase of 69% as compared to that of 2004.



ICBC (Asia) won The Asset's Triple A Best Syndicated Ioan 2005

The encouraging performance reflected the Bank's increasing focus towards valued added transactions and expanded geographic coverage. The success of these strategic moves also gained the Bank various recognition and awards.

We made significant progress in Mergers and Acquisitions Finance, Aviation Finance, Infrastructure Finance and China Properties Finance. We won International Financing Review's 2005 Award for Asia – Pacific Loan by arranging US\$600 million financing for the largest cross boarder commercial acquisition for a PRC company, Lenovo Group Limited. Besides, we have arranged US\$39.2 million syndicated aircraft finance for Dragonair and HK\$680 million finance for Shenzhen Expressway. We also won the Bank's first financial advisory mandate relating to China property acquisition. ICBC (Asia) is proud to get involved in these significant and successful deals of the year.

We successfully expanded our geographic coverage to high quality customers in the Asia Pacific and Middle East regions. We won the Bank's first syndicated loan mandate in India, by arranging a US\$125 million syndicated term loan facility for ICICI Bank, the second largest commercial bank in India. We also won the Bank's first Mandated Lead Arranger role in Dubai and the Middle East by arranging US\$1.6 billion global syndicated loan facility for the acquisition of the global ports of CSX World Terminal by Dubai Port Authority.

Our strong position in the Hong Kong Corporate market remains intact. For example, during the year we were entrusted by CITIC Pacific, Great Eagle, Hang Lung, Hopewell, Hutchison Telecom, Kerry Holdings, Kingboard, Sun Hung Kai Properties, Sino Land, Tysan, U-Right, Wing Tai Asia and Guangzhou Investment to arrange syndicated facilities. We are proud to have developed a strong and mutually beneficial partnership with these important members of Hong Kong's business community.

During the year, we have solicited the Initial Public Offering (IPO) Receiving Bank businesses from our client China Shenhua Energy Limited and Ju Teng International Holdings Limited's listing. Our client China Netcom and Air China has now become one of the Bank's drivers for individual and brokerage customers.

Corporate and Investment Banking is pleased to have a successful year in 2005. Going forward, we will continue to build our expertise and expand our market coverage, with an aim to maximize the Bank's resources, and eventually to further enhance our return to shareholders.

#### FINANCIAL INSTITUTIONS

Backed by ICBC's nationwide branch network in Mainland China, Financial Institutions Department had another successful year in 2005. In Trade Finance, though the portfolio remained stable due to changes in overall market environment, there was an increase of revenue by 22% in this financial year, and all transactions matured were settled in due course. In Cash Management, we continued to develop and provide tailor-made remittance products to meet financial institutions' as well as their customers' needs. We had also successfully extended our IPO Receiving Bank Service to this sector. Financial Institutions Department will focus on these three types of business in 2006 and, with QDII soon to be in place, we are prepared to provide custodian services to financial institutions of mainland China.

#### **CREDIT CARD BUSINESS**

In 2005, to prepare for the merger of the credit card business with ICBC, HK Branch, Belgian Bank, Hong Kong Branch credit cards were all rebranded under "ICBC Credit Cards" and full membership for VISA, MasterCard and China Union Pay ("CUP") were approved. The Bank aims to grow the credit card business in line with the strategy of expanded products and services as an important player in the Hong Kong market.

With the continuous improvement of the local economy, in the midst of the Bank's integration, our card base recorded a growth of 14% in 2005 through continuous effort of the team. The co-branded Caritas-HK Master Card recorded a growth rate of 33%. The total annual spending also increased by 3% as compared to 2004. The credit quality of the overall card portfolio continued to improve. The charge-off ratio and delinquency ratio improved by 2.63% and 1.46% respectively.

A series of marketing initiatives were launched to promote the card usage and acquisition. A new affinity card with The Hong Kong Association of Accounting Technicians Limited (HKAAT), served also as HKAAT membership card, was launched supporting the acquisition of young professionals. We have also offered various loyalty programs with attractive year-round merchant offers, seasonal merchant discounts and lucky draws. In 2006, our Group aims to ride on the larger scale card base after merger to focus on the deepening of customer relationship. We will launch product cross-selling and card usage programs and promotions with focus on the unique Dual Currency Credit Card plus Xplore VISA and various affinity cards. With further system upgrades, we plan to introduce new card products, product features and tier pricing to keep up our competitiveness. We also plan to launch spending stimulation programs on each spending season with regular merchant offers. We will fully utilize our extended branch network and all business lines including Corporate and Commercial Banking, to acquire new cardholders from individuals, companies and large corporates.

#### CHINESE MERCANTILE BANK

The acquisition of Chinese Mercantile Bank ("CMB") was completed on 12 August 2005. CMB had rebuilt its management structure by setting up various departments, such as Marketing Department, Credit Risk Management Department, Treasury & Finance Management Department, Operation Department, Information and Technology Department and Compliance Department. They had also renewed some of their operating procedures, including authorisation management, credit risk management, settlement management, as well as the Articles of Association.

CMB had strengthened the relationship with the government authorities and reported the acquisition and restructuring to the People's Bank of China and China Banking Regulatory Commission. Application for operating RMB business has already been submitted to China Banking Regulatory Commission for approval.

CMB were awarded RMB5,000,000 by Shenzhen Local Government for our future business development. By the end of 2005, advances to customer increased from HK\$775 million to HK\$1,059 million while profit after tax was HK\$2 million.

For 2006, CMB plans to increase the loan portfolio, raise the non-interest income to total operating income ratio to 11.40% from 7.18%, and increase the deposits from corporate, individuals and financial institutions. In order to prepare for its RMB business, a committee had been established, consisting of the Chief Operation Officer, General Manager of Information and Technology Department and Compliance Manager. The committee will mainly be working on RMB business training, operation system and RMB business regulations.

#### **HUMAN RESOURCES**

On 10 October 2005, Belgian Bank, Hong Kong Branch was legally merged into the Bank. With this successful integration, the number of staff of the Bank was increased to 1,342 and the number of branches was increased to 42 and scattered all over the city.

The management believes that superior staff members are our greatest assets. As a result, the Group aims at attracting talents and retaining outstanding employees. We also implemented an effective incentive system that is in line with the Bank's profitability, the department's performance and the performance of individuals, so as to encourage our staff to dedicate to the Bank's objectives.



ICBC (Asia) staff annual dinner organized with various amusements and lucky draw.

The Group highly values the training and development of our staff. To grow and retain talents, we organize various training programmes to enhance the skills and widen the work domain to enrich the knowledge of our staff. The Group also gives qualification awards to staff to encourage continuous development in academic and professional attainment.

In addition, to ensure the smooth integration with Belgian Bank, Hong Kong Branch, the Group, through a highly transparent communication mechanism, was committed to boost the morale of the staff, harmonize the value and philosophy of the staff and establish a new corporate culture.

To foster a sense of belonging and team spirit among staff members, the Group issues Staff Newsletter and has the Recreation Committee to organize and promote various activities for the staff, including staff picnics, festive buffet gatherings, interest classes, film shows, sports events like golf day, bowling, badminton, football and basketball matches. In February 2006, our staff members enjoyed a delightful night on the Group's Annual Dinner with various amusements and lucky draw.

#### CORPORATE SOCIAL RESPONSIBILITY

As one of the first members, the Bank received the Caring Company Logo from The Hong Kong Council of Social Service for five consecutive years in the recognition of achievements on various social services. The Bank continues to take pride in the assumption of chairmanship of the Caritas Fund Raising Committee. The Caring Company Logo recognized our effort to build a caring community spirit through cultivating corporate citizenship and strategic partnership between the business and social service sectors.

This year, the Bank and staff volunteers were again committed to support Caritas-HK by soliciting donations from its customers in various fund raising activities including cash donation, donation box at branches, TV charity show, sales of Caritas raffle tickets and the seven bazaars. Our Bank was honored to be appointed again as the chairman of Caritas Fund Raising Campaign for the year 2005/06 – a well demonstrated of partnership in social service.

In May 2005, we organized a charity dance performance, entitled "Classical Retrospective" at the Grand Theatre of Hong Kong Cultural Centre. We received heart-felt support from our business partners and customers and raised around HK\$700,000 for Caritas-HK and Hong Kong Dance Company.



ICBC (Asia) actively participated in the Caritas bazaar

In July, we held our second China study tour, entitled "The Development of Finance and Culture - Shanghai and Shanzi", which was concluded successfully. The tour was fully supported by ICBC, Shanghai Branch and Shanzi Branch. 60 participants,




ICBC (Asia) organized a charity dance performance, entitled "Classical Retrospective".

including 45 secondary students from over 20 schools, teachers, social workers and bank staff joined the tour. Our Bank and business partners sponsored 37 students who are recommended by their schools and respective social workers. The tour provided an invaluable opportunity to gain insight into China's financial development.

In October, staff of all levels actively involved in the sales of raffle tickets and bazaars of Caritas-HK and solicitation of donations and gifts from business partners and customers. Over HK\$600,000 was raised for Caritas-HK in these events.

In 2006, our Bank will continue to provide support in community service to demonstrate the commitment to and support for the local community, to help the less privileged and work towards the harmonious development of our society.





中國工商銀行(亞洲)為中港兩地客戶開創嶄新 的銀行服務,以專業知識及洞悉市場變化, 為企業客戶尋求更廣闊發展領域,冀望成為 香港一家基礎穩固,專業卓越的主要銀行。

ICBC (Asia) offers novel banking services for customers both in Mainland China and Hong Kong. Equipped with expertise and great vision, we assist corporate clients to seek for further progression. Our goal is to become one of the leading banks with solid foundation and professionalism.

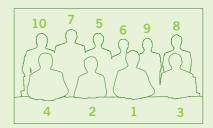






### **Board of Directors**

- 1. Dr. Jiang Jianqing (Chairman)
- 2. Ms. Wang Lili (Vice Chairman)
- 3. Mr. Zhu Qi (Managing Director & Chief Executive Officer)
- 4. Mr. Chen Aiping (Non-executive Director)
- **5. Mr. Wong Yuen Fai** (Director & Deputy General Manager )
- **6. Mr. Zhang Yi** (Director & Deputy General Manager)
- 7. Mr. Damis Jacobus Ziengs (Non-executive Director)
- 8. Professor Wong Yue Chim, Richard, S.B.S., J.P. (Independent Non-executive Director)
- 9. Mr. Tsui Yiu Wa, Alec (Independent Non-executive Director)
- 10. Mr. Yuen Kam Ho, George, FHKIOD (Independent Non-executive Director)



#### **Dr. Jiang Jianqing** (Chairman)

Dr. Jiang, aged 53, was appointed as the Chairman and a Director of the Bank in June 2000. Dr. Jiang graduated from Shanghai Jiaotong University with a Doctor's Degree in Business Administration and was awarded a Certificate of Competence for Professor in the banking field. Dr. Jiang has over 27 years of banking experience and he is the Chairman of Industrial and Commercial Bank of China Limited (formerly known as The Industrial and Commercial Bank of China).

#### Ms. Wang Lili (Vice Chairman)

Ms. Wang, aged 54, was appointed as the Vice Chairman and a Director of the Bank in December 2002. Ms. Wang is an Executive Vice President of Industrial and Commercial Bank of China Limited and looks over international business, overseas business, corporate banking, institutional business, treasury and legal affairs. Ms. Wang graduated from Nankai University with a Bachelor's Degree and obtained a Master's Degree in Business Administration in international banking and finance from University of Birmingham, U.K.. Ms. Wang has over 30 years of banking experience and was awarded a Certificate of Competence for Professor in the banking field. She is also the Chairman of the Board of Directors of ICBC (London) Limited.

#### Mr. Zhu Qi (Managing Director and Chief Executive Officer)

Mr. Zhu, aged 45, was appointed as a Director of the Bank in June 2000 and the Managing Director and Chief Executive Officer of the Bank in October 2001. He was also appointed as the Chairman of each of ICBC Asia Wa Pei Limited (formerly known as Belgian Bank) and Chinese Mercantile Bank, wholly-owned subsidiaries of the Bank, in April 2004 and August 2005 respectively. Mr. Zhu is a Director of certain other wholly-owned subsidiaries of the Bank, namely, ICBC (Asia) Futures Limited, ICBC (Asia) Bullion Company Limited and ICBC (Asia) Nominee Limited. He is also a Director of China Ping An Insurance (Hong Kong) Company Limited, an associate of the Bank, and the Deputy Chairman of ICEA Finance Holdings Limited, the Chairman of Industrial and Commercial International Capital Limited and a Director of The Tai Ping Insurance Company, Limited. Mr. Zhu graduated from Middle China Economy and Financial University with a Bachelor's Degree and a Master's Degree in Economics. He has over 19 years of banking experience.

#### Mr. Chen Aiping (Non-executive Director)

Mr. Chen, aged 47, was appointed as a Director of the Bank in December 2002. Mr. Chen holds a Bachelor of Arts Degree from Wuhan University and a Master of Business Administration (International) Degree from The University of Hong Kong. He has over 20 years of banking experience and is the General Manager of the International Business Department of Industrial and Commercial Bank of China Limited and a Director of Xiamen International Bank and ICEA Finance Holdings Limited.

#### Mr. Wong Yuen Fai (Director, Deputy General Manager and Alternate Chief Executive)

Mr. Wong, aged 50, joined the Bank as a Deputy General Manager in July 2004 and was appointed as a Director and an Alternate Chief Executive of the Bank in August 2004. Mr. Wong was also appointed as a Director of ICBC (Asia) Futures Limited, ICBC (Asia) Bullion Company Limited and ICBC (Asia) Nominee Limited, wholly-owned subsidiaries of the Bank, and a Director of China Ping An Insurance (Hong Kong) Company Limited, an associate of the Bank, in July 2004. Mr. Wong is also appointed as a Director of each of Chinese Mercantile Bank and ICBC Asia Wa Pei Limited, wholly-owned subsidiaries of the Bank, in August 2005 and January 2006 respectively. Mr. Wong is an associate member of The Chartered Institute of Bankers (UK) and The Institute of Chartered Secretaries and Administrators (UK). He holds a Master's Degree in Applied Finance from the Macquarie University, Australia. Mr. Wong has 32 years of banking experience. Prior to joining the Bank, Mr. Wong was the Chief Executive Officer of Standard Chartered Bank, China from January 2001 to June 2003. Mr. Wong is currently a member of the Hong Kong Housing Authority, a member of the Hong Kong Town Planning Board, a member of the Disciplinary Panel A of the Hong Kong Institute of Certified Public Accountants and the Chairman of Friends of the Earth (HK).

#### Mr. Zhang Yi (Director, Deputy General Manager and Alternate Chief Executive)

Mr. Zhang, aged 43, joined the Bank as an Assistant General Manager in January 2003 and was promoted as a Deputy General Manager of the Bank in December 2003. Mr. Zhang was appointed as a Director and an Alternate Chief Executive of the Bank in March 2005. Mr. Zhang was also appointed as a Director of Chinese Mercantile Bank, a wholly-owned subsidiary of the Bank, in December 2005. Mr. Zhang graduated from Shanghai University of Finance & Economics with a Master's Degree in Money & Banking and qualified as a Senior Economist. Prior to joining the Bank, Mr. Zhang was the General Manager of Financial Planning Department of Industrial and Commercial Bank of China Limited, Shanghai Municipal Branch.

#### Mr. Damis Jacobus Ziengs (Non-executive Director)

Mr. Ziengs (also known as Dennis Jacobus Ziengs), aged 56, was appointed as a Director of the Bank in May 2004. Mr. Ziengs is currently the Chief Executive Officer, Asia of Fortis Insurance International and is responsible for the strategic development and management of Fortis' insurance activities in Asia. He is also a Non-executive Director of a number of companies associated with Fortis. He has over 32 years' experience in international banking, having held various management and executive positions in major American and European financial institutions, including Deutsche Bank AG, Rabobank Group, ABN-AMRO Group and Continental Bank Group. Before joining Fortis in 2002, Mr. Ziengs was a member of the Divisional Board ("Bereichsvorstand") of the Corporates and Real Estate Division of Deutsche Bank AG in Frankfurt, Germany. Mr. Ziengs holds a Master's and a Bachelor's Degrees in Business Administration from the University of Oregon, USA and a Degree in Business from The Netherlands School of Business.

#### Professor Wong Yue Chim, Richard, S.B.S., J.P. (Independent Non-executive Director)

Professor Wong, aged 53, was appointed as an Independent Non-executive Director of the Bank in July 2000. Professor Wong is the Chairman of the Audit Committee of the Bank. Professor Wong graduated from University of Chicago with a Bachelor's and a Master's Degrees in Economics and also a Doctorate in Economics. Professor Wong is the Deputy Vice-Chancellor and Chair of Economics of The University of Hong Kong. He has been active in advancing economic research on policy issues in Hong Kong and the PRC. Professor Wong was awarded the Silver Bauhinia Star in 1999 by the Government of the HKSAR for his contributions in education, housing, industry and technology development.

#### Mr. Tsui Yiu Wa, Alec (Independent Non-executive Director)

Mr. Tsui, aged 56, was appointed as an Independent Non-executive Director of the Bank in August 2000. Mr. Tsui is the Chairman of the Nomination Committee of the Bank. Mr. Tsui graduated from University of Tennessee with a Bachelor of Science Degree and a Master of Engineering Degree in Industrial Engineering. He has completed the Program for Senior Managers in Government at the John F. Kennedy School of Government at Harvard University. Mr. Tsui is currently the Chairman of WAG Worldsec Corporate Finance Limited and also the Vice-Chairman of China Mergers and Acquisition Association. Prior to his current appointment, he was the Adviser and Council Member of the Shenzhen Stock Exchange from July 2001 to June 2002 and was the Chief Executive of Regent Pacific Group Limited, a Hong Kong listed investment company, from August 2000 to February 2001. He was also the Chairman of Hong Kong Securities Institute from December 2001 to December 2004. He joined The Stock Exchange of Hong Kong Limited in 1994 as an Executive Director of the Finance and Operations Services Division and became the Chief Executive from 1997 to 2000. He was also the Chief Operating Officer of Hong Kong Exchanges and Clearing Limited from March 2000 to July 2000 and the General Manager (Finance, Technology & Human Resources), and then Assistant Director (Licensing), and at the same time the General Manager (Human Resources) of the Securities and Futures Commission of Hong Kong from 1989 to 1993. Mr. Tsui also involved in numerous government and community activities, including being a former Chairman of the Supervisory Committee of Tracker Fund of Hong Kong and the Organizing Committee of Independent Commission Against Corruption Professional Ethics Programme for the Securities, Futures and Investments Sectors, a former member of the Standing Committee on Company Law Reform, the Hong Kong Trade Development Council Financial Services Advisory Committee, The Community Chest of Hong Kong Corporate and Employee Contribution Programme Organizing Committee Banking and Finance Group, the Banking and Finance Industry Training Board of the Vocational Training Council and the Investment Sub-Committee of the Government Committee of the Beat Drugs Fund Association.

#### Mr. Yuen Kam Ho, George, FHKIoD (Independent Non-executive Director)

Mr. Yuen, aged 61, was appointed as an Independent Non-executive Director of the Bank in April 2003. Mr. Yuen is the Chairman of the Remuneration Committee of the Bank. Mr. Yuen is currently the Chief Executive of The Better Hong Kong Foundation. He graduated from The University of Hong Kong with a Bachelor's Degree (Honors) in Economics and Political Science. Mr. Yuen has attended post-graduate studies in marketing management at the International Marketing Institute, Cambridge, Massachusetts, U.S.A. and has completed the Hong Kong Administrators Course (commissioned by the Hong Kong Government) in public administration and international relations at Oxford University, the United Kingdom, and the International Executive Program in INSEAD, France respectively. In June 2003, Mr. Yuen was admitted to the Leadership in Development Program organized by Kennedy School of Government, Harvard University. Besides, in June 2004, Stanford University, California, U.S.A. had invited Mr. Yuen to participate in its "Corporate Governance" forum and in early 2006 the University awarded a fellowship to Mr. Yuen as a non-profit leader at its Centre for Social Innovation. Prior to his joining the Foundation, Mr. Yuen was the Assistant Director/Acting Deputy Director of the Information Services Department of the Hong Kong Government. Mr. Yuen is a member of the British Institute of Management and the Institute of Marketing, U.K. Mr. Yuen plays an active role in organizing significant business conferences in Hong Kong and also involves in numerous government and community activities, including being the Chairman of the International Relations Committee of the Asia Pacific Academy for Productivity and Innovation, a board member of the East-West Strategic Development Commission and a member of the Central Policy Unit ("CPU") of the HKSAR Government. Mr. Yuen sits on the CPU Panel on the Pan-Pearl River Delta Panel. Mr. Yuen is currently a member of The Chinese People's Political Consultative Conference, Guangxi Autonomous Region, China, an advisor of The Shanghai Academy of Social Sciences, China; and an advisor of The Board of International Investment of Guangzhou Municipality, China. Mr. Yuen is a Fellow of the Hong Kong Institute of Directors and was commended by the U.S. President, George W. Bush for his efforts in support of coalition's campaign against global terrorism.

#### Mr. Kong Xiang Guo (Deputy General Manager)

Mr. Kong, aged 49, joined the Bank as a Deputy General Manager in March 2005. Mr. Kong was appointed as a Director of ICBC (Asia) Bullion Company Limited, ICBC (Asia) Futures Limited and ICBCA (C.I.) Limited, wholly-owned subsidiaries of the Bank, and the Chairman of UB China Business Management Co. Ltd., a wholly-owned subsidiary of the Bank, in April 2005. Mr. Kong graduated from The State University of New York at Buffalo with a Master's Degree in Business Administration. Mr. Kong is a senior economist and has over 24 years of experience in banking industry. Prior to joining the Bank, Mr. Kong had served Industrial and Commercial Bank of China Limited for more than 20 years in its domestic and overseas branches.

#### Mr. Fung Siu Ming (Deputy General Manager and Chief Risk Officer)

Mr. Fung, aged 53, was appointed as the Chief Risk Officer of the Bank on 10 October 2005, the appointed day for the merger of the Bank and Belgian Bank, Hong Kong Branch, and was promoted as a Deputy General Manger of the Bank in January 2006. Mr. Fung is a director of ICBC (Asia) Wa Pei Nominees Limited and ICBC (Asia) Trustee Company Limited, wholly-owned subsidiaries of the Bank. Mr. Fung holds a Bachelor's Degree in Social Sciences and Law from The University of Hong Kong. Mr. Fung has over 30 years of local banking experience specialized in bank lending and credit risk management. Prior to the merger of the Bank with Belgian Bank, Hong Kong Branch, Mr. Fung had served Belgian Bank, Hong Kong Branch for over 24 years in various front and back office departments.

#### Mr. Tang Kam Sun (Assistant General Manager and Chief Financial Officer)

Mr. Tang, aged 46, joined the Bank as an Assistant General Manager and the Chief Financial Officer since August 2002. Mr. Tang was also appointed as a Director of ICBCA (C.I.) Limited, a wholly-owned subsidiary of the Bank, in June 2004. Mr. Tang is the committee member of The HKCEA Financial and Accounting Affairs Steering Committee. He holds a Master's Degree in Business Administration from University of Abertay Dundee, UK and a Master's Degree in Applied Finance from Charles Sturt University, Australia. Mr. Tang is a Certified Public Accountant and a member of Hong Kong Securities Institute and The Chartered Management Institute (UK). He is also an associate member of The Chartered Institute of Bankers (UK), The Institute of Chartered Secretaries and Administrators (UK), The Institute for the Management of Information Systems (UK) and a Certified Finance and Treasury Professional in The Finance and Treasury Association (Australia). Mr. Tang has over 26 years of banking experience specialized in financial management in multinational bank and financial institutions.

#### Mr. Kwan King Chi, George (Assistant General Manager and Chief Operation Officer)

Mr. Kwan, aged 56, joined the Bank as an Assistant General Manager and the Chief Operation Officer since September 2004. Mr. Kwan is a director of ICBC (Asia) Trustee Company Limited, a wholly-owned subsidiary of the Bank. Mr. Kwan has over 35 years banking and financial institutions experience, specialized in operations management and control. Mr. Kwan served in several major American financial institutions. Prior to joining the Bank, he was the Senior Vice President and the Head of Operations of Fubon Bank (Hong Kong) Limited (formerly known as International Bank of Asia Limited). He holds a Bachelor's Degree in Business Administration from Royal Melbourne Institute of Technology, Australia.

#### Mr. Wang Hanming (Chief Information Officer)

Mr. Wang, aged 40, joined the Bank as the Head of System and Information Technology Department since July 2001 and was promoted as an Assistant General Manager in December 2003. Mr. Wang was appointed as the Chief Information Officer of the Bank in December 2004. Mr. Wang joined Industrial and Commercial Bank of China Limited, Hong Kong Branch as the Head of Information Technology Department in June 1999. Mr. Wang graduated from Zhejiang University with a Bachelor's Degree in Science and holds a Master's Degree in Computer Technology Engineering from Harbin Institute of Technology and a Master's Degree in Business Administration from Murdoch University.





作為中國工商銀行在香港的業務旗艦,我們會全力以赴,實現對客戶、員工、股東、及社會的服務承諾;更要上下一心,不斷優化全方位的銀行業務,與時並進,共同創建未來。

Being ICBC's flagship company in Hong Kong, we will strive to fulfill the commitment to customers, staff, shareholders and society. It is also our endeavor to optimize full-range services and move along to reshape the next era of banking.





## 董事會報告

## Report of the Directors

中國工商銀行(亞洲)有限公司(「本銀行」)董事會謹此提呈本銀行及本集團(本銀行連同其附屬公司統稱「本集團」)截至二零零五年十二月三十一日止年度之年報及經審核賬目。

#### 主要業務及分部業務分析

本銀行之主要業務為提供銀行、財務及其他財務相關服務,而各附屬公司之主要業務則載於賬目附許30。

本集團於本年度按業務種類及市場劃分之業績分析載於 賬目附註5。

#### 法定合併

根據香港法例第1178章中國工商銀行(亞洲)有限公司(合併)條例,華比銀行香港分行之所有業務轉歸本銀行,由二零零五年十月十日起生效。

#### 業績及分派

本集團截至二零零五年十二月三十一日止年度之業績載 於第69頁之綜合損益表。

董事已宣佈並於二零零五年九月十六日派發每股普通股0.18港元之中期股息,股息總額為201,827,000港元。

董事建議派發每股普通股0.35港元之末期股息,股息總額為392,441,000港元。

#### 儲備

本集團及本銀行之儲備於年內之變動詳情載於賬目附註 38。

#### 捐款

本集團於本年度內之慈善及其他捐款總額為892,000港元。

#### 物業及設備

本集團及本銀行之物業及設備變動詳情載於賬目附註28。

#### 借入資本及股本

本集團及本銀行之借入資本及股本變動詳情載於賬目附 註36及37。

#### 可供分派儲備

本銀行於二零零五年十二月三十一日根據香港公司條例 第79B條計算之可供分派儲備為1,693,813,000港元。 The Directors of Industrial and Commercial Bank of China (Asia) Limited (the "Bank") have pleasure in submitting their annual report together with the audited accounts of the Bank and the Group (the Bank together with its subsidiaries hereinafter referred to as the "Group") for the year ended 31 December 2005.

## PRINCIPAL ACTIVITIES AND SEGMENTAL ANALYSIS OF OPERATIONS

The principal activities of the Bank are the provision of banking, financial and other financial related services. The principal activities of the subsidiaries are shown in Note 30 to the accounts.

An analysis of the Group's performance for the year by business and geographical segments is set out in Note 5 to the accounts.

#### **LEGAL MERGER**

Pursuant to the Industrial and Commercial Bank of China (Asia) Limited (Merger) Ordinance (Chapter 1178), all the undertakings of Belgian Bank, Hong Kong Branch, were transferred to and vested in the Bank with effect from 10 October 2005.

#### RESULTS AND APPROPRIATIONS

The results of the Group for the year ended 31 December 2005 are set out in the consolidated profit and loss account on page 69.

The Directors have declared an interim dividend of HK\$0.18 per ordinary share, totaling HK\$201,827,000 which was paid on 16 September 2005.

The Directors recommend the payment of a final dividend of HK\$0.35 per ordinary share, totaling HK\$392,441,000.

#### **RESERVES**

Movements in the reserves of the Group and of the Bank during the year are set out in Note 38 to the accounts.

#### **DONATIONS**

Charitable and other donations made by the Group during the year amounted to HK\$892.000.

#### PROPERTY, PLANT AND EQUIPMENT

Details of the movements in property, plant and equipment of the Group and of the Bank are set out in Note 28 to the accounts.

#### LOAN CAPITAL AND SHARE CAPITAL

Details of the movements in loan capital and share capital of the Group and of the Bank are set out in Notes 36 and 37 to the accounts.

#### **DISTRIBUTABLE RESERVES**

Distributable reserves of the Bank at 31 December 2005, calculated under section 79B of the Hong Kong Companies Ordinance, amounted to HK\$1,693,813,000.

## 董事會報告

## Report of the Directors

#### 五年財務摘要

以下為本集團過去五個財政年度之業績、資產及負債概 要。

#### **FIVE YEARS FINANCIAL SUMMARY**

A summary of the results and of the assets and liabilities of the Group for the last five financial years is set out below.

		2005 千港元 HK\$'000	2004 千港元 HK\$'000	2003 千港元 HK\$'000	重報 As restated 2002 千港元 HK\$'000	2001 千港元 HK\$'000
業績	Results					
股東應佔盈利	Profit attributable to the equity holders of the Group	980,601	760,391	522,130	474,635	330,412
資產及負債	Assets and liabilities					
資產總額 負債總額	Total assets Total liabilities	115,399,323 100,190,694	99,343,650 85,454,003	75,319,624 65,224,015	62,261,989 53,100,345	43,497,229 37,217,910
歸屬於本集團 股東權益 總額	Capital and reserve attributable to the Group's equity holders	15,208,629	13,889,647	10,095,609	9,161,644	6,279,319
		115,399,323	99,343,650	75,319,624	62,261,989	43,497,229

#### 購買、出售或贖回本銀行上市證券

本銀行於年內概無贖回任何其上市證券,而本銀行及各 附屬公司於年內亦無買賣本銀行之上市證券。

#### 董事會

本銀行董事會於本年度及直至本報告刊發日期之成員如下:

姜建清博士(主席)

王麗麗女士(副主席)

朱琦先生(董事總經理暨行政總裁)

陳愛平先生

黃遠輝先生

張懿先生(於二零零五年三月十五日獲委任)

Damis Jacobus Ziengs先生 (又名Dennis Jacobus Ziengs)

王于漸教授,S.B.S.,太平紳士\*

徐耀華先生\*

袁金浩先生\*

王岩先生(於二零零五年一月十五日辭任)

\* 獨立非執行董事

根據本銀行之組織章程細則第93條,張懿先生將退任,而根據本銀行之組織章程細則第94(1)及94(2)條規定,王于漸教授,S.B.S.,太平紳士、徐耀華先生及袁金浩先生將於應屆之股東週年大會依章輪值告退。根據企業管治常規守則之守則條文第A.4.2條,本銀行之董事總經理朱琦先生於應屆股東週年大會上自願退任。所有退任董事均願意於應屆股東週年大會上膺選連任。

## PURCHASE, SALE OR REDEMPTION OF THE BANK'S LISTED SECURITIES

During the year, the Bank has not redeemed any of its listed securities. Neither the Bank nor any of its subsidiaries has purchased or sold any of the Bank's listed securities.

#### **DIRECTORS**

The Directors of the Bank during the year and up to the date of this report are:

Dr. Jiang Jianging (Chairman)

Ms. Wang Lili (Vice Chairman)

Mr. Zhu Qi (Managing Director & Chief Executive Officer)

Mr. Chen Aiping

Mr. Wong Yuen Fai

Mr. Zhang Yi (appointed on 15 March 2005)

Mr. Damis Jacobus Ziengs (also known as Dennis Jacobus Ziengs)

Professor Wong Yue Chim, Richard, S.B.S., J.P.\*

Mr. Tsui Yiu Wa, Alec\*

Mr. Yuen Kam Ho, George\*

Mr. Wang Yan (resigned on 15 January 2005)

\* Independent Non-executive Directors

Mr. Zhang Yi will retire in accordance with Article 93 of the Bank's Articles of Association and Professor Wong Yue Chim, Richard, S.B.S., J.P., Mr. Tsui Yiu Wa, Alec and Mr. Yuen Kam Ho, George will retire by rotation at the forthcoming annual general meeting in accordance with Articles 94(1) and 94(2) of the Bank's Articles of Association. In compliance with the Code Provision A.4.2 of the Code on Corporate Governance Practices, Mr. Zhu Qi, the Managing Director of the Bank, will offer him for retirement at the forthcoming annual general meeting. All retiring Directors, being eligible, offer themselves for re-election.

### Report of the Directors

### 董事會(續)

本銀行之非執行董事及獨立非執行董事並無指定任期, 但須根據本銀行之組織章程細則於股東週年大會上輪席 告退及膺選連任。

### 獨立非執行董事之獨立性

本銀行已收到各獨立非執行董事根據香港聯合交易所有 限公司(「聯交所」)證券上市規則(「上市規則」)第3.13條 規定就其關獨立性發出之年度確認書,本銀行並認為所 有獨立非執行董事均屬獨立人士。

### 董事之服務合約

擬於應屆股東週年大會上膺選連任之董事與本銀行概無 訂立或擬訂立於一年內屆滿或終止而須予支付賠償(一 般法定賠償除外)之服務合約。

### 董事之合約權益

本銀行或其控股公司、附屬公司或同系附屬公司並無參 與訂立與本集團業務有重大關係而於本年度或本年度任 何時間內生效而本銀行董事直接或間接擁有重大權益之 重大合約。

### 關連交易

### 持續關連交易

年內及於一般業務過程中,本集團曾進行董事認為根據 上市規則屬持續關連交易之多宗交易。該等與最終控股 公司中國工商銀行股份有限公司(簡稱「中國工商銀行」) 及同系附屬公司進行之交易之詳情如下:

### 銀行同業借貸交易

於最終控股公司及同系附屬公司存放銀行同業存款 及向彼等提供銀行同業貸款,乃本銀行日常業務之 一部分。於二零零五年十二月三十一日,本銀行於 最終控股公司及同系附屬公司之銀行同業存款約為 4,370,016,000港元(二零零四年:6,027,959,000港 元)。二零零五年,該等存款之利息收入約為 159,706,000港元(二零零四年:84,689,000港元)。

於二零零五年十二月三十一日,最終控股公司及同 系附屬公司於本銀行存放之銀行同業存款約為 20,625,934,000港元(二零零四年: 15,237,812,000 港元)。此項結餘包括一筆為數11,826,528,000港元 (二零零四年:11,109,332,000港元)之款項,乃最 終控股公司授予本銀行作營運資金用途之備用信貸 1,575,000,000美元(二零零四年:1,635,000,000美 元)中已被動用之數額。二零零五年,該等存款之 利息支出約為569,206,000港元(二零零四年: 202,906,000港元)。

### **DIRECTORS** (continued)

The Non-executive Directors and the Independent Non-executive Directors of the Bank are not appointed for specific term but subject to the retirement by rotation and re-election at the annual general meetings in accordance with the Bank's Articles of Association.

#### STATUS OF INDEPENDENT NON-EXECUTIVE DIRECTORS

The Bank has received from each Independent Non-executive Director an annual confirmation of his independence pursuant to Rule 3.13 of the Rules Governing the Listing of Securities on The Stock Exchange of Hong Kong Limited (the "Stock Exchange") (the "Listing Rules") and the Bank considers all of its Independent Non-executive Directors to be independent.

#### **DIRECTORS' SERVICE CONTRACTS**

None of the Directors who are proposed for re-election at the forthcoming annual general meeting has any existing or proposed service contract with the Bank which is not expiring or terminable within one year without payment of compensation, other than statutory compensation.

### **DIRECTORS' INTERESTS IN CONTRACTS**

No contracts of significance in relation to the Group's business to which the Bank or any of its holding company, subsidiaries, or fellow subsidiaries was a party and in which a Director of the Bank had a material interest, whether directly or indirectly, subsisted at the end of the year or at any time during the

### CONNECTED TRANSACTIONS

### **Continuing connected transactions**

During the year and in the normal course of business, the Group entered into a number of transactions which in the opinion of the Directors constitute continuing connected transactions under the Listing Rules. The transactions were with Industrial and Commercial Bank of China Limited (formerly known as The Industrial and Commercial Bank of China, "ICBC"), the ultimate holding company, and the fellow subsidiaries and the details of these transactions are as follows:

### Inter-bank lending and borrowing transactions

As part of the Bank's day-to-day business, inter-bank placements are made to and inter-bank deposits are taken from the ultimate holding company and fellow subsidiaries. As at 31 December 2005, approximately HK\$4,370,016,000 (2004: HK\$6,027,959,000) of inter-bank placements were made by the Bank to the ultimate holding company and fellow subsidiaries. The interest income attributable to these placements in 2005 was approximately HK\$159,706,000 (2004: HK\$84,689,000).

As at 31 December 2005, approximately HK\$20,625,934,000 (2004: HK\$15,237,812,000) of inter-bank deposits were placed with the Bank by the ultimate holding company and fellow subsidiaries. Included in this balance is an amount of HK\$11,826,528,000 (2004: HK\$11,109,332,000) representing utilisation of a standby credit facility of US\$1,575,000,000 (2004: US\$1,635,000,000) granted by the ultimate holding company to the Bank for working capital purposes. The interest expense attributable to these deposits in 2005 was approximately HK\$569,206,000 (2004: HK\$202,906,000).

### Report of the Directors

### 關連交易(續)

### 持續關連交易(續)

衍生工具交易

本銀行按背對背基準與最終控股公司訂立多宗利率 掉期,以對沖本銀行向最終控股公司收購之若干資 產。

本銀行亦已就資產負債表及/或利率風險管理為目 的或因應客戶要求,與最終控股公司及同系附屬公 司進行多宗衍生工具交易,包括利率掉期及各類期 權合約。

於二零零五年十二月三十一日,本銀行與最終控股 公司及同系附屬公司進行之尚未平倉衍生工具交易 名義數值約為10,753,668,000港元(二零零四年: 10,807,885,000港元)。於二零零五年,該等交易之 應計利息收入及支出分別約為381,392,000港元(二 零零四年:372,906,000港元)及352,427,000港元(二 零零四年:276.236.000港元)。該等交易於二零零 五年之應計期權溢價支出淨額約為271,000港元(二 零零四年:766,000港元)。

#### 外匯交易

本銀行亦已就外匯風險管理為目的及因應客戶要求, 按與上述衍生工具交易類似之方式,與最終控股公 司及同系附屬公司訂立外匯合約。於二零零五年十 二月三十一日,本銀行與最終控股公司及同系附屬 公司進行之未完成外匯交易(包括現貨、遠期及掉 期交易)之合約數值總額約為6,124,861,000港元(二 零零四年:5,590,626,000港元)。

- 銀行同業資本市場交易 本銀行與最終控股公司及同系附屬公司訂立以下各 項交易:
  - (a) 在一手及二手市場與最終控股公司及同系附 屬公司買賣債券(由獨立第三者、最終控股公 司或同系附屬公司發行);及
  - (b) 代表最終控股公司及同系附屬公司買賣債券。

於二零零五年,本銀行於一手及二手市場向最終控 股公司及同系附屬公司出售之債券約為1,443,549,000 港元(二零零四年:1.131.000.000港元)。另一方面, 本銀行向最終控股公司及同系附屬公司購買之債券 約為65,931,000港元(二零零四年:無)。

本銀行向最終控股公司發行而最終控股公司認購名 義數值500,000,000美元 (二零零四年:500,000,000 美元) 之定息存款證。有關存款證於二零零五年之 利息開支約為175,886,000港元(二零零四年: 85,751,000港元)。

### **CONNECTED TRANSACTIONS** (continued)

#### Continuing connected transactions (continued)

Derivatives transactions

The Bank entered into interest rate swaps on a back-to-back basis with the ultimate holding company for hedging against certain assets acquired by the Bank from the ultimate holding company.

The Bank also entered into various derivatives transactions with the ultimate holding company and fellow subsidiaries, including interest rate swaps and various types of options contracts, for the purpose of balance sheet and/or interest rate risk management or as a result of customerdriven transactions.

The total notional amount of the outstanding derivatives transactions between the Bank and the ultimate holding company and fellow subsidiaries as at 31 December 2005 was approximately HK\$10,753,668,000 (2004: HK\$10,807,885,000). The interest income and expense attributable to these transactions in 2005 were approximately HK\$381,392,000 (2004: HK\$372,906,000) and HK\$352,427,000 (2004: HK\$276,236,000) respectively. Net option premium expense attributable to these transactions in 2005 was approximately HK\$271,000 (2004: HK\$766,000).

Foreign exchange transactions

The Bank also entered into foreign exchange contracts with the ultimate holding company and fellow subsidiaries in response to foreign exchange risk management and customer-driven transactions in a similar fashion as mentioned above for derivatives transactions. The total contractual amount of the outstanding foreign exchange transactions with the ultimate holding company and fellow subsidiaries as at 31 December 2005, including spot, forward and swap transactions, was approximately HK\$6,124,861,000 (2004: HK\$5,590,626,000).

Inter-bank capital markets transactions

The Bank entered into the following types of transactions with the ultimate holding company and fellow subsidiaries:

- buying and selling debt securities (either issued by independent third parties, the ultimate holding company or fellow subsidiaries) from and to the ultimate holding company and fellow subsidiaries in the primary and secondary markets; and
- buying and selling debt securities on behalf of the ultimate holding company and fellow subsidiaries.

Approximately HK\$1,443,549,000 (2004: HK\$1,131,000,000) of debt securities were sold to the ultimate holding company and fellow subsidiaries, in primary and secondary markets in 2005. On the other hand, approximately HK\$65,931,000 (2004: nil) debt securities were purchased from the ultimate holding company and fellow subsidiaries.

The Bank issued and subscribed by the ultimate holding company fixed rate Certificates of deposit with nominal value of US\$500,000,000 (2004: US\$500,000,000). The interest expense attributable to these certificates of deposit in 2005 was approximately HK\$175,886,000 (2004: HK\$85,751,000).

### Report of the Directors

### 關連交易(續)

### 持續關連交易(續)

此外, 本銀行發行合共495,000,000美元及 1,500,000,000港元(二零零四年:495,000,000美元 及1,500,000,000港元) 之後償浮息票據,並由最終 控股公司全數認購。有關票據於二零零五年之利息 支出約為188,117,000港元(二零零四年:80,714,000 港元)。

### 資本市場交易

本銀行與最終控股公司之香港分行(「分行」)、最 終控股公司及同系附屬公司訂立各類資本市場交易, 其中包括安排、參與/從屬參與銀團貸款、買賣貸 款(包括銀團貸款)權益、認購及/或發行債券及 節税型融資。於二零零五年,本銀行向分行、最終 控股公司及同系附屬公司出售之貸款(包括銀團貸 款) 權益約為4,815,203,000港元(二零零四年: 1.552.106.000港元),向分行購買之貸款(包括銀團 貸款) 權益約為1,348,854,000港元(二零零四年: 610,000,000港元)。於二零零五年,本銀行就上述 交易向分行支付費用約為2,700,000港元(二零零四 年:2,083,000港元)。

### 信用證賣斷交易

本銀行與最終控股公司及同系附屬公司訂立信用證 賣斷交易,買賣僅涉及以信用證抵押之匯票之若干 貿易融資產品權益。

管理服務、物業收入及物業支出 本銀行與最終控股公司、分行及同系附屬公司訂立 以下各類協議:

### **CONNECTED TRANSACTIONS** (continued)

#### Continuing connected transactions (continued)

In addition, the Bank issued subordinated floating rate notes totaling US\$495,000,000 and HK\$1,500,000,000 (2004: US\$495,000,000 and HK\$1,500,000,000) and were fully subscribed by the ultimate holding company. The interest expense attributable to these notes in 2005 was approximately HK\$188,117,000 (2004: HK\$80,714,000).

#### Capital markets transactions

The Bank entered into various capital markets transactions with the Hong Kong branch of the ultimate holding company (the "Branch"), the ultimate holding company and fellow subsidiaries, which include arranging of, participation/sub-participation in syndicated loans, acquiring and disposing of interests in loans including syndicated loans, subscription and/or issuance of debt securities and tax efficient financing. Approximately HK\$4,815,203,000 (2004: HK\$1,552,106,000) of the Bank's interest in loans including syndicated loans were disposed to the Branch, the ultimate holding company and fellow subsidiaries and approximately HK\$1,348,854,000 (2004: HK\$610,000,000) of the Branch's interest in loans including syndicated loans were purchased by the Bank in 2005. Fees attributable to the above transactions of approximately HK\$2,700,000 (2004: HK\$2,083,000) was paid to the Branch in 2005.

### Forfaiting transactions

The Bank entered into forfaiting transactions with the ultimate holding company and fellow subsidiaries to buy and sell interests in certain trade finance products only in relation to bills of exchange secured under letters of credit.

Management services, premises incomes and premises expenses The Bank entered into the following types of agreements with the ultimate holding company, the Branch and the fellow subsidiaries:

### Report of the Directors

### 關連交易(續)

#### 持續關連交易(續)

- 管理服務、物業收入及物業支出(續)
  - 向分行提供會計及預算、內部審核、市場推 廣及後台清算及結算等服務; 及
  - (b) 就分行之信用咭業務提供管理、行政及市場 推廣等服務;及
  - (c) 接受最終控股公司提供之銀行網絡、系統及 電腦操作等服務;及
  - (d) 使用分行所租用之部分樓面面積;及
  - (e) 提供中國工商銀行大廈2501-2單位,26樓及 28樓之部分樓面面積予分行及同系附屬公司 使用。

於二零零五年,本銀行就上文(a)及(b)向分行收取 之總服務費收入約為7,441,000港元(二零零四年: 7.983.000港元),而就上文(c)向最終控股公司支付 之服務費支出則約為8,407,000港元(二零零四年: 5.173.000港元)。於二零零五年,本銀行就 F文(d) 向分行支付之總物業支出約為3,631,000港元(二零 零四年:6,113,000港元)。本銀行就上文(e)自分行 及同系附屬公司收取之總物業收入約為5,906,000 港元(二零零四年:無)。

聯交所已於二零零二年三月、二零零三年二月及二零零 五年四月授出三項有條件豁免,批准本銀行與其最終控 股公司及同系附屬公司進行之持續關連交易毋須遵守上 市規則之披露及股東批准規定。

獨立非執行董事已審閱該等獲聯交所授出之三項有條件 豁免所涉及之關連交易,並確認該等交易乃以下列方式 進行:

- (1) 該等交易乃:
  - (i) 由本銀行在一般及日常業務過程中訂立;
  - (ii) 按公平基準(如適用)訂立;
  - (iii) (a)按正常商業條款;或(b)如無可資比較之交 易以判斷該等交易是否按正常商業條款訂立, 則按對本銀行及獨立股東而言屬公平合理之 條款進行;及
  - (iv) (a)按規管該等交易之協議條款;或(b)(倘無上 述協議)按不遜於給予獨立第三者或獲獨立第 三者授予之條款(如適用)訂立。

#### CONNECTED TRANSACTIONS (continued)

### Continuing connected transactions (continued)

- Management services, premises incomes and premises expenses (continued)
  - providing services such as accounting and budgeting, internal audit, marketing and back office settlement and clearing to the Branch;
  - providing services such as management, administrative and marketing functions in respect of credit card business of the Branch;
  - receiving services such as banking network, system and computer operations from the ultimate holding company; and
  - using a portion of floor area rented by the Branch: and
  - suits 2501-2, 26th and portion of floor area of 28th floor of ICBC Tower used by to the Branch and a fellow subsidiary.

The total service fee income received from the Branch in respect of (a) and (b) above in 2005 was approximately HK\$7,441,000 (2004: HK\$7,983,000). The service fee expense paid to the ultimate holding company in respect of (c) above in 2005 was approximately HK\$8.407.000 (2004: HK\$5.173.000). In respect of (d) above, the total premises expense paid to the Branch in 2005 was approximately HK\$3,631,000 (2004: HK\$6,113,000). In respect of (e) above, the total premises incomes received from the Branch and a fellow subsidiary was HK\$5,906,000 (2004: nil).

Three conditional waivers for disclosure and shareholders' approval requirements for the above continuing connected transactions between the Bank, its ultimate holding company and the fellow subsidiaries under the Listing Rules have been granted by the Stock Exchange in March 2002, February 2003 and April 2005 respectively.

The Independent Non-executive Directors have reviewed and confirmed that the connected transactions to which three conditional waivers have been granted by the Stock Exchange were conducted in the following manner:

- Such transactions were:
  - entered into by the Bank in the ordinary and usual course of its business:
  - entered into on an arm's length basis, as applicable;
  - conducted either (a) on normal commercial terms; or (b) if there are no sufficient comparable transactions to judge whether they are on normal commercial terms, on terms that are fair and reasonable so far as the Bank and the independent shareholders are concerned; and
  - (iv) entered into either (a) in accordance with the terms of the agreements governing such transactions; or (b) (where there are no such agreements) on terms that are no less favourable than those available to or from independent third parties, as applicable.

### Report of the Directors

各相關類別之關連交易之年度總值並未超過年度上 限或指定限額(如適用)。

本銀行已接獲核數師於二零零六年三月二十一日發出之 函件,當中確認下列各項:(i)持續關連交易乃於本銀行 一般及日常業務過程中訂立; (ii)持續關連交易乃按照本 銀行同樣適用於與第三方進行之交易之政策及程序獲批 准;(iii)持續關連交易乃介乎同樣適用於與第三方進行之 交易之管理層控制限額、及管理層為遵守香港銀行業條 例及上市規則有關關連交易之規定而設定之特定控制限 額內;(iv)於任何時間點對並未於香港註冊為或視為認可 機構之中國工商銀行集團任何成員公司之未清交易總額 不超過有關年度上限或指定限額(如適用)及(v)持續關連 交易乃按不遜於給予其他獨立第三者或獲其他獨立第三 者授予之條款(如適用)訂立。

### 董事及行政總裁持有股份、相關股份及債券 之權益及淡倉

於二零零五年十二月三十一日,據本銀行根據證券及期 貨條例(「證券及期貨條例」)第XV部第352條存置之登記 冊所載,或本銀行及聯交所根據《上市發行人董事進行 證券交易的標準守則》所得悉,本銀行董事及行政總裁 於本銀行及其相聯法團(定義見證券及期貨條例第XV部) (「相聯法團」)之股份、有關股份及債券中擁有之權益如 下:

### 本銀行每股面值2港元之普通股數目

The annual aggregate value of each of the relevant categories of the connected transactions had not exceeded the annual upper limit or specified threshold, as applicable.

A letter dated 21 March 2006 was received from the auditors of the Bank which stated that the auditors were not aware of any exceptions to (i) Continuing Connected Transactions are entered into in the ordinary and usual course of the Bank's business; (ii) Continuing Connected Transactions are approved in accordance with the Bank's policies and procedures which also apply to transactions entered into with third parties; (iii) Continuing Connected Transactions are within the management control limits which also apply to transactions with third parties, and the specific control limits which management have put into place for the purpose of complying with requirements of the Hong Kong Banking Ordinance and the Listing Rules on the connected transactions; (iv) the aggregated outstanding exposure to any member of the ICBC Group which is not registered or regarded as an authorized institution in Hong Kong at any point of time does not exceed relevant annual upper limits or specified threshold, as applicable and (v) Continuing Connected Transactions are entered into on terms no less favourable than terms available to or from independent third parties, as applicable.

### DIRECTORS' AND CHIEF EXECUTIVE'S INTERESTS AND SHORT POSITIONS IN SHARES, UNDERLYING SHARES AND **DEBENTURES**

As at 31 December 2005, the interests of the Directors and Chief Executive of the Bank in the shares, underlying shares and debentures of the Bank and its associated corporations (within the meaning of Part XV of the Securities and Futures Ordinance (the "SFO")) (the "Associated Corporations") as recorded in the register required to be kept under section 352 of the SFO, or as otherwise notified to the Bank and the Stock Exchange pursuant to the Model Code for Securities Transactions by Directors of Listed Issuers, were as follows:

持有う

佔全部已發行

### Ordinary shares of HK\$2 each in the Bank

董事名稱:	Name of Director	個人權益 Personal interests	股份總數 Total number of shares held	股本百分比 % of total issued shares
姜建清博士 朱琦先生	Dr. Jiang Jianqing Mr. Zhu Qi	14,000 50.000	14,000 50.000	0.001% 0.004%
張懿先生 袁金浩先生	Mr. Zhang Yi Mr. Yuen Kam Ho, George	2,000 50,000	2,000 50,000	0.004% 0.0002% 0.004%

上述全部權益皆為好倉。根據本銀行按證券及期貨條例 第352條而存置之登記冊所示,於二零零五年十二月三 十一日,並無淡倉記錄。

除上述者外,於二零零五年十二月三十一日,本銀行各 董事或行政總裁或彼等之配偶或18歲以下之子女概無獲 授或行使可認購本銀行或其任何相聯法團之任何股份或 **債券之權利。** 

All the interests stated above represent long positions. As at 31 December 2005, no short positions were recorded in the register required to be kept under Section 352 of the SFO.

Save as disclosed above, as at 31 December 2005, none of the Directors or Chief Executive of the Bank or their spouses or children under 18 years of age were granted, or had exercised, any rights to subscribe for any equity or debt securities of the Bank or any of its Associated Corporations.

### Report of the Directors

### 董事收購股份之權利

本銀行、其控股公司、各附屬公司或各同系附屬公司於 年內任何時間概無訂立任何安排,致使本銀行董事可藉 收購本銀行或任何其他法人團體之股份或債券而獲益。

### 主要股東持有股份及相關股份之權益及淡倉

於二零零五年十二月三十一日,就董事會所知,下列人士(本銀行董事或行政總裁以外)擁有本銀行5%或以上之已發行股本或根據證券及期貨條例第XV部第2及3分部須向本銀行作出披露或根據證券及期貨條例第336條須存置之本銀行股份或相關股份之淡倉:

### 本銀行每股面值2港元之普通股數目

#### **DIRECTORS' RIGHTS TO ACQUIRE SHARES**

At no time during the year was the Bank or any of its holding company, subsidiaries, or fellow subsidiaries a party to any arrangement to enable the Directors of the Bank to acquire benefits by means of the acquisition of shares in, or debentures of, the Bank or any other body corporate.

# SUBSTANTIAL SHAREHOLDERS' INTERESTS AND SHORT POSITIONS IN SHARES AND UNDERLYING SHARES

As at 31 December 2005, so far as the Directors were aware, the following persons (other than a Director or Chief Executive of the Bank) were interested in 5% or more of the issued share capital or short positions in shares or underlying shares of the Bank which would fall to be disclosed to the Bank under Divisions 2 and 3 of Part XV of the SFO or which were required to be kept under Section 336 of the SFO:

持有之

佔全部已發行

### Ordinary shares of HK\$2 each in the Bank

		股份總數	股本百分比
		Total	% of total
		number of	issued
股東名稱	Name of shareholders	shares held	shares
中國工商銀行股份有限公司	Industrial and Commercial Bank of China Limited		
(簡稱中國工商銀行)	(formerly known as The Industrial and Commercial Bank of China)	669,587,059	59.72%
Fortis Bank SA/NV*	Fortis Bank SA/NV*	100,913,330	9.00%
Fortis N.V.*	Fortis N.V.*	100,913,330	9.00%
Fortis SA/NV*	Fortis SA/NV*	100,913,330	9.00%
Fortis Brussels SA/NV*	Fortis Brussels SA/NV*	100,913,330	9.00%

\* Fortis Bank SA/NV為本銀行100,913,330股普通股之合法擁有人。由於Fortis N.V.及Fortis SA/NV各自有權於Fortis Brussels SA/NV之股東大會上行使或控制行使三分之一或以上之投票權,而Fortis Brussels SA/NV有權於Fortis Bank SA/NV之股東大會上行使或控制行使三分之一或以上之投票權,故Fortis N.V. Fortis SA/NV及Fortis Brussels SA/NV持有該等股份之權益。

上述全部權益皆為好倉。根據本銀行按證券及期貨條例 第336條而存置之登記冊所示,於二零零五年十二月三 十一日,並無淡倉記錄。

除上述所披露者外,於二零零五年十二月三十一日,概無任何人士(本銀行之董事及最高行政人員以外)曾知會本銀行,擁有根據證券及期貨條例第XV部之條文須向本銀行披露或記載於本銀行按證券及期貨條例第336條存置之登記冊內之本銀行股份或相關股份之權益或淡倉。

### 管理合約

年內並無訂立或訂有任何涉及本銀行全部或大部份業務 之管理及行政合約。 \* Fortis Bank SA/NV is the legal owner of 100,913,330 ordinary shares of the Bank. Each of Fortis N.V., Fortis SA/NV and Fortis Brussels SA/NV is interested in such shares as a result of Fortis N.V. and Fortis SA/NV being entitled to exercise, or control the exercise of, one-third or more of the voting power at the general meetings of Fortis Brussels SA/NV and Fortis Brussels SA/NV being entitled to exercise, or control the exercise of, one-third or more of the voting power at general meetings of Fortis Bank SA/NV.

All the interests stated above represent long positions. As at 31 December 2005, no short positions were recorded in the register required to be kept under Section 336 of the SFO.

Save as disclosed above, as at 31 December 2005, the Bank had not been notified by any persons (other than Directors and Chief Executive of the Bank) who had interest in or short positions in the shares or underlying shares of the Bank which would fall to be disclosed to the Bank under the provisions of Part XV of the SFO or which were required to be kept under Section 336 of the SFO.

### MANAGEMENT CONTRACTS

No contracts concerning the management and administration of the whole or any substantial part of the business of the Bank were entered into or existed during the year.

## Report of the Directors

### 主要客戶

本集團本年度最大五名客戶佔本集團之利息收入及其他 營業收入總和少於30%。

### 公眾持股量

根據本銀行從公開途徑所得之資料及據本銀行董事會所 知悉,本銀行截至本報告日期一直維持上市規則所訂明 之公眾持股量。

### 企業管治

本銀行致力維持高標準之企業管治常規,並遵守香港金 融管理局於二零零一年九月二十一日頒佈之《本地註冊 認可機構的企業管治》監管政策手冊所載之標準。本銀 行企業管治常規之詳情載於二零零五年年報第58至67頁 之企業管治報告。

### 遵守《本地註冊認可機構披露財務資料》監管 政策手册

本銀行已全面遵守香港金融管理局於二零零二年十一月 八日頒佈之《本地註冊認可機構披露財務資料》監管政策 手冊所載之披露規定。

### 董事於競爭性業務之權益

以下為根據上市規則第8.10(2)段須予披露之資料:

朱琦先生為工商東亞金融控股有限公司之副董事長及工 商國際金融有限公司之主席。

陳愛平先生為廈門國際銀行及工商東亞金融控股有限公

Damis Jacobus Ziengs先生為富通保險之亞洲區行政總 裁。

### 核數師

賬目由羅兵咸永道會計師事務所審核。羅兵咸永道會計 師事務所將於本銀行應屆股東週年大會任滿告退,惟符 合資格並願重選連任。

承董事會命 姜建清博士

香港,二零零六年三月二十一日

#### **MAJOR CUSTOMERS**

During the year, the five largest customers of the Group accounted for less than 30% of the total of interest income and other operating income of the Group.

#### **PUBLIC FLOAT**

As at the date of this report, the Bank has maintained the prescribed public float under the Listing Rules, based on the information that is publicly available to the Bank and within the knowledge of the Directors of the Bank.

#### **CORPORATE GOVERNANCE**

The Bank is committed to maintain high standards of corporate governance practices and also follows the module set out in the Supervisory Policy Manual entitled "Corporate Governance of Locally Incorporated Authorised Institutions" issued by the Hong Kong Monetary Authority on 21 September 2001. Details of the Bank's corporate governance practices are set out in the Corporate Governance Report on pages 58 to 67 of its 2005 Annual Report.

### COMPLIANCE WITH THE SUPERVISORY POLICY MANUAL ENTITLED "FINANCIAL DISCLOSURE BY LOCALLY INCORPORATED AUTHORIZED INSTITUTIONS"

The Bank has fully complied with the disclosure requirements set out in the Supervisory Policy Manual entitled "Financial Disclosure by Locally Incorporated Authorized Institutions" issued by the Hong Kong Monetary Authority on 8 November 2002.

### **DIRECTORS' INTEREST IN COMPETING BUSINESS**

Set out below is information disclosed pursuant to Rule 8.10(2) of the Listing Rules as at the end of the year:

Mr. Zhu Qi is the Deputy Chairman of ICEA Finance Holdings Limited and the Chairman of Industrial and Commercial International Capital Limited.

Mr. Chen Aiping is the Director of Xiamen International Bank and ICEA Finance Holdings Limited.

Mr. Damis Jacobus Ziengs is the Chief Executive Officer, Asia of Fortis Insurance International

### **AUDITORS**

The accounts have been audited by PricewaterhouseCoopers who will retire at the forthcoming annual general meeting of the Bank and, being eligible, offer themselves for re-appointment.

On behalf of the Board Dr. Jiang Jianqing

Chairman

Hong Kong, 21 March 2006

### Corporate Governance Report

本銀行致力維持高水平之企業管治常規,並遵循香港金融管理局於二零零一年九月二十一日發出之《本地註冊認可機構的企業管治》監管政策手冊之規定。本銀行於截至二零零五年十二月三十一日止財政年度內一直遵守上市規則附錄十四所載之企業管治常規守則(「守則」)之守則條文,惟以下有關段落內所解釋偏離守則條文第A.4.1條、A.4.2條、E.1.2條及E.2.1條之情況除外。

### A. 董事會

#### A.1 董事會

董事會成員集體負責本銀行之整體領導及管治,並共同承擔指引及監督本銀行事務之責任,藉以推動本銀行成功發展。董事會制定本銀行之策略,並監察高級管理層之表現及 運作。

董事會最低限度每季舉行一次會議,該等定 期董事會會議一般由過半數有權出席之董事 親身或透過電子通訊方式積極參與。董事會 於有需要時將舉行特別會議。

本銀行之董事會於二零零五年舉行了四次定 期會議,個別董事之出席記錄如下: The Bank is committed to maintain high standards of corporate governance practices and also follows the module set out in the Supervisory Policy Manual entitled "Corporate Governance of Locally Incorporated Authorised Institutions" issued by the Hong Kong Monetary Authority on 21 September 2001. The Bank has complied with the code provisions set out in code provisions set out in the Code on Corporate Governance Practices (the "Code") contained in Appendix 14 of the Listing Rules throughout the financial year ended 31 December 2005, except for the deviations from Code Provisions A.4.1, A.4.2, E.1.2 and E.2.1 which are explained in the relevant paragraphs below.

### A. BOARD OF DIRECTORS

#### A.1 The Board

The Board of Directors has the collective responsibility for leadership and control of the Bank and be collectively responsible for promoting the success of the Bank by directing and supervising the Bank's affairs. The Board sets strategies for the Bank and monitors the performance and activities of the senior management.

The Board meetings are held at least once every quarter, such regular Board meetings will normally involve the active participation, either in person or through other electronic means of communication, of a majority of Directors entitled to be present. Special Board meetings will be held when necessary.

The Board of the Bank held four regular meetings in 2005. The attendance records of individual Directors are as follows:

於二零零五年有關董事任期

董事姓名	No Name of Director	内舉行之董事會會議次數 umber of Board Meetings held during the Director's Term of Office in 2005	出席會議次數 Number of Meetings Attended
姜建清博士	Dr. Jiang Jianqing		
(主席兼非執行董事)	(Chairman, Non-executive Director)	4	4
王麗麗女士	Ms. Wang Lili		
(副主席兼 非執行董事)	(Vice Chairman, Non-executive Director)	4	3
朱琦先生	Mr. Zhu Qi		
(董事總經理暨行政總裁)	(Managing Director and Chief Executive Officer)	4	4
陳愛平先生	Mr. Chen Aiping		
(非執行董事)	(Non-executive Director)	4	4
黃遠輝先生	Mr. Wong Yuen Fai		
(執行董事)	(Executive Director)	4	4
張懿先生	Mr. Zhang Yi		
(執行董事,於二零零五年三月十五日獲委任)	(Executive Director, appointed on 15 March 200s	5) 2	2
Damis Jacobus Ziengs先生	Mr. Damis Jacobus Ziengs		
(非執行董事)	(Non-executive Director)	4	4
王于漸先生	Mr. Wong Yue Chim, Richard		
(獨立非執行董事)	(Independent Non-executive Director)	4	2
徐耀華先生	Mr. Tsui Yiu Wa, Alec		
(獨立非執行董事)	(Independent Non-executive Director)	4	4
袁金浩先生	Mr. Yuen Kam Ho, George		
(獨立非執行董事)	(Independent Non-executive Director)	4	4
王岩先生	Mr. Wang Yan		
(前執行董事,於二零零五年一月十五日辭任)	(Former Executive Director, resigned on 15 Janu	ary 2005) 0	0

### Corporate Governance Report

本銀行董事會定期會議之議程經諮詢董事後 擬定。董事於合適時可尋求獨立專業意見, 以協助彼等履行本銀行之職務。董事亦可獲 得公司秘書之意見及服務,確保董事會程序 及所有適用規則及規例均獲得遵守。

公司秘書於舉行會議日期前最少兩星期前向 全體董事發出會議通告,以讓所有董事獲得 充裕之通知期,方便安排時間出席。或遇特 殊情況,公司秘書將盡快以電話通知所有董 事有關會議日期。

董事會及其轄下委員會之會議紀錄,已對會 議上董事會及委員會所考慮事項及達致之決 定作足夠詳細之記錄,其中包括董事提出之 任何疑慮或所表達之異議意見。會議紀錄之 初稿及最終定稿會發送全體董事,以供彼等 發表意見及存檔之用。

本銀行董事會、審核委員會、提名委員會及 風險管理委員會之會議紀錄由公司秘書備存。 董事會屬下其他委員會(列於本報告第D.2段 下)之會議紀錄,則由每個委員會委任之秘書 負責備存。在發出合理通知之情況下,董事 可在任何合理時段查閱董事會及其轄下所有 委員會之會議紀錄。

### A.2 主席及行政總裁

姜建清博士為本銀行非執行董事兼董事會主 席,朱琦先生則為本銀行行政總裁。在經驗 豐富之高級管理層之支持下,朱先生履行監 督本銀行日常管理及營運之職責,包括執行 董事會不時採納之主要策略及措施。董事會 主席及本銀行行政總裁之角色互相分立,各 自有明確之職責區分。

### A.3 董事會之組成

於本報告刊發日期,本銀行之董事會由十名 董事組成,當中包括三名執行董事、四名非 執行董事及三名獨立非執行董事。所有載有 董事姓名之公司通訊中,已按董事類別明確 説明各董事身份。所有獨立非執行董事均符 合上市規則第3.13條評估其獨立性之指引。

The Directors of the Bank are consulted to include matters in the agenda of for regular Board meetings. The Director(s) may seek independent professional advice in appropriate circumstances to assist him/her in discharging his/her duties to the Bank. The Directors also have access to advice and services of the Company Secretary to ensure due compliance of the Board procedures, and all applications rules and regulations.

Notice of meeting shall be given to all Directors by the Company Secretary at least two weeks before the date of the meeting to provide sufficient notice to give all Directors an opportunity to attend. Under special circumstances, the Company Secretary will promptly contact all Directors by way of telephone.

Minutes of the meetings of the Board and the Board committee have been recorded in sufficient detail the matters considered by the Board and the committees, decisions reached, including any concerns raised by Directors or dissenting views expressed. Draft and final versions of the minutes of the Board are sent to all Directors for their comment and records respectively.

Minutes of the meetings of the Board, the Audit Committee, the Nomination Committee and the Risk Management Committee of the Bank are kept by the Company Secretary. Minutes of the meetings of the other Board committees (as listed under Section D.2 of this report) are kept by the appointed secretary of each committee. Minutes of the meetings of the Board and all the Board committees are open for inspection at any reasonable time on reasonable notice by any Director.

### A.2 Chairman and Chief Executive Officer

Dr. Jiang Jianging is a Non-executive Director and the Chairman of the Board. Mr. Zhu Qi is the Chief Executive Officer of the Bank. With the support of the experienced senior management, Mr. Zhu assumes the responsibility to supervise the daily management and operations of the Bank, including the implementation of major strategies and initiatives adopted by the Board of Directors from time to time. The roles of Chairman of the Board and Chief Executive Officer of the Bank are segregated, with a clear division of responsibilities.

### A.3 Board Composition

As at the date of the report, the Board of the Bank consisted of 10 Directors comprising three Executive Directors, four Non-executive Directors and three Independent Non-executive Directors. All the Directors are expressly identified by such categories in all corporate communications that disclose their names. All the Independent Nonexecutive Directors meet the guidelines for assessment of their independence as set out in Rule 3.13 of the Listing Rules.

### Corporate Governance Report

本銀行受惠於各董事豐富之業務、銀行及專業經驗。有關董事履歷之詳情載於本銀行二零零五年年報「董事及高層管理人員簡歷」一節。

### A.4 委任、重選和罷免

本銀行之非執行董事及獨立非執行董事並無指定任期,但須根據本銀行之組織章程細則於股東週年大會上輪席告退及膺選連任。除本銀行之董事總經理外,於每屆股東週年大會上當時三分一之董事(若董事數目並非三之倍數,則取其最接近者,但不能超過三分一)須輪席告退,為填補臨時空缺而被委任或任擔任新增董事之任何董事之任期,數直至下屆股東週年大會為止。所有退任董事均符合資格膺選連任。

為遵守守則條文第 A.4.2條,本銀行之董事總經理朱琦先生將於本銀行應屆股東週年大會上自願退任,並符合資格膺選連任。

張懿先生於二零零五年三月十五日獲委任為本銀行之董事,並應已於二零零五年四月十四日舉行之二零零四年股東週年大會上退任。鑑於本銀行二零零四年股東週年大會通告於委任張懿先生前已發出,而張懿先生於截至二零零四年股東週年大會日期為止獲委任之時間將為不足一個月,為符合本銀行及五年股東边年大會上退任,並符合資格膺選連任。

除董事總經理將於本銀行應屆股東週年大會 上膺選連任外,截至本報告日期,並無董事 在任超過三年。

提名委員會於二零零五年一月二十日成立,並以書面訂明具體之職權範圍,清楚說明委員會之職權及責任。提名委員會之職權範聞已包括載於守則第 A.4.5(a)至(d)段所列明之責任,惟因應需要而作出適當修改。提名委員會負責就本銀行新委任董事及高級行政委員(例如行政總裁、替任行政總裁、財務總監等)評估候選人之合適性及向董事作出該等委任之推薦建議。委員會直接向董事會匯報並每年至少開會一次。

提名委員會現有成員為兩名獨立非執行董事 徐耀華先生(主席)及袁金浩先生,以及非執 行董事陳愛平先生。 The Bank benefits from the substantial business, banking and professional experience of its Directors. Biography of the Directors is set out in the "Biographical Details of Directors and Senior Management" section under the Bank's 2005 Annual Report.

#### A.4 Appointments, Re-election and Removal

The Non-executive Directors and the Independent Non-executive Directors of the Bank are not appointed for specific term but subject to the retirement by rotation at and re-election at the annual general meetings in accordance with the Bank's Articles of Association. Save for the Managing Director of the Bank, at each annual general meeting one-third of the Directors for the time being or, if their number is not a multiple of three, then the number nearest but not exceeding one-third, shall retire from office by rotation and any Director appointed by the Directors to fill a casual vacancy or as an addition shall hold office only until the next following annual general meeting. All the retiring Directors are eligible for re-election.

In compliance with the requirement of Code Provision A.4.2, Mr. Zhu Qi, the Managing Director of the Bank, will offer himself for retirement at the forthcoming annual general meeting of the Bank and being eligible, will offer himself for re-election.

Mr. Zhang Yi who was appointed as a Director of the Bank on 15 March 2005 should have retired at the 2004 Annual General Meeting of the Bank held on 14 April 2005. As the Notice of 2004 Annual General Meeting of the Bank was issued before the appointment of Mr. Zhang Yi and Mr. Zhang Yi would only be appointed for less than one month by the date of the 2004 Annual General Meeting. For the best interests of the Bank and its shareholders, Mr. Zhang Yi will retire at the forthcoming 2005 Annual General Meeting, and shall then be entitled for re-election.

Save for the Managing Director who will offer himself for re-election at the forthcoming annual general meeting of the Bank, as at the date of this report, no Director held office for over three years.

The Nomination Committee was established on 20 January 2005 with specific Terms of Reference, which state clearly with its authority and duties. The Terms of Reference of the Nomination Committee have included the specific duties set out in paragraphs A.4.5(a) to (d) of the Code, with appropriate modifications when necessary. It is responsible for assessing the suitability of the candidates and recommending to the Board all new appointments of Directors and senior executives (such as chief executive officer, alternate chief executive, chief financial officer). The Committee reports directly to the Board of Directors and meets at least once a year.

The current members of the Nomination Committee are two Independent Non-executive Directors, namely Mr. Tsui Yiu Wa, Alec (Chairman) and Mr. Yuen Kam Ho, George, and a Non-executive Director, namely Mr. Chen Aiping.

### Corporate Governance Report

本銀行之提名委員會於二零零五年舉行了兩 次會議,個別成員之出席記錄如下:

The Nomination Committee of the Bank held two meetings in 2005 and the attendance records of the individual members are as follows:

出席會議次數

委員會成員姓名	Name of Committee Member	Number of Meetings Attended
	Mr. Tsui Yiu Wa, Alec	
(獨立非執行董事兼主席)	(Independent Non-executive Director and Chairman)	2
袁金浩先生	Mr. Yuen Kam Ho, George	
(獨立非執行董事)	(Independent Non-executive Director)	2
陳愛平先生	Mr. Chen Aiping	
(非執行董事)	(Non-executive Director)	1

年內,本銀行之提名委員會考慮及向董事會 推薦委任馮兆明先生為本銀行風險總監兼副 總經理。

### A.5 董事之職責

本銀行定期提示全體董事其職能及責任,並 向彼等提供有關法律及法規最新發展之資料。 透過定期舉行之董事會會議及定期向全體董 事發出財務報告及其他文件(例如其他董事會 委員會會議紀錄),所有董事均獲知會本銀行 之業務營運及財務狀況。

董事會之職權範圍內列明本銀行非執行董事 之職能,包括守則第A.5.2(a)至(d)條之守則條 文所列明之職能(惟因應需要而作出修改)。

本銀行已採納上市規則附錄十所載之上市發 行人董事進行證券交易的標準守則,作為本 銀行董事進行證券交易之操守守則。經向所 有董事(包括已於二零零五年辭任或獲委任之 董事)作出特定查詢後,本銀行確認,各董事 於截至二零零五年十二月三十一日止年度一 直遵守標準守則所載之規定準則。

### A.6 資料提供及使用

董事可全面及及時地獲得與本銀行有關之所 有資料,以使彼等在履行作為董事之職務及 職責上可作出知情之決定。董事會及每名董 事有自行接觸本銀行高級管理人員之獨立途 徑。

During the year, the Nomination Committee of the Bank considered and recommended to the Board the appointment of Mr. Fung Siu Ming as the Chief Risk Officer and a Deputy General Manager of the Bank.

### A.5 Responsibilities of Directors

The Bank regularly reminds all Directors of their functions and responsibilities and updates them of the legal and regulatory developments. Through regular Board meetings and circulation of regular financial reports and other materials (such as the minutes of the meetings of the other Board committees), all Directors are informed of the business operation and financial situation of the Bank.

The functions of the Non-executive Directors of the Bank as set out in the Terms of Reference of the Board of Directors include the functions as specified in Code Provision A.5.2 (a) to (d) of the Code (with appropriate modifications when necessary).

The Bank has adopted the Model Code for Securities Transactions by Directors of Listed Issuers set out in Appendix 10 of the Listing Rules as its own code of conduct regarding Directors' securities transactions. The Bank confirms that, having made specific enquiry of all Directors (including those who have resigned to be Directors or who have become Directors during the year of 2005), the Directors have complied with the required standard set out in the Model Code for the year ended 31 December 2005.

### A.6 Supply of and Access to Information

The Directors have full and timely access to all relevant information of the Bank so that they can make an informed decision in discharging their duties and responsibilities as Directors. The Board and each Director has separate and independent access to the management of the Bank.

### Corporate Governance Report

### B. 董事及高級管理層之薪酬

### B.1 薪酬及披露之水平及組成

本銀行於二零零五年一月二十日成立薪酬委 員會, 並書面制定其職權範圍, 清楚列明其 職權及職責。該委員會負責監督本銀行董事 及高層管理人員之薪酬,以確保彼等之薪酬 與其職務相稱,並與本銀行之文化、策略及 監控環境配合一致。該委員會亦負責就本銀 行之薪酬政策架構向董事會作出推薦建議。 該委員會直接向董事會匯報,並每年至少開 會一次。

薪酬委員會之現有成員為三名獨立非執行董 事,即袁金浩先生(主席)、王干漸教授, S.B.S.,太平紳士,及徐耀華先生,另有兩名 非執行董事陳愛平先生及Damis Jacobus Ziengs 先生。

本銀行之薪酬委員會於二零零五年舉行了一 次會議,個別成員之出席記錄如下:

### B. REMUNERATION OF DIRECTORS AND SENIOR MANAGEMENT

### B.1 The Level and Make-up of Remuneration and Disclosure

The Remuneration Committee of the Bank was established on 20 January 2005 with specific Terms of Reference, which state clearly with its authority and duties. It oversees the remuneration of the Directors and senior management of the Bank to ensure that their remuneration is appropriate for their duties and consistent with the Bank's culture, strategy and control environment. The Committee is also responsible for recommending to the Board on the Bank's remuneration policy framework. The Committee reports directly to the Board of Directors and meets at least once a year.

The current members of the Remuneration Committee are three Independent Non-executive Directors, namely Mr. Yuen Kam Ho. George (Chairman), Professor Wong Yue Chim, Richard, S.B.S., J.P., and Mr. Tsui Yiu Wa, Alec, and two Non-executive Directors, namely Mr. Chen Aiping and Mr. Damis Jacobus Ziengs.

The Remuneration Committee of the Bank held one meeting in 2005 and the attendance records of the individual members are as follows:

### 出席會議次數

委員會成員姓名	Name of Committee Member	Number of Meetings Attended
	Mr. Yuen Kam Ho, George	
(獨立非執行董事及主席)	(Independent Non-executive Director and Chairman)	1
王于漸先生	Mr. Wong Yue Chim, Richard	
(獨立非執行董事)	(Independent Non-executive Director)	0
徐耀華先生	Mr. Tsui Yiu Wa, Alec	
(獨立非執行董事)	(Independent Non-executive Director)	1
陳愛平先生	Mr. Chen Aiping	
(非執行董事)	(Non-executive Director)	1
Damis Jacobus Ziengs先生	Mr. Damis Jacobus Ziengs	
(非執行董事)	(Non-executive Director)	0

有關各董事於二零零五年之薪酬資料,載於 本銀行二零零五年年報賬目附註13。

年內,薪酬委員會考慮及向董事會推薦本銀 行集團截至二零零四年十二月三十一日止年 度之表現分紅(包括執行董事之表現分紅)。 該委員會亦考慮及向董事會推薦應向非執行 董事及獨立非執行董事派發截至二零零四年 十二月三十一日止年度之袍金。

Information relating to the remuneration of each Director for 2005 is set out in Note 13 to the Notes to Accounts of the 2005 Annual Report of the Bank.

During the year, the Remuneration Committee considered and recommended to the Board the allocation of performance bonus of the Bank group (including that of the Executive Directors) for the year ended 31 December 2004. The Committee also considered and recommended to the Board the fees payable to the Nonexecutive Directors and the Independent Non-executive Directors for the year ended 31 December 2004.

### Corporate Governance Report

### C. 問責及審計

#### C.1 財務報告

董事會每月獲提呈財務業績報告,供董事會 持續進行監察。於每次召開董事會會議時將 向董事會匯報本銀行之業務表現及財務狀況, 以協助董事會對本銀行之表現、狀況及前景 達致平衡、清晰及全面之評估。

各董事知悉彼等有編製本銀行賬目之責任。 於二零零五年十二月三十一日,董事並不知 悉有任何重大不明朗因素與可能導致本銀行 按持續基準經營構成疑問之事件或情況。董 事已按持續經營基準編製本銀行之財務報表。

外聘核數師就其財務申報責任發出之聲明載 於本銀行二零零五年年報第68頁核數師報告。

#### C.2 內部監控

董事會負責本銀行之內部監控系統,並透過 本銀行穩健妥善之程序、政策及系統,審閱 本銀行及其附屬公司之效率。評估涵蓋所有 重要之監控方面,包括財務監控、營運監控 及合規監控以及風險管理功能。

內部稽核部持續評估本銀行之內部監控, 並 每年至少四次向審核委員會匯報有關內部監 控之重要審閱結果。審核委員會之會議紀錄 之副本亦會送呈董事會以供參閱。

### C.3 審核委員會

本銀行已成立審核委員會,並以書面訂明具 體之職權範圍,清楚説明委員會之職權及責 任。審核委員會之職權範圍已包括守則條文 第C.3.3條所載之職責,惟因應需要而作適當 修改。該委員會審閱外部及內部審核以及內 部監控及風險評估之有效性。

審核委員會現有之成員為非執行董事陳愛平 先生及三名獨立非執行董事王于漸敎授, S.B.S.,太平紳士(主席)、除耀華先生及袁金 浩先生。

### C. ACCOUNTABILITY AND AUDIT

#### C.1 Financial Reporting

Monthly reports on financial results are submitted to the Board for ongoing monitoring. Business performance and financial situation of the Bank are reported to the Board at each Board meeting to assist the Board to have a balanced, clear and comprehensive assessment of the Bank's performance, position and prospects.

The Directors acknowledge their responsibility for preparing the accounts of the Bank. As at 31 December 2005, the Directors are not aware of any material uncertainties relating to events or conditions which may cast significant doubt upon the Bank's ability to continue as a going concern. The Directors have prepared the financial statements of the Bank on a going concern basis.

A statement by the external auditors with respect to their financial reporting responsibilities is included in the Auditors' Report on page 68 of the Bank's 2005 Annual Report.

#### C.2 Internal Controls

The Board is responsible for the system of the internal control and the review of the effectiveness of the Bank and its subsidiaries through well-established procedures, policies and systems of the Bank. The review covers all material controls, including financial, operational and compliance control and risk management functions.

The Internal Audit Department evaluates the Bank's internal controls on an on-going basis and reports to the Audit Committee at least 4 times each year on significant findings on internal controls. Copy of the minutes of the Audit Committee meetings will also be sent to the Board for information.

### C.3 Audit Committee

The Bank has established an Audit Committee with specific written Terms of Reference set out clearly its authority and responsibilities. The Terms of Reference of the Audit Committee have included the duties set out in Code Provision C.3.3 of the Code, with appropriate modifications when necessary. It reviews the effectiveness of both the external and internal audit and of internal controls and risk evaluation

The current members of the Audit Committee are Mr. Chen Aiping, a Non-executive Director and the three Independent Non-executive Directors, namely Professor Wong Yue Chim, Richard, S.B.S., J.P. (Chairman), Mr. Tsui Yiu Wa, Alec and Mr. Yuen Kam Ho, George.

陳愛平先生

(非執行董事)

### Corporate Governance Report

審核委員會於二零零五年舉行了四次會議, 所有會議均由本銀行之外聘核數師列席。審 核委員會之個別成員出席記錄如下:

The Audit Committee held four meetings in 2005 and all the meetings were with the participation of the external auditors of the Bank. The attendance records of the individual members at the Audit Committee are as follows:

出席會議次數 委員會成員姓名 Name of Committee Member **Number of Meetings Attended** 王于漸先生 Mr. Wong Yue Chim, Richard (Independent Non-executive Director and Chairman) (獨立非執行董事及主席) 3 袁金浩先生 Mr. Yuen Kam Ho, George (獨立非執行董事及替任主席) (Independent Non-executive Director and Alternate Chairman) 4 徐耀華先生 Mr. Tsui Yiu Wa, Alec (獨立非執行董事) (Independent Non-executive Director) 4

年內,支付予本集團之外聘核數師提供核數 服務與非核數服務之費用分別為3,611,000港 元及6,979,000港元。重大非核數服務及支付 費用之詳情如下:

Mr. Chen Aiping

(Non-executive Director)

During the year, the fees paid to the external auditors of the Group for the audit services and non-audit services amounted to HK\$3,611,000 and HK\$6,979,000 respectively. Details of the significant non-audit service assignments and the fees paid are as follows:

1

非核數服務性質	Nature of Non-audit Service	所付費用 Fees Paid
税務服務	Tax Service	HK\$260,000
審計相關服務	Audit related services	HK\$1,800,000
其他服務	Other Services	HK\$24,000
非經常專案	Ad Hoc Projects	HK\$4,895,000

本銀行審核委員會在年內所履行之工作摘要 如下:

- 會見香港金融管理局,就內部監控、風 險管理及合規職能方面交換意見;
- 會見外聘核數師以商討其核數工作之一 船節圍;
- 審閱外聘核數師致管理層之審核情況説 明函件及管理層之回應;
- 審議及批准就二零零五年度聘用外聘核 數師;
- 審核外聘核數師二零零五年度之審核計
- 審閱外聘核數師報告及發現以及管理層 之回應;

During the year, the work performed by the Audit Committee of the Bank is summarised as follows:

- Met with the Hong Kong Monetary Authority to exchange view in the areas of internal controls, risk management and compliance functions;
- Met with the external auditors to discuss the general scope of their audit work;
- Reviewed external auditor's management letter and management's response;
- Reviewed and approved the appointment of external auditors for the year of 2005;
- Reviewed the external auditors' 2005 audit plan;
- Reviewed the external auditors' report and findings and the management's response;

### Corporate Governance Report

- 審閱二零零五年度之內部稽核計劃;
- 審閱內部稽核報告,內部監控評估包括
- 審閱二零零五年度經審核賬目及年度業 績公告;
- 審閱截至二零零五年六月三十日止六個 月之中期報告及中期業績公告。

### D. 董事會權力之轉授

### D.1 管理功能

董事會承擔領導及控制本銀行之責任,並將 其管理及行政功能方面之權力轉授予管理層。 董事會就管理層之權力制定清晰之指引,特 別是報告機制及須經董事會批准之事項(例如 管理層結構、業務目標、策略及業務計劃、 政策以及規定出現重大變動以致可能對本銀 行之財務及風險管理產生重大影響之事宜)。

### D.2 董事會轄下之委員會

除審核委員會(詳情於C.3段披露)、薪酬委員 會(詳情於B.1段披露)及提名委員會(詳情於 A.4段披露)外,董事會亦設立以下四個專責 委員會,該等委員會之成員包括董事及(在適 當之情況下) 其他有關方面之高級行政人員:

#### 1. 管理委員會

管理委員會於二零零一年九月二十四日 成立,負責監督本集團之整體運營。該 委員會之主席由行政總裁擔任,其他委 員會成員則為副總經理及由行政總裁指 派之助理總經理。於本財政年度,該委 員會共召開十五次會議。

- Reviewed the internal audit plan for the year of 2005;
- Reviewed the internal audit reports covering the evaluation of internal controls.
- Reviewed the audited accounts and final results announcement for the year of 2005;
- Reviewed the Interim Report and the interim results announcement for the six months ended 30 June 2005.

### D. DELEGATION BY THE BOARD

### **D.1 Management Functions**

The Board assumes the responsibility for leadership and control of the Bank and delegates aspects of its management and administration functions to the Management. The Board sets up clear guidelines as to the powers to the Management, in particular, with respect to reporting mechanism and the matters that shall be subject to the approval of the Board (such as substantial changes in the management structure, the business objectives, strategies and business plans, the policies and manuals which may substantially affect the financial and risk management of the Bank).

#### **D.2 Board Committees**

Apart from the Audit Committee (particulars are disclosed under C.3), Remuneration Committee (particulars are disclosed under B.1) and the Nomination Committee (particulars are disclosed under A.4), the Board has also established the following four specialised committees which comprise Directors and where appropriate, other senior executives from relevant areas:

### General Management Committee

The General Management Committee was established on 24 September 2001 to supervise the overall operation of the Group. The Chairman of the Committee is the Chief Executive Officer, and the other committee members are the Deputy General Managers and the Assistant General Managers designated by the Chief Executive Officer. 15 meetings were held during the current financial year.

### Corporate Governance Report

### 2. 信貸委員會

信貸委員會制定與信貸相關之政策及程序,以維持本銀行信貸組合質量。該委員會審閱及審批大額信貸風險、管理信貸風險集中、接納或否決新信貸策略,以及就不良信貸客戶作出反應。該委員會由信貸風險管理部主管(主席)、風險總監及業務部門主管組成。

### 3. 資產及負債管理委員會

資產及負債管理委員會於一九九九年七 月十二日成立,負責密切監察各種流 資產及資金。該委員會成員亦因應人 資產及資金。該委員會成員亦因應人 資金水平。該委員會由財務總監( 資金水平。該委員會由財務總監( 員會之主席及秘書)、所有副總理、 員會業務部門之指定助理總經、 負責業、中給風險管理部主管。 該委員會 是 管及企業融資部主管組成。 該委員會 月舉行一次例會。

### 4. 風險管理委員會

#### 2. Credit Committee

The Credit Committee sets up credit related policies and procedures in order to maintain the quality of the credit portfolio of the bank. It reviews and approves large credit exposures, manages credit risk concentration, accepts or rejects new credit strategies and responds to deteriorating credit customers. The Committee consists of the Head of Credit Risk Management Department (Chairman), the Chief Risk Officer and the heads of business lines.

#### 3. Asset and Liability Management Committee

The Asset and Liability Management Committee was established on 12 July 1999 to closely monitor the mix of liquid assets and funding channels, and the exposure to movements in interest rate and foreign exchange. The Committee members also meet to review the optimal liquidity level in response to internal requirements and external market indicators. It comprises the Chief Financial Officer (the Chairman and Secretary of the Committee), all Deputy General Managers, the Designated Assistant General Manager in charge of Business Units, the Chief Risk Officer, the Head of Middle Office Department, the Head of Treasury & Markets Department and the Head of Corporate Finance Department. The Committee meets on a monthly basis.

#### 4. Risk Management Committee

The Risk Management Committee was established on 5 September 2002 to review and report to the Board of Directors on the adequacy and efficiency of risk management procedures, policies and systems of the Group. It focuses on credit risk, interest rate risk, market risk, liquidity risk, operational risk, reputation risk and legal risk. The Committee comprises the Deputy General Manager in charge of Risk Management (Chairman), the Chief Executive Officer, an Independent Non-executive Director of the Bank, the Deputy General Manager in charge of Treasury & Markets, the Deputy General Manager in charge of Systems & IT Department, the Chief Financial Officer, the Chief Operation Officer, the Head of Treasury & Markets Department, Chief Risk Officer, the Head of Credit Risk Department, the Head of Middle Office Department, the Head of Systems & IT Department and the Head of Legal, Compliance and Company Secretarial Department. The Committee meets on a quarterly basis.

### Corporate Governance Report

根據本集團之資產組合結構及風險,本 集團推行壓力測試計劃作為持續風險監 察之一部份,並定期向風險管理委員會 滙報壓力測試結果以作檢討。有關風險 辨悉、衡量及監控之政策及抵禦力的調 整將直接向集團內受影響之部門反映。

此等委員均有特定之書面職權範圍,清 晰列明其職權與職責。審核委員會、薪 酬委員會及提名委員會向董事會報告其 決策或建議。重大事宜須按該等委員會 之職權範圍所訂明留待董事會審批。

### 與股東之間之溝通

#### E.1 有效溝通

會議主席於二零零四年股東週年大會上就每 項議題個別提出決議案,包括重選退任董事 之獨立決議案。本銀行舉行新聞發佈會及分 析員會議,詳盡解釋其年度及中期業績。本 銀行之網站www.icbcasia.com設有「投資者關係」 及「關於我們」之網頁,提供有關本銀行公佈、 新聞發佈及其他業務之最新訊息。

由於主席有其他重要事務安排,未能出席二 零零四年股東週年大會。兩名執行董事及一 名非執行董事及提名委員會主席出席本銀行 二零零四年股東週年大會,並回應股東之提 問。

### E.2 以投票方式表決

於二零零五年寄發予本銀行股東之每份通函 內,均載有符合上市規則及本銀行組織章細 則之投票方式表決程序(惟其中一份遺漏載入 有關內容除外)。本銀行須定期知會股東以投 票方式表決之程序,並確保符合上市規則及 本銀行組織章程細則所載有關以投票方式表 決之規定。

In accordance with the Group' asset portfolio structure and risk profile, the stress-testing program as part of an on-going risk monitoring exercise has been implemented. The stress test results are regularly reported to the Risk Management Committee for review. Policies and tolerances addressing risk identification, measurement, monitoring and control will be directly communicated to those areas affected throughout the Group.

Each of these committees has specific written terms of reference which clearly sets out its authorities and duties. The Audit Committee, the Remuneration Committee and the Nomination Committee are required to report their decisions or recommendations to the Board. Material matters are reserved for the approval of the Board according to the terms of reference of such committees.

### E. COMMUNICATION WITH SHAREHOLDERS

#### **E.1 Effective Communication**

A separate resolution was proposed by the Chairman of the 2004 Annual General Meeting in respect of each separate issue including the re-election of the retiring Directors. The Bank organises press conferences and analysts' meetings to explain its annual and interim results in detail. The website of the Bank www.icbcasia.com contains the "Investor Relations" and "About Us" sections which offer timely access to the Bank's publications, press releases and other business information.

The Chairman was unable to attend the 2004 Annual General Meeting due to other important business engagements. Two Executive Directors, one Non-executive Director and the Chairman of the Nomination Committee attended the 2004 Annual General Meeting of the Bank to answer questions from shareholders.

### E.2 Voting by Poll

The procedures for voting by poll, which comply with the Listing Rules and the Articles of Association of the Bank, are set out in every circular sent to shareholders of the Bank, except for the omission in one circular, during the year of 2005. The Bank shall regularly inform shareholders of the procedure for voting by poll and ensure compliance with the requirements about voting by poll contained in the Listing Rules and the Articles of Association of the Bank.

### 核數師報告

### Auditors' Report

### 致中國工商銀行(亞洲)有限公司 全體股東之核數師報告

(於香港註冊成立之有限公司)

本核數師已完成審核第69至第175之賬目,該等賬目乃 按照香港普遍採納之會計原則編製。

### 董事及核數師各自之責任

香港公司條例規定董事須編製真實兼公平之賬目。在編 製該等真實兼公平之賬目時,董事必須採用適當之會計 政策,並且貫徹應用該等會計政策。

本核數師之責任是根據審核之結果,對該等賬目出具獨 立意見, 並按照香港公司條例第141條僅向整體股東報 告. 除此之外本報告別無其他目的。本核數師不會就本 報告的內容向任何其他人士負上或承擔任何責任。

### 意見之基礎

本核數師已按照香港會計師公會所頒佈之香港審計準則 進行審核工作。審核範圍包括以抽查方式查核與賬目所 載數額及披露事項有關之憑證,亦包括評審董事於編製 賬目時所作之重大估計和判斷,所採用之會計政策是否 適合 貴銀行與 貴集團之具體情況,及有否貫徹應用 並足夠披露該等會計政策。

本核數師在策劃和進行審核工作時,均以取得所有本核 數師認為必需之資料及解釋為目標,以便獲得充分憑證, 就該等賬目是否存有重大錯誤陳述,作出合理之確定。 在作出意見時,本核數師亦已評估該等賬目所載之資料 在整體上是否足夠。本核數師相信我們之審核工作已為 下列意見提供合理之基礎。

### 意見

本核數師認為,上述之賬目足以真實兼公平地顯示 貴 銀行與 貴集團於二零零五年十二月三十一日結算時之 財務狀況,及 貴集團截至該日止年度之盈利及現金流 量,並按照香港公司條例妥為編製。

### 羅兵咸永道會計師事務所

執業會計師

香港,二零零六年三月二十一日

### **AUDITORS' REPORT TO THE SHAREHOLDERS OF** INDUSTRIAL AND COMMERCIAL BANK OF CHINA (ASIA) LIMITED

(incorporated in Hong Kong with limited liability)

We have audited the accounts set out on pages 69 to 175 which have been prepared in accordance with accounting principles generally accepted in Hong Kong.

### RESPECTIVE RESPONSIBILITIES OF DIRECTORS AND **AUDITORS**

The Hong Kong Companies Ordinance requires the directors to prepare accounts which give a true and fair view. In preparing accounts which give a true and fair view it is fundamental that appropriate accounting policies are selected and applied consistently.

It is our responsibility to form an independent opinion, based on our audit, on those accounts and to report our opinion solely to you, as a body, in accordance with section 141 of the Hong Kong Companies Ordinance, and for no other purpose. We do not assume responsibility towards or accept liability to any other person for the contents of this report.

### **BASIS OF OPINION**

We conducted our audit in accordance with Hong Kong Standards on Auditing issued by the Hong Kong Institute of Certified Public Accountants. An audit includes examination, on a test basis, of evidence relevant to the amounts and disclosures in the accounts. It also includes an assessment of the significant estimates and judgements made by the directors in the preparation of the accounts, and of whether the accounting policies are appropriate to the circumstances of the Bank and the Group, consistently applied and adequately disclosed.

We planned and performed our audit so as to obtain all the information and explanations which we considered necessary in order to provide us with sufficient evidence to give reasonable assurance as to whether the accounts are free from material misstatement. In forming our opinion we also evaluated the overall adequacy of the presentation of information in the accounts. We believe that our audit provides a reasonable basis for our opinion.

#### **OPINION**

In our opinion the accounts give a true and fair view of the state of affairs of the Bank and of the Group as at 31 December 2005 and of the Group's profit and cash flows for the year then ended and have been properly prepared in accordance with the Hong Kong Companies Ordinance.

### **PricewaterhouseCoopers**

Certified Public Accountants

Hong Kong, 21 March 2006

## 綜合損益表

## Consolidated Profit and Loss Account

截至二零零五年十二月三十一日止年度 For the year ended 31 December 2005

		附註 Note	2005 千港元 HK\$'000	2004 千港元 HK\$'000
利息收入利息支出	Interest income Interest expense	6	4,180,031 (2,864,034)	2,311,367 (1,036,529)
淨利息收入 其他營業收入	Net interest income Other operating income	7	1,315,997 716,988	1,274,838 370,427
營業收入 營業支出	Operating income Operating expenses	8	2,032,985 (890,225)	1,645,265 (744,309)
未扣除減值損失/準備之營業溢利 出售/重估物業及設備之(虧損)/ 溢利淨額 出售非持作買賣用途之證券之 虧損淨額 出售持至到期證券之溢利淨額 出售備供銷售證券溢利淨額 出售貸款溢利淨額 呆壞賬回撥 貸款減值損失 非持作買賣證券減值虧損	Operating profit before impairment losses/provisions Net (loss)/gain from disposal/reversal of revaluation deficits of property, plant and equipment Net loss on disposal of non-trading securities Net gain on disposal of held-to-maturity securities Net gain on disposal of available-for-sale securities Net gain on disposal of loans Write-back of bad and doubtful debts Impairment losses on loans and advances Impairment losses on non-trading securities	10 10	1,142,760 (699) - 185 65,509 6,162 - (6,324)	900,956  40,116  (71) 15,638  - 21,557  (200)
營業溢利 應佔聯營公司溢利/(虧損) 出售聯營公司虧損	Operating profit Share of profits/(losses) of an associate Loss on disposal of an associate	26	1,207,593 260 -	977,996 (41,225) (92)
除税前溢利 税項	Profit before income taxation Taxation	12	1,207,853 (227,252)	936,679 (176,288)
股東應佔溢利	Profit attributable to the equity holders of the Group	14	980,601	760,391
股息	Dividend	16	594,268	471,584
每股盈利 一基本	Earnings per share – Basic	15	HK\$0.91	HK\$0.80
- 攤薄	– Diluted		HK\$0.91	HK\$0.76

## 綜合資產負債表 Consolidated Balance Sheet

二零零五年十二月三十一日 As at 31 December 2005

 姜建清
 朱琦
 黃遠輝
 鄭佩玲
 Jiang Jianqing

 主席
 董事總經理
 董事暨
 公司秘書
 Chairman

 暨行政總裁
 副總經理

Zhu QiWong Yuen FaiManagingDirector & DeputyDirector &General ManagerChief Executive

Officer

Cheng Pui Ling, Cathy
Company Secretary

## 資產負債表 **Balance Sheet**

二零零五年十二月三十一日 As at 31 December 2005

		附註 Note	2005 千港元 HK\$'000	重報 Restated 2004 千港元 HK\$'000
資產	Assets			
現金及短期資金	Cash and short-term funds	17	24,888,944	12,317,117
在銀行及其他金融機構之存款	Placements with and advances to banks and	10	0.460.645	5 011 070
及貸款 商業票據	other financial institutions Trade bills	18	2,469,645	5,811,673
尚未示嫁 持作買賣用途證券	Trade bills Trading securities	19 20	1,992,380 247	1,060,805
衍生金融工具	Derivative financial instruments	22	44,720	_
以公平價值經損益表入賬證券	Financial assets at fair value through profit or loss	20	1,690,010	_
非持作買賣用途之證券	Non-trading securities	21		2,712,284
客戶貸款	Loans and advances to customers	23	67,095,289	44,549,200
證券投資	Investment securities			
- 備供銷售證券	<ul><li>available-for-sale</li></ul>	24	10,137,056	_
一持至到期之證券	<ul><li>held-to-maturity</li></ul>	25	3,082,768	11,169,256
於聯營公司之投資	Investment in an associate	26	14,508	14,508
於附屬公司之投資	Investment in subsidiaries	30	3,318,639	2,711,204
無形資產 物業及設備	Intangible assets	27 28	756,722 124,547	711,360 208.273
初未及設備 租賃土地權益	Property, plant and equipment Leasehold land and land use rights	26 29	91,704	93,029
遞延税項資產	Deferred income tax assets	33	71,704	7,990
其他資產	Other assets	00	1,102,727	847,409
資產總額	Total assets		116,809,906	82,214,108
 負債	Liabilities			
銀行同業及其他金融機構之	Deposits from banks and other			
存款及結餘	financial institutions		24,329,654	16,468,037
衍生金融工具	Derivative financial instruments	22	157,802	=
客戶存款	Deposits from customers	31	66,475,461	38,636,457
一公平價值經損益表入賬	<ul> <li>At fair value through profit or loss</li> </ul>		3,462,522	-
一以攤銷成本	<ul> <li>At amortised cost</li> </ul>		63,012,939	38,636,457
已發行存款證	Certificates of deposit issued		9,351,305	12.720,979
- 公平價值經損益表入賬	At fair value through profit or loss		4,506,081	-
一以攤銷成本 理行稅頂急债	<ul> <li>At amortised cost</li> <li>Current income tax liabilities</li> </ul>		4,845,224	12,720,979
現行税項負債 遞延税項負債	Deferred income tax liabilities	33	6,553 4,799	_
其他負債	Other liabilities	33	1,594,956	1.049,415
	Other habilities			
負債總額 	Total liabilities		101,920,530	68,874,888
歸屬於本銀行股東權益總額	Capital and reserves attributable to the Bank's equity holders			
借入資本	Loan capital	36	5,338,775	5,348,229
股本	Share capital	37	2,242,518	2,095,930
保留溢利	Retained earnings	38	1,826,641	910,101
其他儲備	Other reserves	38	5,481,442	4,984,960
股東權益總額 	Total equity		14,889,376	13,339,220

姜建清 朱琦 黃遠輝 鄭佩玲 Jiang Jianqing Zhu Qi Wong Yuen Fai Cheng Pui Ling, Cathy 董事總經理 董事暨 公司秘書 Chairman Director & Deputy Company Secretary 主席 Managing 暨行政總裁 副總經理 Director & General Manager Chief Executive Officer

# 綜合權益變動表

# Consolidated Statement of Changes in Equity

截至二零零五年十二月三十一日止年度 For the year ended 31 December 2005

		附註 Note	2005 千港元 HK\$'000	2004 千港元 HK\$'000
於一月一日之權益總額(不計借入	Total equity (excluding loan capital) as at 1 January,			
資本在內),如前匯報	as previously reported	0.1	8,541,418	5,917,305
採納會計準則第17及39號 之影響	Effect of adopting HKASs 17 and 39	2,1	221,468	_
			221,100	
於一月一日之權益總額(不計借入	Total equity (excluding loan capital) as at 1 January,			
資本在內),重報	as restated		8,762,886	5,917,305
銀行房產重估盈餘	Revaluation surplus on bank premises	38	25,791	-
銀行房產減值虧損回撥	Write-back of impairment loss on bank premises	38	-	64,069
備供銷售之證券公平值變動	Change in fair value of available-for-sale securities	38	(171,750)	- (00.074)
非持作買賣用途之證券公平值變動	Change in fair value of non-trading securities	38	_	(82,974)
應佔聯營公司持有之 投資物業重估收益	Share of revaluation gain of investment properties	38		39
按 頁 初 未 单	held by an associate	38 38	27.020	
	Change in deferred taxation  Exchange reserve realised on disposal	38	27,838	16,260
外匯儲備	of a foreign associate	38		239
換算海外附屬公司產生之	Exchange difference arising from translation	30	_	239
正	of results of a foreign subsidiary	38	(122)	122
医元左锁 ————————————————————————————————————	of results of a foreign substituting		(122)	122
未於損益表內確認之虧損淨額	Net losses not recognised in the profit and loss accour	nt	(118,243)	(2,245)
股東應佔溢利	Profit attributable to the equity holders of the Group	38	980,601	760,391
合併華比銀行香港分行	Reserves from merger with Belgian Bank, Hong Kong Bi	ranch	1,427	_
股息	Dividend	38	(526,696)	(394,664)
發行普通股	Issue of ordinary shares	38	769,939	2,286,696
發行股份支出	Share issue expenses	38	(60)	(26,035)
增加法定普通股本之資本税	Capital duty for the increase in authorised			
	ordinary share capital	38	-	(30)
於十二月三十一日之股東權益	Total equity (excluding loan capital)			
(不計借入資本在內)總額	as at 31 December		9,869,854	8,541,418

## 綜合現金流量表 Consolidated Cash Flow Statement

截至二零零五年十二月三十一日止年度 For the year ended 31st December 2005

Profit before taxation			附註 Note	2005 千港元 HK\$'000	2004 千港元 HK\$'000
P\$決滅信律備	除税前盈利	Profit before taxation		1,207,853	936,679
無形音楽物 Amortisation of intangible assets		Write-back of bad and doubtful debts	10	-	(21,557)
福宜土地勝箭 Amortisation of leasehold land linterst paid on loan capital 1325 一個人資本利息支出 interest paid on loan capital 29,006 30,752 似同已搬資資款 Depreciation Recoveries of advances written off 10 16,567 42,425 地質已搬資資款 Recoveries of advances written off 10 16,567 42,425 地質已搬資資款 Georgian from disposal/reversal of revaluation deficits of property, plant and equipment 11 699 (40,116) Gain on disposal of loans (6,162) - 以持体管實用途之證券之減值虧損 Impairment loss on non-trading securities (6,162) - 92 Medisper Capital (1,100) Medisper Capital Impairment loss on non-trading securities (6,162) - 92 Medisper Capital Medisper Capital Impairment loss on non-trading securities (7 - 92 Medisper Capital Medisper Capital Impairment loss on non-trading securities (7 - 92 Medisper Capital Medisper Capital Impairment loss on non-trading securities (7 - 92 Medisper Capital Medisper Capital Impairment loss on non-trading securities (7 - 92 Medisper Capital Medisper		Charge for impairment allowances on loans and advanc	es 10	6,324	_
Interest paid on loan capital		Amortisation of intangible assets		39,242	59,103
Depreciation   Recoveries of advances written off   10   16,567   42,425   16,567   42,575   42,425   16,567   42,425   42,575   42,425   42,425   42,42	租賃土地攤銷	Amortisation of leasehold land		1,325	=
中央回三搬銷資款	借入資本利息支出	Interest paid on loan capital	41a(v)	188,117	80,714
出售・豫回物業及設備重估虧総 之高精/(收 治戸籍	折舊	Depreciation		29,006	30,752
大き野村		Recoveries of advances written off	10	16,567	42,425
出售貸款收益	出售/撥回物業及設備重估虧絀	Net loss/(gain) from disposal/reversal of revaluation defi	cits		
#持作買賣用途之證券之滅值虧損 Impairment loss on non-trading securities Loss on disposal of an associate 26 — 92 Med	之虧損/(收益)淨額	of property, plant and equipment	11	699	(40,116)
##特性質費用途之避券之減值虧損	出售貸款收益	Gain on disposal of loans		(6,162)	_
出售聯營公司虧損 Loss on disposal of an associate 26 - 92 應估聯營公司之(送利)/虧損淨額	非持作買賣用途之證券之減值虧損	Impairment loss on non-trading securities		_	200
應估聯營公司之(溢利)/虧損淨額 來自上市投資之股息收入 Dividend received from listed investments 7 - (1,512) 來自非上市投資之股息收入 Dividend received from listed investments 7 (3,228) (5,893)  營業資金變動前之營業盈利 Operating profit before working capital changes  為期三個月以上之庫券  為期三個月以上之庫券			26	_	92
東自上市投資之股息收入 東自非上市投資之股息收入 内では使用では、			26	(260)	41,225
東自非上市投資之股息收入   Dividend received from unlisted investments   7 (3,228) (5,893)   営業資金變動前之營業盈利   Operating profit before working capital changes   1,479,483   1,122,112   営業資産減少/(増加):   Decrease/(increase) in operating assets:		· · · · · · · · · · · · · · · · · · ·	7		
大田・田田		Dividend received from unlisted investments	7	(3,228)	
為期三個月以上之庫券 為期三個月以上之銀行同業及 其他金融機構之存款 商業票據 Frade bills 特至到期之證券 特件買賣用途之證券 所以公平價值經損益表入賬證券 構件销售證券 非持作買賣用途之證券 下on-trading securities 不on-trading securities  to,1,15,1,20 不on-trading securities  to,1,12,12,10 不on-trading securities (def,6,08) (1,11,50,2 (1,11,50,2) (1,714,210) - (1,714,210) - (1,714,210) - (1,714,210) - (1,714,210) - (1,714,210) - (1,714,210) - (1,714,210) - (1,714,210) - (1,714,210) - (1,714,210) - (1,714,210) - (1,714,210) - (1,714,210) - (1,714,210) - (1,714,210) -	營業資金變動前之營業盈利	Operating profit before working capital changes		1,479,483	1,122,112
為期三個月以上之銀行同業及其他金融機構之存款 商業票據Placements with banks and other financial institutions maturing beyond three months1,692,281 (131,596) (466,608)持至到期之證券 持作買賣用途之證券 以公平價值經損益表入服證券 備供銷售證券 非持作買賣用途之證券 非持作買賣用途之證券 非持作買賣用途之證券 非持作買賣用途之證券 非持作買賣用途之證券 非持作買賣用途之證券 非持作買賣用途之證券 非持作買賣用途之證券 	營業資產減少/(增加):	Decrease/(increase) in operating assets:			
商業票據 Trade bills (131,596) (466,608) 持至到期之證券 Held-to-maturity securities 10,165,536 464,042 持作買賣用途之證券 Trading securities 20 (247) - 以公平價值經損益表入賬證券 Financial assets at fair value through profit and loss (1,714,210) - 操作買賣用途之證券 Available-for-sale securities (7,254,224) - 150,445 客戶貸款及其他資產 Loans and advances to customers and other assets 万年金融工具 Derivative financial instruments 22 (44,720) - 常業負債増加 / (減少): Increase/(decrease) in operating liabilities:				385,572	(889,989)
持至到期之證券 Held-to-maturity securities 20 (247)	其他金融機構之存款	maturing beyond three months		1,692,281	(1,851,369)
持作買賣用途之證券 以公平價值經損益表入賬證券 備供銷售證券 非持作買賣用途之證券 	商業票據	Trade bills		(131,596)	(466,608)
以公平價值經損益表入賬證券 Financial assets at fair value through profit and loss 備供銷售證券 Available-for-sale securities (7,254,224) — 非持作買賣用途之證券 Non-trading securities — 150,445 客戶貸款及其他資產 Loans and advances to customers and other assets 衍生金融工具 Derivative financial instruments 22 (44,720) — 營業負債增加/(減少): Increase/(decrease) in operating liabilities:  為期三個月以上之銀行同業及 其他金融機構之存款及結餘 institutions maturing beyond three months 及 其他金融機構之存款及 Deposits and balances of banks and other financial institutions maturing beyond three months Deposits from customers 4,904,804 486,718 已發行存款證 Certificates of deposit issued 1,987,399 431,487 已發行債券 Issued debt securities (96,135) 3,095,423 其他負債 Other liabilities 31,437 439,263 行生金融工具 Derivative financial instruments 22 157,802 —	持至到期之證券	Held-to-maturity securities		10,165,536	464,042
構供銷售證券 Available-for-sale securities 150,445 客戶貸款及其他資產 Loans and advances to customers and other assets 76年金融工具 Derivative financial instruments 22 (44,720) - 2 營業負債増加/(減少): Increase/(decrease) in operating liabilities: (4,205,399) (4,000,823) 名戶存款 Deposits and balances of banks and other financial institutions maturing beyond three months 267年款 Deposits from customers 4,904,804 486,718 Deposits from customers 4,904,804 431,487 Deposits from customers (96,135) 3,095,423 其他負債 Other liabilities Derivative financial instruments 22 157,802 - 22 157,802 - 22 157,802 - 23 157,802 - 24 157,802 - 25 1	持作買賣用途之證券		20	(247)	_
構供銷售證券 Available-for-sale securities 150,445 客戶貸款及其他資產 Loans and advances to customers and other assets 76年金融工具 Derivative financial instruments 22 (44,720) - 2 營業負債増加/(減少): Increase/(decrease) in operating liabilities: (4,205,399) (4,000,823) 名戶存款 Deposits and balances of banks and other financial institutions maturing beyond three months 267年款 Deposits from customers 4,904,804 486,718 Deposits from customers 4,904,804 431,487 Deposits from customers (96,135) 3,095,423 其他負債 Other liabilities Derivative financial instruments 22 157,802 - 22 157,802 - 22 157,802 - 23 157,802 - 24 157,802 - 25 1		_		(1,714,210)	_
#持作買賣用途之證券 Ron-trading securities Loans and advances to customers and other assets 衍生金融工具 Derivative financial instruments 22 (44,720) —  營業負債增加/(減少): Increase/(decrease) in operating liabilities:	備供銷售證券				=
客戶貸款及其他資產 衍生金融工具Loans and advances to customers and other assets Derivative financial instruments(6,996,005) (44,720)(5,577,236)營業負債增加/(減少):Increase/(decrease) in operating liabilities:為期三個月以上之銀行同業及 其他金融機構之存款及結餘 客戶存款 已發行存款證 已發行信券 其他負債 衍生金融工具Deposits and balances of banks and other financial institutions maturing beyond three months Certificates of deposit issued 1,987,399 131,437 439,263 439,263有效行告 所生金融工具Other liabilities Derivative financial instruments(4,205,399) 4,205,399) 4,904,804 1,987,399 4,904,804 1,987,399 4,904,804 1,987,399 4,904,804 1,987,399 4,904,804 1,987,399 3,095,423 3,095,423	非持作買賣用途之證券	Non-trading securities			150,445
<ul> <li>行生金融工具</li> <li>Derivative financial instruments</li> <li>22 (44,720) -</li> <li>営業負債増加/(減少):</li> <li>Increase/(decrease) in operating liabilities:</li> <li>為期三個月以上之銀行同業及 其他金融機構之存款及結餘 institutions maturing beyond three months</li> <li>全戸存款</li> <li>已發行存款證</li> <li>已發行債券</li> <li>日整行債券</li> <li>其他負債</li> <li>行生金融工具</li> <li>Derivative financial instruments</li> <li>(4,205,399) (4,000,823)</li> <li>(4,000,823)</li> <li>(4,000,823)</li> <li>(4,000,823)</li> <li>(4,000,823)</li> <li>(4,205,399) (4,000,823)</li> <li>(4,000,823)</li> <li>(5,718)</li> <li>(96,135) (96,135)</li> <li>(96,135) (96,135)</li> <li>(7,718)</li> <li>(7,</li></ul>		_		(6,996,005)	
為期三個月以上之銀行同業及 其他金融機構之存款及結餘 institutions maturing beyond three months 2 (4,205,399) (4,000,823) 2 (4		Derivative financial instruments	22		=
其他金融機構之存款及結餘 institutions maturing beyond three months	營業負債增加/(減少):	Increase/(decrease) in operating liabilities:			
其他金融機構之存款及結餘 institutions maturing beyond three months	為期三個月以上之銀行同業及	Deposits and balances of banks and other financial			
客戶存款       Deposits from customers       4,904,804       486,718         已發行存款證       Certificates of deposit issued       1,987,399       431,487         已發行債券       Issued debt securities       (96,135)       3,095,423         其他負債       Other liabilities       31,437       439,263         衍生金融工具       Derivative financial instruments       22       157,802       -		·		(4.205.399)	(4.000 823)
已發行存款證       Certificates of deposit issued       1,987,399       431,487         已發行債券       Issued debt securities       (96,135)       3,095,423         其他負債       Other liabilities       31,437       439,263         衍生金融工具       Derivative financial instruments       22       157,802       —					
已發行債券Issued debt securities(96,135)3,095,423其他負債Other liabilities31,437439,263衍生金融工具Derivative financial instruments22157,802-		·			,
其他負債 Other liabilities 31,437 439,263 衍生金融工具 Derivative financial instruments 22 157,802 —		·			
衍生金融工具 Derivative financial instruments 22 <b>157,802</b> —					
除税前營業活動之現金流入/ Net cash inflow/(outflow) from operating activities			22	· ·	-
	除税前營業活動之現金流入/	Net cash inflow/(outflow) from operating activities			
(流出)淨額 before taxation <b>361,778</b> (6,596,535)				361,778	(6,596,535)

## 綜合現金流量表 Consolidated Cash Flow Statement

截至二零零五年十二月三十一日止年度 For the year ended 31st December 2005

		附註 Note	2005 千港元 HK\$'000	2004 千港元 HK\$'000
除税前營業活動之現金流入/ (流出)淨額 已繳香港利得税淨額 海外税款(繳付)/退回淨額	Net cash inflow/(outflow) from operating activities before taxation Net Hong Kong profits tax paid Net overseas tax (paid)/refunded		361,778 (160,074) (5,187)	(6,596,535) (275,131) 173
營業活動之現金流入/(流出)淨額	Net cash inflow/(outflow) from operating activities		196,517	(6,871,493)
投資活動 購買附屬公司,扣除所收購 現金及等同現金項目 購買無形資產 購買物業及設備 出售物業及設備之收益 來自上市投資之股息收入 來自非上市投資之股息收入 來自聯營公司之股息收入	Investing activities Purchase of subsidiaries, net of cash and cash equivalent acquired Purchase of intangible assets Purchase of property, plant and equipment Proceeds from disposal of property, plant and equipment Dividend received from listed investments Dividend received from unlisted investments Dividend received from an associate	27 27 28 t 7	614,864 (54,650) (60,476) 2,611 - 3,228	3,843,901 (129,235) (18,671) 227,807 1,512 5,893 3,750
投資活動之現金流入淨額	Net cash inflow from investing activities		505,577	3,934,957
融資活動 發行借入資本 發行股本 發行股份支出 增加法定普通股股本之資本税 借入資本利息支出 支付普通股之股息	Financing activities Issue of loan capital Issue of share capital Share issue expenses Capital duty for the increase in authorised ordinary share capital Interest paid on loan capital Dividend paid on ordinary shares	36 37 38 38	72,944 (60) - (188,117) (526,696)	1,169,955 1,404,832 (26,035) (30) (80,714) (394,664)
融資活動之現金(流出)/流入淨額	Net cash (outflow)/inflow from financing activities		(641,929)	2,073,344
正	Effects of foreign exchange differences		(13,380)	4,020
現金及等同現金項目之增加/ (減少)淨額 於一月一日之現金及等同現金項目	Net increase/(decrease) in cash and cash equivalents Cash and cash equivalents at 1 January	39	46,785 8,443,309	(859,172) 9,302,481
於十二月三十一日之現金及 等同現金項目	Cash and cash equivalents at 31st December	39	8,490,094	8,443,309

### Notes to the Accounts

#### 1 主要業務

本銀行之主要業務為提供銀行、財務及其他財務相 關服務。各附屬公司之主要業務載於賬目附註30。

### 法定合併

根據香港法例第1178章中國工商銀行(亞洲)有限 公司(合併)條例,華比銀行香港分行之所有業務 轉歸本銀行,由二零零五年十月十日起生效。

#### 主要會計政策概述 2

編製本綜合財務報表採用之主要會計政策載列如下。 除另有説明外,該等政策與以往所採用者一致。

### 2.1 編製基準

本集團之綜合財務報表依照由香港會計師公 會(「香港會計師公會」)頒佈之香港財務報告 準則(香港財務報告準則,此詞包括所有適用 之個別香港財務報告準則、香港會計準則(「香 港會計準則」)及會計實務準則及詮釋)、香港 公認之會計原則,以及香港公司條例之規定 編製。本財務報表亦符合香港聯合交易所有 限公司證券上市規則之適用披露條文。

本綜合財務報表乃按歷史成本慣例編製,並 已就樓房、備供銷售金融資產、持作買賣用 途之金融資產及金融負債,以公平價值經損 益表入賬之金融資產及金融負債(包括衍生工 具),以及租賃樓房之重估作出調整。

按香港財務報告準則編製財務報表時需採用 若干重要之會計估計,亦要求管理層於採用 本集團會計政策之過程中作出判斷。涉及較 多判斷或複雜性之方面,或對本綜合財務報 表而言屬重要之假設及估計,已在附註4內披 露。

### PRINCIPAL ACTIVITIES

The principal activities of the Bank are the provision of banking, financial and other financial related services. The principal activities of the subsidiaries are shown in Note 30 to the accounts.

### Legal merger

Pursuant to the Industrial and Commercial Bank of China (Asia) Limited (Merger) Ordinance (Chapter 1178), all the undertakings of Belgian Bank, Hong Kong Branch, were transferred to and vested in the Bank with effect from 10 October 2005.

#### 2 SUMMARY OF SIGNIFICANT ACCOUNTING POLICIES

The principal accounting policies applied in the preparation of these consolidated financial statements are set out below. These policies have been consistently applied to all the years presented, unless otherwise stated

### 2.1 Basis of preparation

The consolidated financial statements of the Group have been prepared in accordance with Hong Kong Financial Reporting Standards (HKFRSs which is a collective term includes all applicable individual Hong Kong Financial Reporting Standards, Hong Kong Accounting Standards ("HKASs") and Statements of Standard Accounting Practice and Interpretations) issued by Hong Kong Institute of Certified Public Accountants (HKICPA), accounting principles generally accepted in Hong Kong and the requirements of the Hong Kong Companies Ordinance. These financial statements also comply with the applicable disclosures provisions of the Rules Governing the Listing of Securities on the Stock Exchange of Hong Kong Limited.

The consolidated financial statements have been prepared under the historical cost convention, as modified by the revaluation of buildings, available-for-sale financial assets, financial assets and financial liabilities held for trading, financial assets, financial liabilities (including derivative instruments) at fair value through profit or loss and leasehold building.

The preparation of financial statements in conformity with HKFRSs requires the use of certain critical accounting estimates. It also requires management to exercise its judgement in the process of applying the Group's accounting policies. The areas involving a higher degree of judgement or complexity, or areas where assumptions and estimates are significant to the consolidated financial statements are disclosed in Note 4.

### 2 主要會計政策概述(續)

#### 2.1 編製基準(續)

採納新增/經修訂之香港財務報告準則 於二零零五年,本集團採納下列與其業務有 關之新增及經修訂香港會計準則及香港財務 報告準則。二零零四年之比較資料已按有關 規定之要求作出修訂。

香港會計準則第1號 香港會計準則第7號 香港會計準則第8號	「財務報表披露」 「現金流量表」 「會計政策、會計 估計之變動及 錯誤」
香港會計準則第10號	「結算日後事項」
香港會計準則第16號	「物業及設備」
香港會計準則第17號	「租賃」
香港會計準則第21號	「匯率變動之影響」
香港會計準則第24號	「關聯人士披露」
香港會計準則第27號	「綜合及分列財務 報表」
香港會計準則第28號	「投資聯營公司」
香港會計準則第30號	「銀行及類似金融
	機構財務報表之 披露」
香港會計準則第32號	「金融工具:披露及呈報」
香港會計準則第33號	「每股盈利」
香港會計準則第36號	「資產減值」
香港會計準則第38號	「無形資產」
香港會計準則第39號	「金融工具:確認
	及計量」
香港財務報告準則第3號	「業務合併」
香港財務報告準則第5號	「待售非流動資產
	及已終止業務」

採納新增/經修訂之香港會計準則第1、7、8、10、16、21、24、27、28、30及33號並無導致本集團會計政策之重大變動。總括而言:

- 香港會計準則第1號影響應佔聯營公司除 稅後業績淨額及其他披露事項之呈報方 式
- 根據香港會計準則第21號,每間綜合實體之功能貨幣均已按該項經修訂準則之指引予以重估。本集團所有實體擁有相同之功能貨幣,作為各自財務報表之呈報貨幣。
- 香港會計準則第24號影響關連人士之識別及其他關連方披露事項。

# 2 SUMMARY OF SIGNIFICANT ACCOUNTING POLICIES (continued)

### 2.1 Basis of preparation (continued)

The adoption of new/revised HKFRS

In 2005, the Group adopted the new/revised HKASs and HKFRSs as set out below, which are relevant to its operations. The 2004 comparatives have been amended as required, in accordance with the relevant requirements.

HKAS 1 HKAS 7 HKAS 8	Presentation of Financial Statements Cash Flow Statements Accounting Policies, Changes in Accounting Estimates and Errors		
HKAS 10	Events after the Balance Sheet Date		
HKAS 16 HKAS 17	Property, Plant and Equipment		
HKAS 21	Leases The Effects of Changes in Foreign Exchange Rates		
HKAS 24	Related Party Disclosures		
HKAS 27	Consolidated and Separate Financial Statements		
HKAS 28	Investments in Associates		
HKAS 30	Disclosures in the Financial Statements of Banks and Similar Financial Institutions		
HKAS 32	Financial Instruments: Disclosures and Presentation		
HKAS 33	Earnings per Share		
HKAS 36	Impairment of Assets		
HKAS 38	Intangible Assets		
HKAS 39	Financial Instruments: Recognition and Measurement		
HKFRS 3	Business Combinations		
HKFRS 5	Non-current assets held for sale and discontinued operations		

The adoption of new/revised HKASs 1, 7, 8, 10, 16, 21, 24, 27, 28, 30 and 33 did not result in substantial changes to the Group's accounting policies. In summary:

- HKAS 1 has affected the presentation of share of net after-tax results of associates and other disclosures
- In HKAS 21, the functional currency of each of the consolidated entities has been re-evaluated based on the guidance to the revised standard. All the Group entities have the same functional currency as the presentation currency for respective entity financial statements.
- HKAS 24 has affected the identification of related parties and some other related-party disclosures.

### Notes to the Accounts

#### 2 主要會計政策概述(續)

#### 2.1 編製基準(續)

採納新增/經修訂之香港財務報告準則(續)

香港會計準則第17號

集團採納經修訂之香港會計準則第17號「租賃」, 對其有關租賃土地的會計政策有所改變。以 往,租賃土地及樓房是按成本減累計折舊及 耗蝕虧損列賬。採納香港會計準則第17號「租 賃 | 後,凡土地及樓房的租約,應在租賃開始 時參照租賃中租賃土地權益與樓房租賃權益 的相對公平值,按比例分為租賃土地與樓房 租賃兩部份。預付土地租金按成本列賬並於 租賃期內攤銷或當有減值時,減值會列支損 益賬,而租賃樓房則按公平值列賬。物業及 設備以往包括租賃物業的土地元素,現在披 露為租賃土地權益。

### 香港會計準則第32及39號

集團採納香港會計準則第32號「金融工具:披 露及呈報」及香港會計準則第39號「金融工具: 確認及計量」對其有關確認、計量、披露與呈 報金融資產及負債的會計政策有所改變。此 外,衍生工具需以公平價值確認和對對沖活 動的確認和計量都有所改變。

於往年,若本集團對貸款之最終可收回全部 本息存疑,均會撥存準備。本集團會按個別 情況對該等貸款所潛在之虧損作個別評估, 經考慮其抵押品後,提撥特殊準備,將該等 資產之賬面價值減至預期可變現之淨值。此 外另有撥出一筆款項作為一般呆賬準備。在 採納香港會計準則第39號後,若在最初確認 金融資產後,因發生若干損失事項並存在減 值之客觀證據,而此等損失事項對金融資產 之末來現金流量之估計構成影響,金融資產 即作減值準備。個別大額金融資產之減值損 失會作個別評估,而非個別大額之金融資產 則作個別或綜合評估。當客觀證明減值存在, 會用原本實際利率將未來現金流量折扣計算 現值,並計入抵押品價值(如有),以計算資 產的可收回金額。資產賬面值及可收回金額 的差額被確認為耗蝕。

### SUMMARY OF SIGNIFICANT ACCOUNTING POLICIES (continued)

### 2.1 Basis of preparation (continued)

The adoption of new/revised HKFRS (continued)

The adoption of revised HKAS 17 "Leases" has resulted in a change in accounting policy relating to leasehold land. Leasehold land and buildings were previously carried at cost less accumulated depreciation and impairment loss. Following the adoption of HKAS 17 "Leases", a lease of land and building should be split into a lease of land and a lease of building in proportion to the relative fair values of the leasehold interests in the land element and the building element of the lease at inception. The land lease prepayment is stated at cost and amortised over the period of the lease or where there is impairment, the impairment is expensed in the profit and loss account, whereas the leasehold building is stated at fair value. Previously included in property, plant and equipment is the land element of the leasehold properties, which is now disclosed as leasehold land and land use rights.

#### HKASs 32 and 39

The adoption of HKAS 32 "Financial Instruments: Disclosure and Presentation" and HKAS 39 "Financial Instruments: Recognition and Measurement" has resulted in a change in accounting policy for recognition, measurement, disclosure and presentation of financial assets and liabilities. It has also resulted in the recognition of derivatives at fair value and the change in the recognition and measurement of hedging activities.

In prior year, where the Group had doubt on the ultimate recoverability of any loans and advances in full, specific provision was made to reduce the carrying value of the asset, taking into account available collateral, to the expected net realisable value based on the Group's assessment of the potential losses on those identified loans and advances on a case-by-case basis. In addition, amounts had been set aside as a general provision for bad and doubtful debts. On adoption of HKAS 39 "Financial Instruments: Recognition and Measurement", impairment allowances are made on a financial asset when there is objective evidence of impairment as a result of the occurrence of certain loss events after the initial recognition of the financial asset, and these loss events will have impact on the estimated future cashflows of the financial assets. Impairment loss is assessed individually for individually significant financial assets, and individually or collectively for financial assets that are not individually significant. Where objective evidence of impairment exists, the recoverable amount of an asset is calculated by discounting the future cash flows to the present value using the original effective interest rate taking into account the value of collateral, if any. The difference between the carrying amount and the recoverable amount of the asset is recognised as impairment.

### Notes to the Accounts

### 2 主要會計政策概述(續)

### 2.1 編製基準(續)

採納新增/經修訂之香港財務報告準則(續)

採納香港財務報告準則第3號、香港會計準則第36號及香港會計準則第38號

本集團已根據香港會計準則第38號重估無形 資產之可使用年期。重估並無導致任何調整。

### 香港財務報告準則第5號

採納香港財務報告準則第5號導致有關收回抵押資產之會計政策改變。收回抵押資產在「其他資產」項下列作「收回資產」,相關之貸款取消確認。收回抵押資產按賬面值與可變現淨值兩者中較低者計量。

於過往年度,已收回資產之貸款列作「向客戶貸款」於資產負債表中呈報,並將其賬面值調整至收回資產之可變現淨值。

所有會計政策變動均按各相關準則之過渡性 條文作出。所有本集團採納之準則均須追溯 應用,惟以下各項除外:

- 香港會計準則第16號-只會對將來之交 換資產交易中收購之物業及設備按公平 值進行首次計量:
- 香港會計準則第21號-不追溯應用將商 譽及公平值調整視作外國業務一部分之 會計方法;

# 2 SUMMARY OF SIGNIFICANT ACCOUNTING POLICIES (continued)

#### 2.1 Basis of preparation (continued)

The adoption of new/revised HKFRS (continued)

HKFRS 3, HKAS 36 and HKAS 38

In prior periods, positive goodwill was amortised on a straight-line basis over its useful life and was subject to impairment testing when there were indications of impairment. With effect from 1 January 2005. in accordance with HKFRS 3 "Business Combinations" and HKAS 36 "Impairment of Assets", the Group no longer amortises positive goodwill. Such goodwill is tested annually for impairment, including in the year of its initial recognition, as well as when there are indications of impairment. Impairment losses are recognised when the carrying amount of the cash generating unit to which the goodwill has been allocated exceeds its recoverable amount. The new policy in respect of positive goodwill has been applied prospectively in accordance with the transitional arrangements under HKFRS 3 "Business Combinations". As a result, comparative amounts have not been restated, but the cumulative amount of amortisation as at 1 January 2005 has been offset against the cost of the goodwill.

The Group has re-assessed the useful lives of its intangible assets in accordance with the provisions of HKAS 38. No adjustment resulted from this re-assessment.

### HKFRS 5

The adoption of HKFRS 5 has resulted in change in accounting policy for repossessed collateral assets. Repossessed collateral assets are reported as "Repossessed assets" under "Other assets" and the relevant loans are derecognised. The repossessed collateral assets are measured at lower of carrying amount and net realisable value.

In prior years, loans and advances where assets had been repossessed were reported as "Advances to customers" on the balance sheet and the carrying value was adjusted to net realisable value of the repossessed assets.

All changes in the accounting policies have been made in accordance with the transition provisions in the respective standards. All standards adopted by the Group require retrospective application other than:

- HKAS 16 the initial measurement of an item of property, plant and equipment acquired in an exchange of assets transaction is accounted at fair value prospectively only to future transactions;
- HKAS 21 prospective accounting for goodwill and fair value adjustments as part of foreign operations;

#### 2 主要會計政策概述(續)

### 2.1 編製基準(續)

採納新增/經修訂之香港財務報告準則(續)

- 香港會計準則第39號-不允許按該等準 則追溯對金融資產及負債進行確認、取 消確認及計量。本集團繼續對證券投資 及二零零四年對沖關係之比較數字採用 過往之會計實務準則第24號「證券投資 之會計方法」。需就會計實務準則第24 號與香港會計準則第39號之間會計差異 作出之調整,已於二零零五年一月一日 釐定及確認。
- 香港財務報告準則第3號一於採納日期後 方予應用。
- 香港財務報告準則第5號一於採納日期後 方予應用。

對於二零零五年一月一日股東權益總額之期 初結餘之影響(已調整)

新政策的影響(增加/(減少))

### **SUMMARY OF SIGNIFICANT ACCOUNTING POLICIES** (continued)

### 2.1 Basis of preparation (continued)

The adoption of new/revised HKFRS (continued)

- HKAS 39 does not permit recognition, derecognition and measurement of financial assets and liabilities in accordance with these standards on a retrospective basis. The Group continue to apply the previous standard, SSAP 24 "Accounting for investments in securities", to investments in securities and also to hedge relationships for the 2004 comparative information. The adjustments required for the accounting differences between SSAP 24 and HKAS 39 are determined and recognised at 1 January 2005.
- HKFRS 3 applied prospectively after the adoption date.
- HKFRS 5 applied prospectively after the adoption date.

Effect on opening balance of total equity at 1 January 2005 (as adjusted)

Effect of new policies (increase/(decrease))

		保留溢利 Retained profits 千港元 HK\$'000	股本及其他儲備 Capital and other reserves 千港元 HK\$'000	<b>總額</b> <b>Total</b> 千港元 HK\$'000
前期調整: 香港會計準則第17號	Prior period adjustments: HKAS17			
智尼曾訂罕則第17號 物業及設備 遞延税項	Property, plant and equipment Deferred tax	(3,612)	(132,636) 23,212	(136,248) 23,212
		(3,612)	(109,424)	(113,036)
香港會計準則第39號	HKAS39			
備供銷售證券	Available-for-sale securities	110,780	150,391	261,171
公平價值經損益表入賬之證券 銀行同業及其他金融機構之	Fair value through profit and loss securities Deposit and balances of banks and	(24,200)	_	(24,200)
存款及結餘	other financial institutions	6,376	_	6,376
客戶存款	Deposits from customers	6,614	=	6,614
衍生工具	Derivatives	(105,511)	_	(105,511)
已發行存款證	Certificates of deposit issued	(18,546)	-	(18,546)
已發行債券	Issued debts	20,673	-	20,673
個別減值準備	Impairment allowance – individual	47,690	-	47,690
組合減值準備	Impairment allowance – collective	201,784	_	201,784
外匯掉期合約	Funding swap	(3,414)	-	(3,414)
當期税項	Current tax	1,329	_	1,329
遞延税項	Deferred tax	(35,312)	(24,150)	(59,462)
		208,263	126,241	334,504
於二零零五年一月一日之影響總額	Total effect as at 1 January 2005	204,651	16,817	221,468

### Notes to the Accounts

### 主要會計政策概述(續)

### 2.1 編製基準(續)

對截至二零零五年十二月三十一日年度之影 響(估計)

新政策的影響(增加/(減少))

### **SUMMARY OF SIGNIFICANT ACCOUNTING POLICIES** (continued)

### 2.1 Basis of preparation (continued)

Effect for the year ended 31 December 2005 (estimated)

Effect of new policies (increase/(decrease))

			<b>綜合</b> <b>Consolidated</b> 千港元 HK\$'000
	港財務報告準則第3號	HKFRS 3	
商	「譽攤銷 	Amortisation of goodwill	64,140
			64,140
 香	港會計準則第17號	HKAS17	
折	舊	Depreciation	3,232
預	[付土地租金攤銷	Land lease prepayment amortisation	(1,324)
			1,908
 香		HKAS39	
備	供銷售證券	Available-for-sale securities	(56,968)
以	公平價值經損益表入賬之證券	Fair value through profit and loss securities	(27,796)
銀	·行同業及其他金融機構	Deposits and balances of banks and	
	之存款及結餘	other financial institutions	(6,368)
	戶存款	Deposits from customers	11,986
	生工具	Derivatives	(9,991)
	,發行存款證	Certificates of deposit issued	79,858
	,發行債券	Issued debts	81,018
	]別減值準備	Impairment allowance – individual	23,174
組	合減值準備	Impairment allowance – collective	171,509
遞	延税項	Deferred tax	(30,014)
當	期税項	Current tax	(16,610)
			219,798
		Total effect for the year ended	
	三十一日止年度的影響總額	31 December 2005	285,846
	每股盈利的影響:	Effect on earnings per share:	
	一基本	- Basic	HK\$0.27
	- 攤薄	– Diluted	HK\$0.27

### Notes to the Accounts

#### 主要會計政策概述(續) 2

#### 2.2 綜合賬目

綜合賬目包括本銀行及其所有附屬公司截至 十二月三十一日之賬目。

### (a) 附屬公司

附屬公司為本集團控制董事會之組成, 超過半數投票權或持有過半數已發行 股本之公司。年內所收購或出售之附 屬公司之業績已自收購生效日起或截 至出售生效日為止(如適用)計入綜合 損益內。

本集團成員公司間所有重大交易及結 餘已在綜合賬目內對銷。

出售附屬公司之盈虧乃指出售所得款 項與本集團應佔資產淨值及任何計入 儲備而未曾於綜合損益表扣除或確認 之商譽或負商譽之差額。

在本銀行的資產負債表中,於附屬公 司之投資按成本減任何減值虧損撥備 列賬。附屬公司的業績按已收及應收 股息為基準入賬。

#### 聯營公司 (h)

聯營公司為附屬公司以外,而本集團 持有其股權作長期投資,且對其管理 有重大影響力之公司。

綜合損益表已包括本集團於該年度應 佔聯營公司之業績,而綜合資產負債 表已包括本集團應佔聯營公司之資產 淨值及收購產生的商譽(扣除累計攤 绀)。

在本銀行的資產負債表中,於聯營公 司之投資按成本減任何減值虧損撥備 列賬。聯營公司的業績按已收及應收 股息為基準入賬。

在聯營公司的投資賬面值為零時,除 非本集團就有關聯營公司負有責任或 擔保責任,否則便不再採用權益會計 法入賬。

### SUMMARY OF SIGNIFICANT ACCOUNTING POLICIES (continued)

#### 2.2 Consolidation

The consolidated accounts include the accounts of the Bank and all its subsidiaries made up to 31 December.

#### (a) Subsidiaries

Subsidiaries are those entities in which the Bank, directly or indirectly controls the composition of the Board of Directors, controls more than half of the voting power or holds more than half of the issued share capital. The results of subsidiaries acquired or disposed of during the year are included in the consolidated profit and loss account from the effective date of acquisition or up to the effective date of disposal, as appropriate.

All significant intercompany transactions and balances within the Group are eliminated on consolidation.

The gain or loss on the disposal of a subsidiary represents the difference between the proceeds of the sale and the Group's share of its net assets together with any goodwill or negative goodwill taken to reserves and which was not previously charged or recognised in the consolidated profit and loss account.

In the Bank's balance sheet, the investments in subsidiaries are stated at cost less provision for impairment losses. The results of subsidiaries are accounted for by the Bank on the basis of dividend received and receivable.

#### (b) Associates

An associate is a company, not being a subsidiary, in which an equity interest is held for the long term and significant influence is exercised in its management.

The consolidated profit and loss account includes the Group's share of the results of the associates for the year. The consolidated balance sheet includes the Group's share of the net assets of the associates including goodwill (net of accumulated amortisation) on acquisition.

In the Bank's balance sheet, the investments in associates are stated at cost less provision for impairment losses. The results of the associates are accounted for by the Bank on the basis of dividend received and receivable.

Equity accounting is discontinued when the carrying amount of the investment in an associate reaches zero, unless the Group has incurred obligations or guaranteed obligations in respect of the associate.

### Notes to the Accounts

### 2 主要會計政策概述(續)

### 2.3 利息收入及支出

由二零零四年一月一日至二零零四年十二月 三十一日

利息收入及利息支出於損益表內以應計基準 按相關合約或息票利率確認,惟呆賬之利息 則於資產負債表內暫記及在有關結餘內扣除。

由二零零五年一月一日起

所有按攤銷成本及採用實際利率法計量之工 具之利息收入及支出列入損益表。

若金融資產或一組相類之金融資產之價值因 減值虧損而被撇減,計算利息收入時則以計 算減值虧損時用以折現未來現金流量之利率 確認。

### 2.4 金融資產

由二零零四年一月一日至二零零四年十二月 三十一日

所有金融資產均按成本或攤分成本扣除減值 撥備列賬,惟分類作非持作買賣用途之證券 之證券投資除外。

非持作買賣用途之證券包括主要為維持流動資金比率(定義見香港銀行業務條例附表四),而持有作流動資金目的之債券及其他非持作買賣用途之證券乃按公平值於資產負債表入賬。公平值指於具流通性的市場上交投活躍或非上市之證券(包括貼現現金流量及股息率分析)估計。

# 2 SUMMARY OF SIGNIFICANT ACCOUNTING POLICIES (continued)

### 2.3 Interest income and expenses

From 1 January 2004 to 31 December 2004

Interest income and interest expense were recognised in the profit and loss account as it accrued using the relative contract or coupon interest rates, except in the case of doubtful debts where interest was suspended and netted off in the balance sheet against the relevant balances.

From 1 January 2005 onwards

Interest income and expense are recognised in the profit and loss account for all instruments measured at amortised cost using the effective interest method.

The effective interest method is a method of calculating the amortised cost of a financial asset or a financial liability and of allocating the interest income or interest expense over the relevant period. The effective interest rate is the rate that exactly discounts estimated future cash payments or receipts through the expected life of the financial instrument or, when appropriate, a shorter period to the net carrying amount of the financial asset or financial liability. When calculating the effective interest rate, the Group estimates cash flows considering all contractual terms of the financial instrument (for example, prepayment options) but does not consider future credit losses. The calculation includes all fees and points paid or received between parties to the contract that are an integral part of the effective interest rate, transaction costs and all other premiums or discounts.

Once a financial asset or a group of similar financial assets has been written down as a result of an impairment loss, interest income is recognised using the rate of interest used to discount the future cash flows for the purpose of measuring the impairment loss.

### 2.4 Financial assets

From 1 January 2004 to 31 December 2004

All financial assets were stated at cost or amortised cost, net of impairment allowances, except for investments in securities classified as non-trading securities.

Non-trading securities include debt securities held for liquidity purposes which are held primarily to maintain the liquidity ratio as defined in the Fourth Schedule of the Hong Kong Banking Ordinance and other debt and equity securities which are not held for trading purposes. Non-trading securities are stated at fair value on the balance sheet. Fair value represents the quoted market price for securities that are actively traded in a liquid market. For securities which are not actively traded or are unlisted, fair value is estimated by way of various pricing techniques including discounted cash flow and dividend yield analyses.

### Notes to the Accounts

#### 2 主要會計政策概述(續)

### 2.4 金融資產(續)

由二零零四年一月一日至二零零四年十二月 三十一日(續)

非持有作買賣用途之證券之公平價值之變動 會於投資重估儲備中確認,直至非持作買賣 用途之證券出售或被確定為減值為止。屆時, 累計 盈虧(即出售所得淨額與有關證券之賬面 值加上投資重估儲備轉撥之盈虧差額)會計入 損益表。

### 由二零零五年一月一日起

本集團將其金融資產歸為以下類別:以公平 價值經損益表入賬之金融資產、貸款及應收 款項、持至到期之投資及備供銷售金融資產。 該分類取決於所購入投資之用途而定。管理 層於首次確認投資時決定分類。

(a) 以公平價值經損益表入賬之金融資產 此類別可細分為持作買賣用途之金融資 產及於購入時指定為以公平價值經損益 表入賬之金融資產。倘購入之金融資產 主要為短期持作買賣用途或倘管理層於 購入初時指定為持作買賣用途,則歸類 為持作買賣用途之金融資產。衍生工具 亦歸類為持作買賣用途,除非已指定作 為對沖用途。

> 符合下列準則之金融資產一般歸類為於 購入時指定為以公平價值經損益表入賬 之金融資產:

- 該資產能消除或重大地減低以不同 基準計量資產或負債或確認其損益 上不一致之計量或確認情況(或稱 為「會計錯配」);或
- 一組金融資產及/或金融負債根據 明文訂明之風險管理或投資策略列 明以公平值基準進行管理及衡量其 表現,此乃提供有關該等資產及/ 或負債之資料供內部審閱之方法。

### SUMMARY OF SIGNIFICANT ACCOUNTING POLICIES (continued)

#### 2.4 Financial assets (continued)

From 1 January 2004 to 31 December 2004 (continued)

Changes in fair value of non-trading securities are recognised in the investment revaluation reserve until the security is sold, or is determined to be impaired, at which time the cumulative gain or loss representing the difference between the net sales proceeds and the carrying amount of the relevant security, together with any surplus/deficit transferred from the investment revaluation reserve. is dealt with in the profit and loss account.

### From 1 January 2005 onwards

The Group classifies its financial assets in the following categories: financial assets at fair value through profit or loss, loans and receivables, held-to-maturity investments, and available-for-sale financial assets. The classification depends on the purpose for which the investments were acquired. Management determines the classification of its investments at initial recognition.

(a) Financial assets at fair value through profit or loss This category has two sub-categories: financial assets held for trading, and those designated at fair value through profit or loss at inception. A financial asset is classified as held for trading if it is acquired principally for the purpose of selling in the short term or if so designated by management. Derivatives are also categorised as held for trading unless they are designated as hedges.

A financial asset is typically classified as fair value through profit or loss at inception if it meets the following criteria:

- It eliminates or significantly reduces a measurement or recognition inconsistency (sometimes referred to as "an accounting mis-match") that would otherwise arise from measuring assets or liabilities or recognising the gains and losses on them on different bases; or
- A group of financial assets and/ or financial liabilities is managed and its performance is evaluated on a fair value basis, in accordance with a documented risk management or investment strategy, and this is the basis on which information about the assets and/ or liabilities is provided internally.

### Notes to the Accounts

### 2 主要會計政策概述(續)

#### 2.4 金融資產(續)

由二零零五年一月一日起(續)

#### (b) 貸款及應收款項

貸款及應收款項(包括現金及短期資金、在銀行及其他金融機構之存款及貸款、商業票據以及客戶貸款)為有固定或可確定付款之非衍生金融資產,此等資產並沒有在活躍市場報價。此類資產於本集團直接向債務人提供款項、貨物或服務且無意將有關之應收款項作買賣用途時產生。

#### (c) 持至到期之投資

持至到期之投資包括有固定或可確定付款金額及有固定期限的非衍生金融資產,本集團有明確意向和能力持至到期日。 倘本集團出售重大金額之持至到期之資產,所有該類投資之性質將改變,並重新歸類為備供銷售資產。

### (d) 備供銷售之投資

備供銷售金融資產為被指定為備供銷售 之非衍生金融資產,或並非分類為任何 其他類別之金融資產。備供銷售投資為 有計劃作不設限期持有之金融資產,但 可能因應流動資金之需要或利率、匯率 或權益價格變動而出售。

金融資產之買賣按交易日基準(本集團承諾購買或出售資產之日)確認。所有並非以公平價值經損益表入賬之金融資產初時按公平值加交易成本確認。根據該等金融資產取得現金流量之權利到期或已轉讓並且本集團已轉讓所有風險及回報時,則取消對該等金融資產之確認。

# 2 SUMMARY OF SIGNIFICANT ACCOUNTING POLICIES (continued)

#### 2.4 Financial assets (continued)

From 1 January 2005 onwards (continued)

### (b) Loans and receivables

Loans and receivables, including cash and short term funds, placement with and advances to banks and other financial institutions, trade bills and loans and advances to customers, are non-derivative financial assets with fixed or determinable payments that are not quoted in an active market. They arise when the Group provides money, goods or services directly to a debtor with no intention of trading the receivable.

#### (c) Held-to-maturity

Held-to-maturity investments are non-derivative financial assets with fixed or determinable payments and fixed maturities that the Group's management has the positive intention and ability to hold to maturity. Were the Group to sell other than an insignificant amount of held-to-maturity assets, the entire category would be tainted and reclassified as available-for-sale.

### (d) Available-for-sale

Available-for-sale financial assets are non-derivatives that are either designated in this category or not classified in any of the other categories. Available-for-sale investments are those intended to be held for an indefinite period of time, which may be sold in response to needs for liquidity or changes in interest rates, exchange rates or equity prices.

Purchases and sales of financial assets are recognised on trade-date – the date on which the Group commits to purchase or sell the asset. Financial assets are initially recognised at fair value plus transaction costs for all financial assets not carried at fair value through profit or loss. Financial assets are derecognised when the rights to receive cash flows from the financial assets have expired or have been transferred and the Group has transferred substantially all risks and rewards of ownership.

### 賬目附註 Notes to the Accounts

#### 2 主要會計政策概述(續)

### 2.4 金融資產(續)

由二零零五年一月一日起(續)

#### (d) 備供銷售之投資(續)

備供銷售金融資產及以公平價值經損益 表入賬之金融資產其後其以公平值列賬。 貸款及應收款項及持至到期之投資則採 用實際利率法以攤銷成本列賬。「以公 平價值經損益表入賬之金融資產 | 類別 之公平值之變動所產生之收益及虧損, 於其產生期間列入損益表。因備供銷售 金融資產公平值變動產生之未變現收益 及虧損於權益中直接確認,直至有關金 融資產取消確認或減值,屆時以往於權 益確認之累積收益或虧損將於損益表中 確認。然而,使用實際利率法計算之利 息乃於損益表中確認。備供銷售股本工 具之股息在本集團取得獲派股息權利時 於損益表確認。

上市投資公平值乃按現行買入價計算。 倘金融資產之市場並不活躍(及就非上 市證券而言),本集團會採用估值方法 訂出公平值,包括採用近期按公平原則 進行之交易、參考其他大致相同的工具、 現金流量折現分析及經改進以反映發行 人特殊情況之期權定價模式釐定公平值。

### SUMMARY OF SIGNIFICANT ACCOUNTING POLICIES (continued)

#### 2.4 Financial assets (continued)

From 1 January 2005 onwards (continued)

#### (d) Available-for-sale (continued)

Available for-sale financial assets and financial assets at fair value through profit or loss are subsequently carried at fair value. Loans and receivables and held-to-maturity investments are carried at amortised cost using the effective interest method. Gains and losses arising from changes in the fair value of the 'financial assets at fair value through profit or loss' category are included in the profit and loss account in the period in which they arise. Unrealised gains and losses arising from changes in the fair value of available-for-sale financial assets are recognised directly in equity, until the financial asset is derecognised or impaired at which time the cumulative gain or loss previously recognised in equity should be recognised in the profit and loss account. However, interest calculated using the effective interest method is recognised in the profit and loss account. Dividend on available-for-sale equity instruments are recognised in the profit and loss account when the Group's right to receive payment is established.

The fair values of quoted investments are based on current bid prices. If the market for a financial asset is not active (and for unlisted securities), the Group establishes fair value by using valuation techniques. These include the use of recent arm's length transactions, reference to other instruments that are substantially the same, discounted cash flow analysis, and option pricing models refined to reflect the issuer's specific circumstances.

### Notes to the Accounts

### 2 主要會計政策概述(續)

#### 2.5 金融資產減值

由二零零四年一月一日至二零零四年十二月 三十一日

當董事對最終能否全數收回本息存疑時,將就該貸款作出撥備。董事會按個別情況對該等貸款之潛在虧損進行評估,經扣除任何抵押品後,將資產之賬面值減至預期的可變現淨值。對於已收回資產之貸款,已收回資產之預期變現所得款項與貸款未償還餘額之間之不足之額需作出撥備。

倘不能可靠地評估虧損時,則本集團會以預 先釐定之撥備水平按本集團之貸款分類程序 就貸款之無抵押部份作出撥備。本集團內部 將貸款分成五個主要類別。貸款之分類主要 根據借款人還款能力及本息收回程度作出評 估。可收回程度之其中一個重要指標為利息 及/或本金逾期時間之長短。

此外,本銀行亦已提撥呆壞賬一般撥備金。 專項及一般撥備金均於資產負債表自「客戶貸款」中扣除。

倘無望收回貸款,則撇銷其未償還債務。

貸款及持作買賣用途之證券以外之金融資產, 須在各結算日進行審閱,以釐定有否出現任 何減值跡象。若估計資產之可收回金額低於 賬面值,則須減值至其可收回金額,其減值 虧損在損益表內確認。對於非持作買賣用途 之證券,任何之前於投資重估儲備確認之虧 損將撥入損益表內。

#### 由二零零五年一月一日起

### (a) 以攤銷成本列賬之資產

本集團會於各結算日評估是否存在客觀證據證明某項金融資產或金融資產組別出現減值。只當有客觀證據證明於首と 確認資產後發生一宗或多宗事件導致等現減值(「虧損事件」),而該資產之估計 表來現金流量構成之影響可以可靠地作出計,有關之金融資產方被視為減值 及產生減值虧損。

# 2 SUMMARY OF SIGNIFICANT ACCOUNTING POLICIES (continued)

#### 2.5 Impairment of financial assets

From 1 January 2004 to 31 December 2004

Provisions were made against specific loans and advances as and when the directors had doubts on the ultimate recoverability of principal or interest in full. Specific provision was made to reduce the carrying value of the asset, net of any collateral, to the expected net realisable value based on the directors' assessment of the potential losses on those identified loans and advances on a caseby-case basis. For loans and advances where assets had been repossessed, provision was made for any shortfall between the expected net realisable value of the repossessed assets and the outstanding advances.

Where it was not possible to reliably estimate the loss, the Group applied pre-determined provisioning levels to the unsecured portion of loans and advances based on the Group's loan classification procedures. The Group internally classified loans and advances into *five* categories largely based on an assessment of the borrower's capacity to repay and on the degree of doubt about the collectibility of interest and/or principal. One important indicator of collectibility was the period that payments of interest and/or principal had been overdue

In addition, amounts had been set aside as a general provision for doubtful debts. Both specific and general provisions were deducted from "Loans and advances to customers" in the balance sheet.

When there was no realistic prospect of recovery, the outstanding debt was written off.

Financial assets, other than loans and advances and trading securities, were reviewed on each balance sheet date to determine whether there was any indication of impairment. If the recoverable amount of the asset was estimated to be less than the carrying amount, the carrying amount of the asset was reduced to its recoverable amount and the impairment loss was recognised in the profit and loss account. For non-trading securities, any loss previously recognised in investment revaluation reserve was transferred to profit and loss account.

### From 1 January 2005 onwards

### (a) Assets carried at amortised cost

The Group assesses at each balance sheet date whether there is objective evidence that a financial asset or group of financial assets is impaired. A financial asset or a group of financial assets is impaired and impairment losses are incurred if, and only if, there is objective evidence of impairment as a result of one or more events that occurred after the initial recognition of the asset (a 'loss event') and that loss event (or events) has an impact on the estimated future cash flows of the financial asset or group of financial assets that can be reliably estimated.

## Notes to the Accounts

#### 2 主要會計政策概述(續)

#### 2.5 金融資產減值(續)

由二零零五年一月一日起(續)

- (a) 以攤銷成本列賬之資產(續) 證明某項或某組金融資產減值之客觀證 據,包括本集團得悉有關以下虧損事件 之可觀察資料:
  - 發行人或義務人出現重大財政困難;
  - 違反合約,例如逾期支付或拖欠利 息或本金;
  - 本集團為著與借款人之財政困難有 關之經濟或法律理由,給予借款人 一項借款人在其他情況下不會考慮 之優惠;
  - 借款人可能會破產或進行其他財務 重組;
  - 因為出現財政困難而導致該金融資 產失去活躍市場;
  - 可察覺之資料顯示一組金融資產自 首次確認入賬後,其估計未來現金 流量出現可計量之下跌,儘管尚未 能確認組合內導致有關下跌之個別 金融資產,包括該組別之借款人付 款狀況出現逆轉; 或與該組別資產 拖欠情況有關之國家或當地經濟狀 況。

本集團首先評估有否客觀證據證明個別 重大之金融資產個別出現減值,以及不 屬個別重大之金融資產個別或整體上出 現減值。若本集團認為不存有任何客觀 證據證明個別評估之金融資產出現減值, 不論是否屬重大,有關資產將分類至具 類同信貸風險特徵之金融資產組別內按 組合整體評估減值。個別評估減值並已 確認或持續確認減值虧損之資產不在組 合內評估減值。

### SUMMARY OF SIGNIFICANT ACCOUNTING POLICIES (continued)

#### 2.5 Impairment of financial assets (continued)

From 1 January 2005 onwards (continued)

- (a) Assets carried at amortised cost (continued) Objective evidence that a financial asset or group of assets is impaired includes observable data that comes to the attention of the Group about the following loss events:
  - significant financial difficulty of the issuer or obligor;
  - a breach of contract, such as a default or delinquency in interest or principal payments:
  - the Group granting to the borrower, for economic or legal reasons relating to the borrower's financial difficulty, a concession that the lender would not otherwise consider;
  - it becoming probable that the borrower will enter into bankruptcy or other financial reorganisation;
  - the disappearance of an active market for that financial asset because of financial difficulties; or
  - observable data indicating that there is a measurable decrease in the estimated future cash flows from a group of financial assets since the initial recognition of those assets, although the decrease cannot yet be identified with the individual financial assets in the group, including adverse changes in the payment status of borrowers in the group; or national or local economic conditions that correlate with defaults on the assets in the group.

The Group first assesses whether objective evidence of impairment exists individually for financial assets that are individually significant, and individually or collectively for financial assets that are not individually significant. If the Group determines that no objective evidence of impairment exists for an individually assessed financial asset, whether significant or not, it includes the asset in a group of financial assets with similar credit risk characteristics and collectively assesses them for impairment. Assets that are individually assessed for impairment and for which an impairment loss is or continues to be recognised are not included in a collective assessment of impairment.

## Notes to the Accounts

#### 2 主要會計政策概述(續)

#### 2.5 金融資產減值(續)

由二零零五年一月一日起(續)

(a) 以攤銷成本列賬之資產(續) 若有客觀證據證明按攤銷成本列賬之貸 款及應收款項或持至到期之投資出現 資產原來之實際利率折現估計去虧 資產原來之實際利率折現估計去虧損之金 流量(不包括未產生之未來信貸虧損之金 現值兩者之間之差額計算虧損之金。 資產之賬面值透過在準備賬內扣減,虧 損金額則於損益表內確認。倘貸款量 至到期之投資按浮動利率計息,計之足 何減值虧損之折現率為合約下釐 行實際利率。本集團可實際上以觀察所 得市價按工具之公平值計量減值。

計算已抵押金融資產之估計日後現金流量之現值,反映取消贖回權可能產生之現金流量,減去獲取及出售擔保(不論是否可能取消贖回權)之成本。

按組合基準進行減值評估時,金融資產 按類同信貸風險特點(即集團考慮資產 類別、行業、地區、抵押類別、過往逾 期情況及其他相關因素)分類。該等特 點反映債務人根據受評估資產之合約條 款於所有債務到期時還款之能力,因而 與估計該等資產組別日後現金流量有關。

一組按組合基準進行減值評估之金融資產之日後現金流量,乃按該組別資產之合約現金流量及與該組別資產具相若信貸風險特質之資產過往虧損經驗作出估計。過往虧損經驗會根據現時可觀察之資料作調整,以反映並沒有對過往經驗所依據之該期間產生影響之現有狀況之影響,以及消除於過往期間出現但現時並不存在之條件之影響。

# 2 SUMMARY OF SIGNIFICANT ACCOUNTING POLICIES (continued)

#### 2.5 Impairment of financial assets (continued)

From 1 January 2005 onwards (continued)

(a) Assets carried at amortised cost (continued)

If there is objective evidence that an impairment loss on loans and receivables or held-to-maturity investments carried at amortised cost has been incurred, the amount of the loss is measured as the difference between the asset's carrying amount and the present value of estimated future cash flows (excluding future credit losses that have not been incurred) discounted at the financial asset's original effective interest rate. The carrying amount of the asset is reduced through the use of an allowance account and the amount of the loss is recognised in the profit and loss account. If a loan or held-to-maturity investment has a variable interest rate, the discount rate for measuring any impairment loss is the current effective interest rate determined under the contract. As a practical expedient, the Group may measure impairment on the basis of an instrument's fair value using an observable market price.

The calculation of the present value of the estimated future cash flows of a collateralised financial asset reflects the cash flows that may result from foreclosure less costs for obtaining and selling the collateral, whether or not foreclosure is probable.

For the purposes of a collective evaluation of impairment, financial assets are grouped on the basis of similar credit risk characteristics (i.e. on the basis of the Group's grading process that considers asset type, industry, geographical location, collateral type, overdue status and other relevant factors). Those characteristics are relevant to the estimation of future cash flows for groups of such assets by being indicative of the debtors' ability to pay all amounts due according to the contractual terms of the assets being evaluated.

Future cash flows in a group of financial assets that are collectively evaluated for impairment are estimated on the basis of the contractual cash flows of the assets in the Group and historical loss experience for assets with credit risk characteristics similar to those in the Group. Historical loss experience is adjusted on the basis of current observable data to reflect the effects of current conditions that did not affect the period on which the historical loss experience is based and to remove the effects of conditions in the historical period that do not exist currently.

#### 2 主要會計政策概述(續)

#### 2.5 金融資產減值(續)

由二零零五年一月一日起(續)

(a) 以攤銷成本列賬之資產(續)

賬目內必須反映一組資產日後現金流量 之預期改變,並須與不同期間相關之可 觀察資料之變動(如失業率、物業價格、 付款情況,或其他可顯示該組別損失之 可能性及損失程度之改變)方向一致。 本集團定期檢討用作預計日後現金流量 之方法及假設,以減低虧損估計與實際 虧損之間之差距。

未能收回之貸款將在貸款減值相關之準 備中予以撇銷。該等貸款將於完成所有 必須程序及確定虧損金額後予以撇銷。 倘日後收回過往所撇銷之金額,將在損 益表中扣除貸款減值撥備。

倘於某一將來之期間,減值虧損金額減 少,同時該等減少客觀地與確認減值後 發生之事項相關(例如債務人信貸評級 改善),則透過調整準備賬將過往確認 之減值虧損撥回。撥回之金額於損益表 中確認。

#### (b) 以公平值列賬之資產

本集團會於各結算日評估是否存在客觀 證據證明某項金融資產或金融資產組別 出現減值。就被分類為股本證券之備供 銷售證券而言,於釐定證券有否出現減 值時,會考慮證券公平值之重大或持續 下跌至低於其成本值。倘存有證據顯示 備供銷售金融資產出現減值,其累計虧 損(收購成本與現行公平值之差額)減該 金融資產以往於損益表內確認之任何減 值則於權益移除,並於損益表內確認。 於損益表內確認之股本工具減值虧損不 會透過損益表撥回。倘於某一將來之期 間,被分類為備供銷售之債務工具之公 平值增加,而該等增加可客觀地與減值 虧損於損益表確認後出現之事件有關, 減值虧損將透過損益表撥回。

### SUMMARY OF SIGNIFICANT ACCOUNTING POLICIES (continued)

#### 2.5 Impairment of financial assets (continued)

From 1 January 2005 onwards (continued)

(a) Assets carried at amortised cost (continued)

Estimates of changes in future cash flows for groups of assets should reflect and be directionally consistent with changes in related observable data from period to period (for example, changes in unemployment rates, property prices, payment status, or other factors indicative of changes in the probability of losses in the group and their magnitude). The methodology and assumptions used for estimating future cash flows are reviewed regularly by the Group to reduce any differences between loss estimates and actual loss experience.

When a loan is uncollectable, it is written off against the related allowances for loan impairment. Such loans are written off after all the necessary procedures have been completed and the amount of the loss has been determined. Subsequent recoveries of amounts previously written off decrease the amount of the allowances for loan impairment in the profit and loss account

If, in a subsequent period, the amount of the impairment loss decreases and the decrease can be related objectively to an event occurring after the impairment was recognised (such as an improvement in the debtor's credit rating), the previously recognised impairment loss is reversed by adjusting the allowance account. The amount of the reversal is recognised in the profit and loss account.

#### (b) Assets carried at fair value

The Group assesses at each balance sheet date whether there is objective evidence that a financial asset or a group of financial assets is impaired. In the case of equity investments classified as available-for-sale, a significant or prolonged decline in the fair value of the security below its cost is considered in determining whether the assets are impaired. If any such evidence exists for available-for-sale financial assets, the cumulative loss - measured as the difference between the acquisition cost and the current fair value, less any impairment loss on that financial asset previously recognised in profit or loss - is removed from equity and recognised in the profit and loss account. Impairment losses recognised in the profit and loss account on equity instruments are not reversed through the profit and loss account. If, in a subsequent period, the fair value of a debt instrument classified as available-for-sale increases and the increase can be objectively related to an event occurring after the impairment loss was recognised in profit or loss, the impairment loss is reversed through the profit and loss account.

## Notes to the Accounts

#### 2 主要會計政策概述(續)

#### 2.6 金融負債

由二零零四年一月一日至二零零四年十二月 三十一日

所有金融負債,除持作買賣用途之證券之淡 倉外,均以成本或攤銷成本列賬。持作買賣 用途之證券之淡倉以公平值列賬,任何由公 平值變動產生之盈利或虧損將於損益表內確 認。

由二零零五年一月一日起

金融負債歸類為兩個類別:以公平價值經損益表入賬之金融負債及其他金融負債。所有金融負債均於訂立時歸類,並初步以公平值確認。

(a) 以公平價值經損益表入賬之金融負債 此歸類細分為兩個類別:持作買賣用途 之金融負債,以及於訂立時指定以公平 價值經損益表入賬之金融負債。

> 倘所訂立之金融負債主要為短期持有作 購回用途,則歸類為持有作買賣用途。 此分類金融負債按公平值列值,而任何 因公平值變動產生之盈虧均於損益表內 確認。

> 符合下列條件之金融負債一般歸類為於 訂立時指定以公平價值經損益表入賬:

- 該資產能消除或重大地減低以不同 基準計量資產或負債或確認其損益 上不一致之計量或確認情況(或稱 為「會計錯配」):或
- 一組金融資產及/或金融負債根據明文訂明之風險管理或投資策略列明以公平值基準進行管理及衡量其表現,此乃提供有關該等資產及/或負債之資料供內部審閱之方法。

指定以公平價值經損益表入賬之金融負債,包括自行發行之債務證券及涉及若干衍生工具下之客戶存款,於訂立或過渡至新香港財務報告準則之日被指定為以公平價值經損益表入賬之金融負債按公平價值經損益表入賬之金融負債按公平值列示,任何因公平值變動產生之盈虧均於損益表內確認。

# 2 SUMMARY OF SIGNIFICANT ACCOUNTING POLICIES (continued)

#### 2.6 Financial liabilities

From 1 January 2004 to 31 December 2004

Financial liabilities, except trading securities short positions, were carried at cost or amortised cost. Trading securities short positions were carried at fair value and any gains and losses from changes in fair value were recognised through the profit and loss account.

#### From 1 January 2005 onwards

Financial liabilities are classified into two categories: financial liabilities at fair value through profit or loss and other financial liabilities. All financial liabilities are classified at inception and recognised initially at fair value.

(a) Financial liabilities at fair value through profit or loss This category has two sub-categories: financial liabilities held for trading, and those designated at fair value through profit and loss at inception.

A financial liability is classified as held for trading if it is incurred principally for the purpose of repurchasing in the short term. It is carried at fair value and any gains and losses from changes in fair value are recognised in the profit and loss account.

A financial liability is typically classified as fair value through profit or loss at inception if it meets the following criteria:

- It eliminates or significantly reduces a measurement or recognition inconsistency (sometimes referred to as "an accounting mis-match") that would otherwise arise from measuring assets or liabilities or recognising the gains and losses on them on different bases; or
- A group of financial assets and/or financial liabilities is managed and its performance is evaluated on a fair value basis, in accordance with a documented risk management or investment strategy, and this is the basis on which information about the assets and/ or liabilities is provided internally.

Financial liabilities designated as at fair value through profit or loss, including our own debt securities in issue and deposits received from customers that are embedded with certain derivatives, are designated as such at inception or date of transition to the new HKFRS. Financial liabilities designated at fair value through profit or loss are carried at fair value and any gains and losses from changes in fair value are recognised in the profit and loss account.

## Notes to the Accounts

#### 2 主要會計政策概述(續)

#### 2.6 金融負債(續)

由二零零五年一月一日起(續)

(b) 其他金融負債 其他金融負債以攤銷成本列賬。扣除交 易成本後所得款項與贖回價值兩者之差 額,均按實際利率法於其他金融負債年 期內於損益表確認。

## 2.7 衍生金融工具及對沖會計處理

由二零零四年一月一日至二零零四年十二月

資產負債表外的金融工具乃來自本集團於外 匯、利率、股票及其他市場進行之期貨、還 期、掉期、期權及其他交易中產生的衍生工 具。此等工具的會計方法視乎進行有關交易 日的是否為了買賣或對沖風險而定。

除用於對沖風險者外,衍生金融工具均視為 持作買賣用途。

用作買賣用途之交易將以其公平值列賬。公 平值需定期從各類來源取得,其中包括開列 市價、折現現金流量模式及期權定價模式(如 適用)。所產生之盈虧均於損益表內確認。為 「外匯買賣之收益/(虧損)淨額」或「其他交易 活動之收益/(虧損)淨額」。

按市值列賬的買賣衍生工具所產的未變現收 益列入「其他資產」內。按市值列賬交易所產 生的未來變現虧損則列入「其他負債」內。

### SUMMARY OF SIGNIFICANT ACCOUNTING POLICIES (continued)

#### 2.6 Financial liabilities (continued)

From 1 January 2005 onwards (continued)

(b) Other financial liabilities Other financial liabilities are carried at amortised cost. Any difference between proceeds net of transaction costs and the redemption value is recognised in the profit and loss account over the period of the other financial liabilities using the

## 2.7 Derivative financial instruments and hedge accounting

From 1 January 2004 to 31 December 2004

effective interest method.

Off-balance sheet financial instruments included derivatives, such as futures, forwards, swaps, options and other transactions undertaken by the Group in the foreign exchange, interest rate, equity and other markets. The accounting for these instruments was dependent upon whether the transactions were undertaken for trading purposes or to hedge risk.

Derivative financial instruments other than those transacted to hedge risk were deemed to be held for trading purposes.

Transactions undertaken for trading purposes were measured at fair value. Fair values were obtained periodically from various sources, including quoted market prices, discounted cash flow models and option pricing models as appropriate. The gain or loss arising was recognised in the profit and loss account as "Net gain/ (loss) from foreign exchange trading" or "Net gain/(loss) from other dealing activities".

Unrealised gains on trading derivatives which were marked to market were included in "Other assets". Unrealised losses on transactions which were marked to market were included in "Other liabilities".

## Notes to the Accounts

#### 2 主要會計政策概述(續)

#### 2.7 衍生金融工具及對沖會計處理(續)

由二零零四年一月一日至二零零四年十二月 = 十一日(續)

訂立衍生合約當日,本集團可指定若干衍生 交易作對沖用途。凡符合下列標準之衍生交 易一概列為對沖交易:

- 備有正式紀錄以證明有關對沖工具,所 對沖項目、對沖目的策略及其對沖關係;
- 對沖交易備有文件紀錄,顯示預期該對 沖交易在整個報告期間內將可有效抵銷 對沖項目之風險;及
- 一 對沖乃按持續基準生效。

指定作對沖之交易按所對沖之資產、負債或 持倉淨額以相同之基準入賬。所有盈虧亦以 相關之資產、負債或持倉淨額之相同基準確 認。

倘衍生交易不再符合上述對沖交易要求,該 衍生交易將視為持作買賣用途並按上文所載 之方式入賬。

#### 由二零零五年一月一日起

衍生工具最初於訂立衍生工具合約之日按公平值確認,其後按公平值重新計量。公平值乃根據活躍市場所報之市價釐定,包括最近市場交易及估值方法(包括現金流量折現模式及期權定價模式)。當衍生工具之公平值為正數時,均作為資產入賬;當公平值為負數時,則作為負債入賬。

首次確認衍生工具之公平值以交易價格(即所給或所收代價之公平值)為最佳方法,除非該衍生工具可按從現有市場上其他相同衍生工具之交易(即無經修訂或改動)比較或根據變數僅包括從可觀察市場中資料之估值方法。如有關證據存在,本集團將於首日確認溢利。

# 2 SUMMARY OF SIGNIFICANT ACCOUNTING POLICIES (continued)

# 2.7 Derivative financial instruments and hedge accounting (continued)

From 1 January 2004 to 31 December 2004 (continued)

On the date a derivative contract was entered into, the Group designated certain derivative transactions as hedges. Derivatives were classified as a hedge when the following criteria were met:

- formal documentation of the hedging instrument, hedged item, hedging objective, strategy and relationship was prepared;
- the hedge was documented showing that it was expected to be highly effective in offsetting the risk in the hedged item throughout the reporting period; and
- the hedge was effective on an on-going basis.

Transactions designated as hedges were valued on an equivalent basis to the assets, liabilities or net positions that they were hedging. Any profit or loss was recognised in the profit and loss account on the same basis as that arising from the related assets, liabilities or net positions.

If the derivative transaction no longer met the criteria for a hedge set out above, the derivative was deemed to be held for trading purposes and was accounted for as set out above.

#### From 1 January 2005 onwards

Derivatives are initially recognised at fair value on the date on which a derivative contract is entered into and are subsequently remeasured at their fair value. Fair values are obtained from quoted market prices in active markets, including recent market transactions, and valuation techniques, including discounted cash flow models and options pricing models, as appropriate. All derivatives are carried as assets when fair value is positive and as liabilities when fair value is negative.

The best evidence of the fair value of a derivative at initial recognition is the transaction price (ie, the fair value of the consideration given or received) unless the fair value of that instrument is evidenced by comparison with other observable current market transactions in the same instrument (ie, without modification or repackaging) or based on a valuation technique whose variables include only data from observable markets. When such evidence exists, the Group recognises profits on day 1.

## Notes to the Accounts

#### 2 主要會計政策概述(續)

#### 2.7 衍生金融工具及對沖會計處理(續)

#### 由二零零五年一月一日起(續)

當其他金融工具內含之若干衍生工具(例如可 換股債券兑換期權)之經濟性質及風險與主合 約並無密切關係時,而主合約並非以公平價 值經損益表入賬,則作為個別衍生工具處理。 此等內含衍生工具按公平值計算,公平值之 變動於損益表內確認。

公平值收益或虧損結果之確認方法取決於衍 生工具是否指定為對沖工具,如屬者則須取 決對沖項目性質。本集團指定若干衍生工具 為:(1)已確認資產或負債或落實承擔之公平 值之對沖(公平值對沖);或(2)歸屬於已確認資 產或負債極有可能之未來現金流或預期交易 之對沖(現金流對沖)。以此方法指定之衍生 工具採納對沖會計方式處理,惟須符合若干 條件。

本集團於訂立交易時將訂立文據,訂明對沖 工具與所對沖項目之關係,以及其風險管理 目標及進行若干對沖交易之策略。本集團亦 於開始對沖時持續將其就用於對沖交易之衍 生工具是否對抵銷公平值變動或所對沖項目 的現金流量有顯著成效所進行之評估記錄。

#### (a) 公平值對沖

被指定及適合作公平值對沖之衍生工具 之公平值變動,連同與對沖風險相關之 對沖資產或負債之任何公平值變動,於 損益表中入賬。

倘對沖不再符合對沖會計處理之標準, 則採用實際利率法釐定對沖項目賬面值 之調整,於到期前期間在損益表攤銷, 而對沖股本證券賬面值之調整則於出售 前一直保存於保留盈利中。

### SUMMARY OF SIGNIFICANT ACCOUNTING POLICIES (continued)

#### 2.7 Derivative financial instruments and hedge accounting (continued)

#### From 1 January 2005 onwards (continued)

Certain derivatives embedded in other financial instruments, such as the conversion option in a convertible bond, are treated as separate derivatives when their economic characteristics and risks are not closely related to those of the host contract and the host contract is not carried at fair value through profit or loss. These embedded derivatives are measured at fair value with changes in fair value recognised in the profit and loss account.

The method of recognising the resulting fair value gain or loss depends on whether the derivative is designated as a hedging instrument, and if so, the nature of the item being hedged. The Group designates certain derivatives as either: (1) hedges of the fair value of recognised assets or liabilities or firm commitments (fair value hedge); or, (2) hedges of highly probable future cash flows attributable to a recognised asset or liability, or a forecasted transaction (cash flow hedge). Hedge accounting is used for derivatives designated in this way provided certain criteria are met.

The Group documents, at the inception of the transaction, the relationship between hedging instruments and hedged items, as well as its risk management objective and strategy for undertaking various hedge transactions. The Group also documents its assessment, both at hedge inception and on an ongoing basis, of whether the derivatives that are used in hedging transactions are highly effective in offsetting changes in fair values or cash flows of hedged items.

#### (a) Fair value hedge

Changes in the fair value of derivatives that are designated and qualify as fair value hedges are recorded in the profit and loss account, together with any changes in the fair value of the hedged asset or liability that are attributable to the hedged risk.

If the hedge no longer meets the criteria for hedge accounting, the adjustment to the carrying amount of a hedged item for which the effective interest method is used is amortised to profit or loss over the period to maturity. The adjustment to the carrying amount of a hedged equity security remains in retained earnings until the disposal of the equity security.

## Notes to the Accounts

#### 2 主要會計政策概述(續)

#### 2.7 衍生金融工具及對沖會計處理(續)

由二零零五年一月一日起(續)

#### (b) 現金流對沖

指定並合資格成為現金流量對沖之衍生 工具之公平價值如有任何變動,其有效 部份均在權益中確認。涉及無效部份之 損益即時在損益賬中確認。

在權益中累積之金額於對沖項目將會影響損益之期間(例如進行已對沖之預測銷售)在損益賬中再次重新處理。

當某項對沖工具到期或出售時,或當對沖安排不再符合對沖會計之條件時,當時存在於權益中之任何累計損益依舊列作權益,並在預計交易最終在損益賬中確認始予入賬。當預計某項預測交易不再進行時,在權益當中呈報之累計損益須即時轉撥至損益賬。

(c) 不符合作對沖會計處理之衍生工具 若干衍生工具並不符合作對沖會計處理。 任何不符合作對沖會計處理之衍生工具 之公平值變動即時於損益賬內確認。

#### 2.8 抵銷金融工具

如具法定權利抵銷確認金額及計劃以淨額結算,或同時變賣資產以清償負債,金融資產 和金融負債互相抵銷,而在資產負債表內以 淨額列示。

#### 2.9 買賣協議

倘承讓人有權根據合約或慣例出售或轉按抵押品時,根據購回協議(「購回協議」)售出之證券在財務報表內歸類為抵押資產:對手方之負債列入應付其他銀行款項、銀行同業存款、其他存款或應付客戶存款(視乎適合而定)。 根據轉售協議(「轉售協議」)購入之證券列為向其他銀行或客戶作出之貸款及墊款(視乎適合而定)。 告價與購回價之差額作為利息處理,並採用實際利率法於協議之年期內計算。借予對手方之證券亦保留在財務報表內。

# 2 SUMMARY OF SIGNIFICANT ACCOUNTING POLICIES (continued)

# 2.7 Derivative financial instruments and hedge accounting (continued)

From 1 January 2005 onwards (continued)

#### (b) Cash flow hedge

The effective portion of changes in the fair value of derivatives that are designated and qualify as cashflow hedges are recognised in equity. The gain or loss relating to the ineffective portion is recognised immediately in the profit and loss account.

Amounts accumulated in equity are recycled to the profit and loss account in the periods in which the hedged item will affect profit or loss (for example, when the forecast sale that is hedged takes place).

When a hedging instrument expires or is sold, or when a hedge no longer meets the criteria for hedge accounting, any cumulative gain or loss existing in equity at that time remains in equity and is recognised when the forecast transaction is ultimately recognised in the profit and loss account. When a forecast transaction is no longer expected to occur, the cumulative gain or loss that was reported in equity is immediately transferred to the profit and loss account.

(c) Derivatives that do not qualify for hedge accounting Certain derivative instruments do not qualify for hedge accounting. Changes in the fair value of any derivative instrument that does not qualify for hedge accounting are recognised immediately in the profit and loss account.

#### 2.8 Offsetting financial instruments

Financial assets and liabilities are offset and the net amount reported in the balance sheet when there is a legally enforceable right to offset the recognised amounts and there is an intention to settle on a net basis, or realise the asset and settle the liability simultaneously.

#### 2.9 Sale and repurchase agreements

Securities sold subject to repurchase agreements ('repos') are reclassified in the financial statements as pledged assets when the transferee has the right by contract or custom to sell or re-pledge the collateral; the counterparty liability is included in amounts due to other banks, deposits from banks, other deposits or deposits due to customers, as appropriate. Securities purchased under agreements to resell ('reverse repos') are recorded as loans and advances to other banks or customers, as appropriate. The difference between sale and repurchase price is treated as interest and accrued over the life of the agreements using the effective interest method. Securities lent to counterparties are also retained in the financial statements.

## Notes to the Accounts

#### 2 主要會計政策概述(續)

#### 2.9 買賣協議(續)

借入之證券不在財務報表內確認,除非該等 證券出售給第三方(在該情況下,買賣及盈虧 包含於交易收益內)。歸還該等證券之責任作 為交易負債按公平值記錄。

#### 2.10 收回資產

已收回抵押資產在「其他資產」項下列作「持作 出售資產」,相關之貸款解除確認。已收回抵 押資產按賬面值及變現淨值之較低者列值。

#### 2.11 分部報告

業務分部為一組從事提供產品或服務之資產 及業務,而所承擔之風險及回報與其他分部 不同。地區分部為在某一經濟地區從事提供 產品或服務,而所承擔之風險及回報與其他 經濟地區之營運不同。

## 2.12 外幣換算

#### (a) 功能及呈列貨幣

本集團旗下各機構之財務報表中所載項 目乃採用該機構營運之主要經濟環境所 使用之貨幣(「功能」)計量。綜合財務報 表乃以港元呈列。港元乃本銀行之運作 及呈列貨幣。

#### (b) 交易及結餘

外幣交易按交易日現行之匯率換算為功 能貨幣。該等交易結算及以外幣結算之 貨幣性資產或負債按年終日之匯率換算 所產生之匯兑收益及虧損,將於損益賬 內確認,惟於股本中遞延為合資格現金 流量對沖或合資格淨投資對沖除外。

非貨幣性項目,如持有以公平值列入損 益賬的股本工具之換算差額將作為公平 值收益或虧損之一部分所呈報。非貨幣 性項目(如歸類為備供銷售之金融資產 之證券)之換算差額則列入權益公平值 儲備。

### SUMMARY OF SIGNIFICANT ACCOUNTING POLICIES (continued)

#### 2.9 Sale and repurchase agreements (continued)

Securities borrowed are not recognised in the financial statements. unless these are sold to third parties, in which case the purchase and sale are recorded with the gain or loss included in trading income. The obligation to return them is recorded at fair value as a trading liability.

#### 2.10 Repossessed assets

Repossessed collateral assets are reported as "Assets held for sale" under "Other assets" and the relevant loans are derecognised. The repossessed collateral assets are measured at lower of carrying amount and net realisable value.

#### 2.11 Segment reporting

A business segment is a group of assets and operations engaged in providing products or services that are subject to risks and returns that are different from those of other business segments. A geographical segment is engaged in providing products or services within a particular economic environment that are subject to risks and returns that are different from those of segments operating in other economic environments

#### 2.12 Foreign currency translation

#### (a) Functional and presentation currency

Items included in the financial statements of each of the Group's entities are measured using the currency of the primary economic environment in which the entity operates ('the functional currency"). The consolidated financial statements are presented in Hong Kong dollars, which is the Bank's functional and presentation currency.

#### (b) Transactions and balances

Foreign currency transactions are translated into the functional currency using the exchange rates prevailing at the dates of the transactions. Foreign exchange gains and losses resulting from the settlement of such transactions and from the translation at year-end exchange rates of monetary assets and liabilities denominated in foreign currencies are recognised in the profit and loss account, except when deferred in equity as qualifying cash flow hedges and qualifying net investment hedges.

Translation differences on non-monetary items, such as equity held at fair value through profit or loss, are reported as part of the fair value gain or loss. Translation difference on nonmonetary items, such as equities classified as available-forsale financial assets, are included in the fair value reserve in equity.

## Notes to the Accounts

#### 2 主要會計政策概述(續)

#### 2.12 外幣換算(續)

#### (c) 集團旗下公司

本集團所有功能與呈列貨幣不同的機構 (均非高通脹經濟之貨幣)之業績及財務 狀況按以下方式換算為呈列貨幣:

- 各資產負債表所呈列之資產及負債 按結算日之收市匯率換算;
- 各損益賬之收入及支出按平均匯率 換算(如果此平均值並非該等交易 日期通行匯率的累積效果之合理約 數・收入及支出將於交易日期換 算):及
- 所有兑換之差額將確認為權益內一個獨立項目。

於合併賬目時,換算外國機構淨投資及 指定作為對沖該等投資之貸款及其他貨 幣工具所產生之兑換差額,列入股東權 益。倘外國業務被售出,該等兑換差額 列作出售所得盈利或虧損之部分在損益 賬內確認。

因收購外國機構產生之商譽及公平值調整,被當作該外國機構之資產及負債處理,並按於結算日之匯率換算。

#### 2.13 物業及設備

租賃樓房主要包括分行及辦事處。租賃樓房按按公平值(公平值乃根據外部獨立估值師至少每三年一次定期進行之估值減後續折舊後得出)列示。於重估日期,任何累積折舊與之帳面值總額抵銷,淨額重列至資歷史成值金額。所有其他物業及設備按歷史成本包括也數,數等項目直接應佔之支出。成本亦可包括抵蔣該等項目直接應佔之支进構立。成資格現金流出之部分。

# 2 SUMMARY OF SIGNIFICANT ACCOUNTING POLICIES (continued)

#### 2.12 Foreign currency translation (continued)

#### (c) Group companies

The results and financial position of all the group entities (none of which has the currency of a hyperinflationary economy) that have a functional currency different from the presentation currency are translated into the presentation currency as follows:

- assets and liabilities for each balance sheet presented are translated at the closing rate at the date of that balance sheet;
- income and expenses for each profit and loss account are translated at average exchange rates (unless this average is not a reasonable approximation of the cumulative effect of the rates prevailing on the transaction dates, in which case income and expenses are translated at the dates of the transactions); and
- all resulting exchange differences are recognised as a separate component of equity.

On consolidation, exchange differences arising from the translation of the net investment in foreign entities, and of borrowings and other currency instruments designated as hedges of such investments, are taken to shareholders' equity. When a foreign operation is sold, such exchange differences are recognised in the profit and loss account as part of the gain or loss on sale.

Goodwill and fair value adjustments arising on the acquisition of a foreign entity are treated as assets and liabilities of the foreign entity and translated at the closing rate.

## 2.13 Property, plant and equipment

Leasehold buildings comprise mainly branches and offices. Leasehold buildings are shown at fair value, based on periodic, but at least triennial, valuations by external independent valuers, less subsequent depreciation. Any accumulated depreciation at the date of revaluation is eliminated against the gross carrying amount of the asset and the net amount is restated to the revalued amount of the asset. All other property, plant and equipment is stated at historical cost less depreciation and impairment losses. Historical cost includes expenditure that is directly attributable to the acquisition of the items. Cost may also include transfers from equity of any gains/losses on qualifying cash flow hedges of foreign currency purchases of property, plant and equipment.

## Notes to the Accounts

#### 主要會計政策概述(續) 2

#### 2.13 物業及設備(續)

只有當與該項目相關連之未來經濟利益可能 流向本集團,以及該項目之成本可以可靠地, 釐定價值時,後續成本列於資產之賬面值中 或作為單獨資產確認(視乎適合而定)。所有 其他修理及維護開支均於該些修理及維護產 生之財政期間之損益賬內扣除。

因重估租賃樓房產生之賬面值增加計入股東 權益下其他儲備中。用作抵銷同一資產過往 增加之減值,乃直接於權益中與公平值儲備 抵銷;所有其他減值於損益表內扣除。每年, 以損益表內扣除之資產之重估賬面值為基準 之折舊與以該資產之原始成本為基準之折舊 之差額由重估儲備轉撥到保留溢利內。

物業及設備之折舊採用直線法計算,以按下 文所示之年期內將成本或重估值金額撥入其 於估計使用年期之剩餘價值:

租賃樓房 - 於所在土地之剩餘租賃年 期或五十年,以較短者為

租賃物業裝修 - 於租賃樓房之租賃年期或 十年,以較短者為準

傢俬及設備 - 四至十年

於每年結算日將需檢討資產之剩餘價值及使 用年期,並在合適之情況下作調整。

倘資產之賬面值大於其估計可收回金額,則 該資產之賬面值立即減值至其可收回金額。

### SUMMARY OF SIGNIFICANT ACCOUNTING POLICIES (continued)

#### 2.13 Property, plant and equipment (continued)

Subsequent costs are included in the asset's carrying amount or recognised as a separate asset, as appropriate, only when it is probable that future economic benefits associated with the item will flow to the Group and the cost of the item can be measured reliably. All other repairs and maintenance are expensed in the profit and loss account during the financial period in which they are incurred.

Increases in the carrying amount arising on revaluation of leasehold buildings are credited to other reserves in shareholders' equity. Decreases that offset previous increases of the same asset are charged against fair value reserves directly in equity: all other decreases are expensed in the profit and loss account. Each year the difference between depreciation based on the revalued carrying amount of the asset expensed in the profit and loss account and depreciation based on the asset's original cost is transferred from the revaluation reserve to retained earnings.

Depreciation of property, plant and equipment is calculated using the straight-line method to allocate cost or revalued amounts to their residual values over their estimated useful lives, as follows:

Leasehold buildings

- Over the remaining lease period of the land on which it is situated or 50 years, whichever is shorter

Leasehold improvements

- Over the leaseterm of the leased premises or 10 years, whichever is

Furniture and equipments - 4 to 10 years

The assets' residual values and useful lives are reviewed, and adjusted if appropriate, at each balance sheet date.

An asset's carrying amount is written down immediately to its recoverable amount if the asset's carrying amount is greater than its estimated recoverable amount.

## Notes to the Accounts

#### 2 主要會計政策概述(續)

## 2.14 無形資產

#### (a) 商譽

商譽指一項收購之成本超逾本集團分佔 所收購附屬公司/聯營公司/共同控制 實體於收購日期之可識別資產之公平值 之部分。收購附屬公司及共同控制實體 之商譽,列入無形資產。收購聯營公司 之商譽列入聯營公司之投資。商譽每年 就減值進行測試,並按成本減任何累計 減值虧損列值。出售一間實體之損益包 括與所出售實體有關之商譽之賬面值。

商譽就減值測試目的被分配至各現金產 生單位。每一該等現金產生單位由每一 主要呈報分類代表。

#### (b) 電腦軟件

所購入之電腦軟件許可按收購所產生之 成本及將軟件達致使用狀況為基準予以 資本化。此等成本於估計可使用年期內 (四年)攤銷。

與開發或維護電腦軟件程式有關之成本, 於產生時確認為開支。直接與製造可辨 認及由本集團控制之獨有軟件產品有關, 並且很可能於一年後產生超出其成本之 經濟利益之成本,乃確認為無形資產。 直接成本包括軟件開發人員之成本及於 有關雜項開支之應佔部分。

確認為無形資產之電腦軟件開發成本, 乃於其估計可使用年期內(不超過四年) 攤鉛。

#### SUMMARY OF SIGNIFICANT ACCOUNTING POLICIES (continued)

#### 2.14 Intangible assets

#### (a) Goodwill

Goodwill represents the excess of the cost of an acquisition over the fair value of the Group's share of the net identifiable assets of the acquired subsidiary/associate/jointly controlled entity at the date of acquisition. Goodwill on acquisitions of subsidiaries and jointly controlled entities is included in intangible assets. Goodwill on acquisitions of associates is included in investments in associates. Goodwill is tested annually for impairment and carried at cost less accumulated impairment losses. Gains and losses on the disposal of an entity include the carrying amount of goodwill relating to the entity sold.

Goodwill is allocated to cash-generating units for the purpose of impairment testing. Each of those cash-generating units is represented by each primary reporting segment.

#### (b) Computer software

Acquired computer software licences are capitalised on the basis of the costs incurred to acquire and bring to use the specific software. These costs are amortised over their estimated useful lives (four years).

Costs associated with developing or maintaining computer software programmes are recognised as an expense as incurred. Costs that are directly associated with the production of identifiable and unique software products controlled by the Group, and that will probably generate economic benefits exceeding costs beyond one year, are recognised as intangible assets. Direct costs include the software development employee costs and an appropriate portion of relevant overheads.

Computer software development costs recognised as intangible assets are amortised over their estimated useful lives (not exceeding four years).

## Notes to the Accounts

#### 2 主要會計政策概述(續)

#### 2.15 資產減值

具有無限期使用年期之資產毋需攤銷,但須 每年進行減值測試,及倘出現顯示賬面值可 能不能收回之事件或環境變動時須就減值進 行審閱。須作出攤銷之資產於出現其賬面值 可能不能收回之事件或環境變動時進行評估。 減值虧損按資產之賬面金額超出其回收金額 之部分確認。可收回金額為資產之公平值減 出售成本,以及使用價值兩者中之較高者。 就評估減值而言,資產乃於現金流可分開辨 識(現金產生單位)之最基本層分類。

#### 2.16 號延税項

遞延税項乃就綜合財務報表中資產及負債之 税基與賬目上彼等賬面值之間產生之暫時金 額,以負債法全數確認入賬。然而,倘遞延 税項乃來自初步確認交易(並非業務合併)資 產或負債,且交易時並不影響會計處理及應 課税溢利或虧損,則另作別論。遞延税項採 用於結算日已經或基本已經實施及預計於相 關遞延税項資產變現或遞延税項負債清償時 將適用用之税率(及法定)釐定。

遞延税項資產乃於未來將有可能產生應課税 溢利以致可動用暫時差額以作抵銷時方予確 認。

遞延税項須就投資於附屬公司、聯營公司及 共同控制實體而產生之暫時差異作出撥備, 除非暫時差異之撥回由本集團控制及該暫時 差異很可能不會在可見未來撥回。

按每一税收管轄區適用税務法例計算按利潤 須繳納的所得税,於利潤產生期內確認為支 出。結轉所得税虧損的税務影響於該等虧損 可用於抵銷日後應課税利潤時確認為資產。

與備供銷售之投資及現金流量對沖之公平值 重新計量相關之遞延税項,亦直接在權益中 扣除或計入權益,其後連同遞延損益在損益 表中確認。

#### SUMMARY OF SIGNIFICANT ACCOUNTING POLICIES (continued)

#### 2.15 Impairment of assets

Assets that have an indefinite useful life are not subject to amortisation, but are tested annually for impairment and are reviewed for impairment whenever events or changes in circumstances indicate that the carrying amount may not be recoverable. Assets that are subject to amortisation are reviewed for impairment whenever events or changes in circumstances indicate that the carrying amount may not be recoverable. An impairment loss is recognised for the amount by which the asset's carrying amount exceeds its recoverable amount. The recoverable amount is the higher of an asset's fair value less costs to sell and value in use. For the purposes of assessing impairment, assets are grouped at the lowest levels for which there are separately identifiable cash flows (cash-generating units).

#### 2.16 Deferred income tax

Deferred income tax is provided in full, using the liability method, on temporary differences arising between the tax bases of assets and liabilities and their carrying amounts in the consolidated financial statements. However, if the deferred income tax arises from initial recognition of an asset or liability in a transaction other than a business combination that at the time of the transaction affects neither accounting nor taxable profit nor loss, it is not accounted for. Deferred income tax is determined using tax rates (and laws) that have been enacted or substantially enacted by the balance sheet date and are expected to apply when the related deferred income tax asset is realised or the deferred income tax liability is settled.

Deferred income tax assets are recognised to the extent that it is probable that future taxable profit will be available against which the temporary differences can be utilised.

Deferred income tax is provided on temporary differences arising on investments in subsidiaries, associates and jointly controlled entities, except where the timing of the reversal of the temporary difference is controlled by the Group and it is probable that the temporary difference will not reverse in the foreseeable future.

Income tax payable on profits, based on the applicable tax law in each jurisdiction, is recognised as an expense in the period in which profits arise. The tax effects of income tax losses available for carry forward are recognised as an asset when it is probable that future taxable profits will be available against which these losses can be utilised.

Deferred tax related to fair value re-measurement of available-forsale investments and cash flow hedges, which are charged or credited directly to equity, is also credited or charged directly to equity and is subsequently recognised in the profit and loss account together with the deferred gain or loss.

## Notes to the Accounts

#### 2 主要會計政策概述(續)

#### 2.17 僱員福利

#### (a) 僱員假期

僱員應享有之年假及長期服務假期會於 確立時確認。根據僱員截至結算日已提 供的服務而估算的未享用年假及長期服 務假期已作撥備。

#### (b) 退休金責任

本集團根據職業退休計劃條例及強制性 公積金計劃條例為合資格及選擇參與之 集團員工提供定額供款退休金計劃。職 以入(定義見強制性公積金計劃條例) 計算。該等供款會於產生時列作支出。 本集團前任員工在可全數取得僱主供款 前離開而被沒收之供款。上述計劃之 產乃由獨立管理之基金持有,與本集團 之資產分開管理。

#### 2.18 撥 備

倘本集團因過往事件而產生現時法律或推定責任:可能須就解除責任而導致經濟資源流出之可能性高於不會導致經濟流出之可能性:及可就責任之款額作出可靠估計時,則需確認重組成本及法律索償之撥備。重組撥備包括租約終止罰則及僱員終止付款。未來經營虧損不會確認撥備。

倘有多項相似之責任時,解除該等責任所需 導致流出之可能性按責任之類別從整體予以 釐定。即使在同一類別責任內任何一項目導 致流出之可能性可能會很小,亦需就此確認 撥備。

#### 2.19 經營租賃

擁有權的絕大部分風險及回報皆由出租公司 承擔的租約歸類為經營租賃。租約款項在扣 除自出租公司收取之任何獎勵金後,於租約 期內以直線法在損益表中支銷。本集團於租 賃土地及土地使用權之權益亦計作經營租賃。

# 2 SUMMARY OF SIGNIFICANT ACCOUNTING POLICIES (continued)

#### 2.17 Employee benefits

#### (a) Employee leave entitlements

Employee entitlements to annual leave and long service leave are recognised when they accrue to employees. An accrual is made for the estimated liability for annual leave and long-service leave as a result of services rendered by employees up to the balance sheet date.

#### (b) Pension obligations

The Group operates a defined contribution retirement scheme under the Occupational Retirement Schemes Ordinance (the "ORSO Scheme") and another defined contribution retirement scheme under the Mandatory Provident Fund Schemes Ordinance (the "MPF Scheme") for those employees of the Group who are eligible and have elected to participate in the schemes. The Group's contributions to the ORSO Scheme are made based on a percentage of the eligible employees' basic salaries and those made to the MPF Scheme are made based on a percentage of the eligible employees' relevant income as defined in the MPF Scheme. These contributions are expensed as incurred and are reduced by contributions forfeited by those employees of the Group who leave the schemes prior to vesting fully in the contributions. The assets of the schemes are held separately from those of the Group in independently administered funds.

#### 2.18 Provisions

Provisions for restructuring costs and legal claims are recognised when: the Group has a present legal or constructive obligation as a result of past events; it is more likely than not that an outflow of resources will be required to settle the obligation; and the amount has been reliably estimated. Restructuring provisions comprise lease termination penalties and employee termination payments. Provisions are not recognised for future operating losses.

Where there are a number of similar obligations, the likelihood that an outflow will be required in settlement is determined by considering the class of obligations as a whole. A provision is recognised even if the likelihood of an outflow with respect to any one item included in the same class of obligations may be small.

#### 2.19 Operating leases

Leases in which a significant portion of the risks and rewards of ownership are retained by the lessor are classified as operating leases. Payments made under operating leases (net of any incentives received from the lessor) are expensed in the profit and loss account on a straight-line basis over the period of the lease. The Group's interests in leasehold land and land use rights are also accounted as operating leases.

## Notes to the Accounts

#### 2 主要會計政策概述(續)

#### 2.19 經營租賃(續)

根據經營租賃,倘本集團為出租人時,訂約 出租之資產在資產負債表列為物業及設備。 該等資產按相類之自有物業及設備之基準, 於其預計使用年期內折舊。租金收入扣除給 予承租公司之任何獎勵後以直線法於租約期 限內確認。

#### 2.20 現金及等同現金項目

就現金流量表而言,現金及等同現金項目包 括於購入時起計三個月內到期的結餘,包括 現金、銀行同業及其他金融機構之結存、庫 券、其他合資格票據及存款證。

#### 財務風險管理 3

#### 3.1 採用金融工具策略

根據其性質,本集團之業務主要與使用金融 工具(包括衍生工具)有關。本集團按定息或 浮息及不同年期接受客戶存款,以及透過將 資金投資於高質素之資產優化息差收入。本 集團尋求透過整合短期資金及按較高利率借 出年期較長之款項增加此等息差收入,同時 在過程中維持足夠流動資金應付可能須付之 所有索償。

集團亦透過向多家不同信貸級別之商業及零 售借款人貸款,以獲取減除撥備後較高之息 差,藉此提高息差收入。此等活動風險不只 牽涉資產負債表內之貸款及墊款。本集團亦 訂立擔保及其他承擔,例如信用證及其他債

本集團亦通過持有場外工具之倉盤買賣金融 工具,藉貨幣、利率及證券價格之短期波動 以賺取利潤。董事會就所買賣之產品制定交 易限額。

#### (a) 公平值對沖

本集團亦透過利率及交叉貨幣利率掉期, 對沖其定息資產之部分現有港元及外幣 利率風險。此等掉期於二零零五年十二 月三十一日之公平淨值為23,000,000港 元。

(b) 現金流對沖 年內並無進行該等交易。

#### SUMMARY OF SIGNIFICANT ACCOUNTING POLICIES (continued)

#### 2.19 Operating leases (continued)

Where the Group is a lessor under operating leases, assets leased out are included in property, plant and equipment in the balance sheet. They are depreciated over their expected useful lives on a basis consistent with similar owned property, plant and equipment. Rental income (net of any incentives given to lessees) is recognised on a straight-line basis over the lease term.

#### 2.20 Cash and cash equivalents

For the purposes of the cash flow statement, cash and cash equivalents comprise balances with less than three months' maturity from the date of acquisition, including: cash, balances with banks and other financial institutions, treasury bills, other eligible bills and certificates of deposit.

#### 3 FINANCIAL RISK MANAGEMENT

#### 3.1 Strategy in using financial instruments

By their nature, the Group's activities are principally related to the use of financial instruments including derivatives. The Group accepts deposits from customers at both fixed and floating rates, and for various periods, and seeks to optimise the interest margins by investing these funds in high-quality assets. The Group seeks to increase these margins generally by consolidating short-term funds and lending for longer periods at higher rates, while maintaining sufficient liquidity in the process to meet all claims that might fall due

The Group also seeks to raise its interest margins, net of allowances, through lending to commercial and retail borrowers with a range of credit standing. Such exposures involve not just on-balance sheet loans and advances; the Group also enters into guarantees and other commitments such as letters of credit and performance, and other bonds.

The Group also trades in financial instruments by taking positions in over-the-counter instruments to take advantage of short-term market movements in currencies, interest rates and securities prices. The Board places trading limits on the level of exposure for trading products.

#### (a) Fair value hedges

The Group hedges part of the existing Hong Kong dollar and foreign currency interest rate risk in its fixed rate assets by means of interest rate and cross-currency interest rate swaps. The net fair value of these swaps at 31 December 2005 was HK\$23 million.

#### (b) Cash flow hedges

There were no such transactions during the year.

## Notes to the Accounts

#### 3 財務風險管理(續)

#### 3.2 信貸風險

本集團承擔信貸風險,該等風險指交易對手 方於到期時未能償還全部欠款。本集團就於 結算日已產生之虧損提撥減值撥備。經濟或 特定行業類別之健全程度,可導致有別於結 算日已計提撥備之虧損。因此,管理層審慎 管理其信貸風險。

本集團透過就某一貸款人或一組貸款人,以 及就特定地區及行業類別設定接納之限額。 本集團定期及持續監察風險,每年甚至更頻 密進行檢討。董事會成員每季度審閱按產品、 行業及國家設定之信貸風險限額。

本集團透過定期分析貸款人及潛在貸款人履行償還利息及資本之責任之能力,以及透過於需要時修改此等限額,藉以管理信貸風險。此外亦部分透過獲取抵押品和公司及個人擔保管理信貸風險,雖然大部分公司及個人借貸現時並無提供該等抵押品。

#### (a) 衍生工具

本集團對未平倉衍生合約金額嚴格控制。 於任何時間,承受信貸風險之金額以 利於本集團之工具(即公平值為正數, 該等資產)現行公平價值十分有限,, 或用以表達未償還工具之數量之名, 或用以表達未償還工具之數量之名, 金額的借貸限度之一部分進行管理, 金額的借貸配險作為整體與交易對手一 金額的借貸配險並不是經常獲得抵押 時工具之信貸風險並不是經常獲得抵押 出或其他抵押,惟本集團要求對手方提 供保證按金之情況除外。

#### 3 FINANCIAL RISK MANAGEMENT (continued)

#### 3.2 Credit risk

The Group takes on exposure to credit risk, which is the risk that a counterparty will become be unable to pay amounts in full when due. Impairment allowances are made for losses that have been incurred at the balance sheet date. Significant changes in the economy, or in the health of a particular industry segment, could result in losses that are different from those provided for at the balance sheet date. Management therefore carefully manages its exposure to credit risk.

The Group structures the levels of credit risk it undertakes by placing limits on the amount of risk accepted in relation to one borrower, or groups of borrowers, and to geographical and industry segments. Such risks are monitored on a revolving basis and subject to an annual or more frequent review. Limits on the level of credit risk by product, industry sector and by country are reviewed quarterly by members of the Board of Directors.

Exposure to credit risk is managed through regular analysis of the ability of borrowers and potential borrowers to meet interest and capital repayment obligations and by changing these lending limits where appropriate. Exposure to credit risk is also managed in part by obtaining collateral and corporate and personal guarantees, although for a significant portion of corporate and personal lending, no such collateral can be obtained.

#### (a) Derivatives

The Group maintains strict control limits on open derivative positions. At any one time, the amount subject to credit risk is limited to the current fair value of instruments that are favourable to the Group (ie, assets where their fair values are positive), which in relation to derivatives is only a small fraction of the contract, or notional values used to express the volume of instruments outstanding. This credit risk exposure is managed as part of the overall lending limits with counterparties on nominal amounts. Collateral or other security is not usually obtained for credit risk exposures on these instruments, except where the Group requires margin deposits from counterparties.

## Notes to the Accounts

#### 財務風險管理(續) 3

#### 3.2 信貸風險(續)

#### (b) 總淨額結算安排

本集團與進行大量交易的交易對方訂立 總淨額結算安排,藉此進一步減少信貸 風險。總淨額結算安排不一定會導致資 產負債表上資產及債務的對消,原因是 交易通常按總額結算。然而,有關之信 貸風險會借著總淨額結算安排而降低, 於拖欠發生時交易對方所有借貸將被停 I 及按淨額結算。

#### (c) 信貸承諾

該等工具之主要目的是確保資金足夠供 應給客戶在有需要應付其債務時提取。 擔保及備用信用證乃不撤回的保證,表 示本集團將會在客戶未能向第三方履行 責任時作出償付。該等工具帶有與貸款 相同之信貸風險。文件及商業信用證為 本集團書面承諾代表客戶授權第三方按 訂明之條款及條件向本集團提取某一訂 明金額之款項,乃以相關之付運貨物作 為抵押,因此較直接借貸之風險為低。

發出信貸之承諾代表以貸款、擔保書及 信用證等形式確認已批核信貸之未動用 部分。有關所發出信貸承擔之信貸風險, 本集團所承擔之潛在損失風險相當於未 動用承諾之總額。然而,實際需償付之 金額應低於未動用承諾的總金額。因其 須視乎客戶之特定信貸水平而定。本集 團會控制信貸承諾之到期年期,因較長 年期之承諾一般較短期承諾存在較大程 度的信貸風險。

#### 3.3 綜合資產、負債、資產負債表外項目之 地區集中情況

本集團九成以上之經營收入、除稅前溢利、 資產總值、負債總額、或然負債及承諾來自 香港或以計入香港之業務。

#### FINANCIAL RISK MANAGEMENT (continued)

#### 3.2 Credit risk (continued)

#### (b) Master netting arrangements

The Group further restricts its exposure to credit losses by entering into master netting arrangements with counterparties with which it undertakes a significant volume of transactions. Master netting arrangements do not generally result in an offset of balance sheet assets and liabilities, as transactions are usually settled on a gross basis. However, the credit risk is reduced by a master netting arrangement to the extent that if an event of default occurs, all amounts with the counterparty are terminated and settled on a net basis.

#### (c) Credit-related commitments

The primary purpose of these instruments is to ensure that funds are available to a customer to settle his obligations as required. Guarantees and standby letters of credit – which represent irrevocable assurances that the Group will make payments in the event that a customer cannot meet its obligations to third parties - carry the same credit risk as loans. Documentary and commercial letters of credit – which are written undertakings by the Group on behalf of a customer authorising a third party to draw drafts on the Group up to a stipulated amount under specific terms and conditions – are collateralised by the underlying shipments of goods to which they relate and therefore carry less risk than a direct lending.

Commitments to extend credit represent unused portions of authorisations to extend credit in the form of loans, guarantees or letters of credit. With respect to credit risk on commitments to extend credit, the Group is potentially exposed to loss in an amount equal to the total unused commitments. However, the likely amount of loss is less than the total unused commitments, as most commitments to extend credit are contingent upon customers maintaining specific credit standards. The Group monitors the term to maturity of credit commitments because longer-term commitments generally have a greater degree of credit risk than shorter-term commitments

#### 3.3 Geographical concentrations of consolidated assets, liabilities and off-balance sheet items

Over 90% of the Group's operating income, profit before taxation, total assets, total liabilities, contingent liabilities and commitments arise from or are booked in Hong Kong.

## Notes to the Accounts

#### 財務風險管理(續) 3

#### 3.4 市場風險

本集團承擔市場風險。市場風險來自利率及 貨幣產品之未平倉倉盤。本集團根據多項市 場狀況之假設,採用公認之方法評估其持有 倉盤之市場風險和潛在損失。董事會設定就 風險價值可接受之水平,並每日進行監察。

產品倉盤限額限定本集團可承擔之貨幣、債 務及其他金融工具之最高風險。DV01(「一個 基點收益率變動導致之價值變動」)計算債券 組合價值對市場收益率變動之敏感度。此等 限額由獨立部分負責每日進行監察。

#### 3.5 貨幣風險

本集團因現行外幣市場匯率波動對其財務狀 况及現金流之影響而承擔風險。董事會設定 淨未平倉倉盤限額,並每日進行監察。下表 概列本集團於十二月三十一日之外匯匯率風 險。表內所載為本集團按賬面值列值之資產 與負債,並按貨幣種類分類。與資產負債表 外項目之間之差別為外幣衍生金融工具(主要 用以減低本集團之貨幣波動風險) 之名義金額 與其公平值之間之差別。

#### FINANCIAL RISK MANAGEMENT (continued)

#### 3.4 Market risk

The Group takes on exposure to market risks. Market risks arise from open positions in interest rate and currency products. The Group applies generally accepted methodologies to estimate the market risk of positions held and the potential losses, based upon a number of assumptions for various changes in market conditions. The Board sets limits on the value of risk that may be accepted, which is monitored on a daily basis.

Product position limit specifies the maximum exposures of currencies, debts and other financial instruments which the group can take on. DV01 ("Dollar value change from one basis point change in yield") measures the sensitivity of the bond portfolio value to changes in market yield. These limits are monitored daily by an independent department.

#### 3.5 Currency risk

The Group takes on exposure to effects of fluctuations in the prevailing foreign currency exchange rates on its financial position and cash flows. The net open position limits set by the Board are monitored daily. The table below summarises the Group's exposure to foreign currency exchange rate risk at 31 December. Included in the table are the Group's assets and liabilities at carrying amounts, categorised by currency. The off-balance sheet gap represents the difference between the notional amounts of foreign currency derivative financial instruments, which are principally used to reduce the Group's exposure to currency movements, and their fair values.

## 財務風險管理(續)

## 3 FINANCIAL RISK MANAGEMENT (continued)

#### 3.5 貨幣風險(續)

本集團	The Group	港元 HK\$	美元 US\$	其他 Other	總計 Total
於二零零五年	At 31 December	千港元	千港元	千港元	千港元
十二月三十一日	2005	HK\$'000	HK\$'000	HK\$'000	HK\$'000
 資產	Assets				
現金及短期資金	Cash and short-term funds	3,277,172	19,097,174	2,942,892	25,317,238
在銀行及其他金融 機構之存款及	Placements with and advances to banks and other financial				
貸款	institutions	8,537	2,051,166	409,942	2,469,645
商業票據	Trade bills	45,203	1,816,527	130,650	1,992,380
持作買賣用途之證券	Trading securities	247	_	-	247
衍生金融工具	Derivative financial instruments	41,496	3,224	-	44,720
以公平價值經損益表	Financial assets at fair value				
入賬證券	through profit or loss	196,657	1,304,484	188,869	1,690,010
客戶貸款	Loans and advances to	F2 020 C01	10 074 007	2.049.165	CO 150 CC2
備供銷售投資	customers Available-for-sale investments	53,829,601 2,161,984	12,274,897 6,981,508	2,048,165 994,319	68,152,663 10,137,811
持至到期投資	Held-to-maturity investments	1,363,985	1,397,653	319,861	3,081,499
於聯營公司之投資	Investment in an associate	28,484	1,397,033	319,801	28,484
無形資產	Intangible assets	1,080,854	_	_	1,080,854
物業及設備	Property, plant and equipment	124,548	86,763	31	211,342
租賃土地	Leasehold land and land use	12-1,0-10	00,700	01	211,072
權益	rights	91,704	_	_	91,704
其他資產	Other assets	507,955	382,474	210,297	1,100,726
資產總額	Total assets	62,758,427	45,395,870	7,245,026	115,399,323
負債	Liabilities				
銀行同業及其他金融	Deposits from banks and other				
機構之存款及結餘	financial institutions	7,126,767	17,959,462	9,155	25,095,384
衍生金融工具	Derivative financial instruments	65,571	87,987	4,244	157,802
客戶存款	Deposits from customers	31,683,163	24,181,331	5,125,654	60,990,148
已發行存款證	Certificates of deposit issued	4,563,639	4,787,666	-	9,351,305
已發行債券	Debt securities in issue	-	2,978,615	-	2,978,615
其他負債,包括	Other liabilities, including				
即期及遞延税項	current and deferred income				
	tax liabilities	899,636	574,134	143,670	1,617,440
負債總額	Total liabilities	44,338,776	50,569,195	5,282,723	100,190,694
資產負債表內持倉淨額	Net on-balance sheet position	18,419,651	(5,173,325)	1,962,303	15,208,629
資產負債表外名義 持倉淨額	Off-balance sheet net notional position	(695,000)	524,000	171,000	-
信貸承擔	Credit commitments	21,829,267	5,484,742	805,280	28,119,289

## 財務風險管理(續)

## 3 FINANCIAL RISK MANAGEMENT (continued)

#### 3.5 貨幣風險(續)

本集團	The Group	港元 HK\$	美元 US\$	其他 Other	總計 Total
於二零零四年 十二月三十一日	At 31 December 2004	千港元 HK\$'000	千港元 HK\$'000	千港元 HK\$'000	千港元 HK\$'000
資產	Assets				
現金及短期資金 在銀行及其他 金融機構之	Cash and short-term funds Placements with and advances to banks and other financial	1,679,339	8,754,404	3,412,162	13,845,905
存款及貸款	institutions	353,538	4,991,037	467,098	5,811,673
商業票據	Trade bills	64,492	1,495,916	298,838	1,859,246
非持作買賣用途之證券 客戶貸款	Non-trading securities Loans and advances to	1,441,250	660,513	614,318	2,716,081
	customers	48,730,825	8,492,254	2,277,899	59,500,978
持至到期投資	Held-to-maturity investments	2,869,548	7,928,406	2,249,088	13,047,042
於聯營公司之投資	Investment in an associate	28,332	_	_	28,332
無形資產	Intangible assets	620,198	58	377,798	998,054
物業及設備	Property, plant and equipment	229,099	_	-	229,099
租賃土地權益	Leasehold land and land use rights	93,029	_	_	93,029
其他資產,包括 遞延税項資產	Other assets, including deferred income tax assets	480,156	452,697	281,358	1,214,211
資產總額	Total assets	56,589,806	32,775,285	9,978,559	99,343,650
負債	Liabilities				
銀行同業及其他金融	Deposits from banks and other	4 410 000	10 000 077	100.001	17.500.077
機構之存款及結餘	financial institutions	4,410,869	13,003,377	106,031	17,520,277
客戶存款	Deposits from customers	27,187,858	23,487,800	5,382,511	56,058,169
已發行存款證	Certificates of deposit issued  Debt securities in issue	2,620,672	4,724,688	_	7,345,360
已發行債券		- 	3,095,423	-	3,095,423
其他負債 	Other liabilities	51,197	472,589	910,988	1,434,774
負債總額	Total liabilities	34,270,596	44,783,877	6,399,530	85,454,003
 資產負債表內持倉淨額	Net on-balance sheet position	22,319,210	(12,008,592)	3,579,029	13,889,647
資產負債表外名義 持倉淨額	Off-balance sheet net notional position	(64,000)	(11,000)	75,000	
信貸承擔	Credit commitments	22,573,529	4,589,104	697,943	27,860,576

## 財務風險管理(續)

## 3 FINANCIAL RISK MANAGEMENT (continued)

#### 3.5 貨幣風險(續)

本銀行	The Bank	港元 HK\$	美元 US\$	其他 Other	總計 Total
於二零零五年 十二月三十一日	At 31 December 2005	千港元 HK\$'000	千港元 HK\$'000	千港元 HK\$'000	千港元 HK\$'000
<b>資產</b>	Assets	2 167 424	10.005.004	0.005.676	04.000.044
現金及短期資金 在銀行及其他 金融機構之	Cash and short-term funds Placements with and advances to banks and other financial	3,167,434	18,835,834	2,885,676	24,888,944
存款及貸款	institutions	8,537	2,051,166	409,942	2,469,645
商業票據	Trade bills	45,203	1,816,527	130,650	1,992,380
持作買賣用途證券	Trading securities	247	-	-	247
衍生金融工具	Derivative financial instruments	41,496	3,224	-	44,720
以公平價值經損益表	Financial assets at fair value				
入賬證券 客戶貸款	through profit or loss  Loans and advances to	196,657	1,304,484	188,869	1,690,010
	customers	53,759,714	11,287,410	2,048,165	67,095,289
備供銷售投資	Available-for-sale investments	2,161,229	6,981,508	994,319	10,137,056
持至到期投資	Held-to-maturity investments	1,365,254	1,397,653	319,861	3,082,768
於聯營公司之投資	Investment in an associate	14,508	_	_	14,508
於附屬公司之投資	Investment in subsidiaries	3,318,639	_	_	3,318,639
無形資產	Intangible assets	756,722	_	_	756,722
物業及設備	Property, plant and equipment	124,547	_	_	124,547
租賃土地權益	Leasehold land and land use	,-			, -
	rights	91,704	-	-	91,704
其他資產	Other assets	516,755	381,712	204,260	1,102,727
資產總額	Total assets	65,568,646	44,059,518	7,181,742	116,809,906
負債	Liabilities				
銀行同業及其他金融	Deposits from banks and other				
機構之存款及結餘	financial institutions	7,136,179	17,184,320	9,155	24,329,654
衍生金融工具	Derivative financial instruments	65,571	87,987	4,244	157,802
客戶存款	Deposits from customers	31,716,675	27,156,041	7,602,745	66,475,461
已發行存款證	Certificates of deposit issued	4,563,639	4,787,666	-	9,351,305
其他負債,包括	Other liabilities, including				
即期及遞延税項負債	current and deferred income				
	tax liabilities	886,736	574,586	144,986	1,606,308
 負債總額	Total liabilities	44,368,800	49,790,600	7,761,130	101,920,530
 資產負債表內持倉淨額	Net on-balance sheet position	21,199,846	(5,731,082)	(579,388)	14,889,376
資產負債表外名義 持倉淨額	Off-balance sheet net notional Position	2,390,000	8,000	(2,398,000)	-
 信貸承擔	Credit commitments	21,767,553	5,387,746	805,280	27,960,579

## 財務風險管理(續)

## FINANCIAL RISK MANAGEMENT (continued)

#### 3.5 貨幣風險(續)

	本銀行 於二零零四年	The Bank At 31 December	港元 HK\$ 千港元	美元 US\$ 千港元	其他 Other 千港元	總計 Total 千港元
	於 <u>□◆◆四</u> 井 十二月三十一日	2004	ー/色/L HK\$'000	ー/配儿 HK\$'000	ー/色/1 HK\$'000	一たし HK\$'000
		Assets				
	現金及短期資金	Cash and short-term funds	1,333,551	8,626,037	2,357,529	12,317,117
1	在銀行及其他 金融機構之	Placements with and advances to banks and other financial				
	存款及貸款	institutions	353,538	4,991,037	467,098	5,811,673
R	商業票據	Trade bills	44,603	847,536	168,666	1,060,805
	非持作買賣用途之證券	Non-trading securities	1,437,456	660,513	614,315	2,712,284
	客戶貸款	Loans and advances to customers	35,400,186	7,129,944	2,019,070	44,549,200
‡	持至到期投資	Held-to-maturity investments	2,601,178	7,928,406	639,672	11,169,256
È	於聯營公司之投資	Investment in an associate	14,508	_	_	14,508
Ė	於附屬公司之投資	Investment in subsidiaries	2,711,204	-	=	2,711,204
	無形資產	Intangible assets	711,360	_	=	711,360
	物業及設備	Property, plant and equipment	208,273	_	_	208,273
<b></b>	租賃土地權益	Leasehold land and land use				
		rights	93,029	_	=	93,029
]	其他資產,包括	Other assets, including deferred				
	遞延税項資產	income tax assets	390,409	431,314	33,676	855,399
Ì	資產總額	Total assets	45,299,295	30,614,787	6,300,026	82,214,108
	 負債	Liabilities				
Í	銀行同業及其他金融	Deposits from banks and other				
	機構之存款及結餘	financial institutions	3,239,922	13,069,149	158,966	16,468,037
	客戶存款	Deposits from customers	17,149,439	19,344,664	2,142,354	38,636,457
	已發行存款證	Certificates of deposit issued	2,620,672	7,412,815	2,687,492	12,720,979
	其他負債	Other liabilities	483,660	360,009	205,746	1,049,415
<u></u>	負債總額	Total liabilities	23,493,693	40,186,637	5,194,558	68,874,888
	資產負債表內持倉淨額	Net on-balance sheet position	21,805,602	(9,571,850)	1,105,468	13,339,220
<u> </u>	資產負債表外名義 持倉淨額	Off-balance sheet net notional Position	2,594,000	(13,000)	(2,581,000)	
1	信貸承擔	Credit commitments	11,859,493	3,268,164	199,866	15,327,523

## Notes to the Accounts

#### 3 財務風險管理(續)

#### 3.6 利率風險

利率風險乃指金融工具之未來現金流量將隨 著市場利率改變而波動的風險及金融工具之 價值將隨著市場利率改變而波動的風險。現 行市場利率水平的波動會造成本集團的公平 價值利率風險及現金流量利率風險。由於利 率變動,息差可能會增加,減少或引致虧損。 董事會設定息率重定之錯配限額,並每日對 該限額進行監控。

下表概述本集團所面臨之利率風險,並按賬 面值列示本集團之資產及負債,而資產及負 債則按重定息日或到期日(以較早者為準)分 類。

#### FINANCIAL RISK MANAGEMENT (continued)

#### 3.6 Interest rate risk

Interest rate risk is the risk that the future cash flows of a financial instrument will fluctuate because of changes in market interest rates and the risk that the value of a financial instrument will fluctuate because of changes in market interest rates. The Group takes on exposure to the effects of fluctuations in the prevailing levels of market interest rates on both its fair value and cash flow risks. Interest margins may increase, decrease or create losses. The Board sets limits on the level of mismatch of interest rate repricing which is monitored daily.

The table below summarises the Group's exposure to interest rate risks. Included in the table are the Group's assets and liabilities at carrying amounts, categorised by the earlier of contractual repricing or maturity dates.

## 3 財務風險管理(續)

## 3 FINANCIAL RISK MANAGEMENT (continued)

#### 3.6 利率風險(續)

本集團	The Group	一個月內 Up to	一至三個月 1-3	三至十二個月 <b>3-12</b>	一至五年 1-5	五年以上 <b>O</b> ver	不計息 Non-Interest	總計
		1 month	months	months	years	5 years	Bearing	Total
於二零零五年	At 31 December	千港元	千港元	千港元	千港元	- 千港元	<b>千港元</b>	千港元
十二月三十一日	2005	HK\$'000	HK\$'000	HK\$'000	HK\$'000	HK\$'000	HK\$'000	HK\$'000
資產	Assets							
現金及短期資金	Cash and short-term							
+ AP <= T ++ //L	funds	24,420,836	-	-	-	-	896,402	25,317,238
在銀行及其他金融機構之	Placements with and advances to banks							
<sub>- 本 概 機 伸 之</sub> 存款 及 貸 款	and other financial							
	institutions	_	426,176	1,938,775	104,694	_	_	2,469,645
商業票據	Trade bills	671,081	1,023,082	237,750	· -	_	60,467	1,992,380
持作買賣用途證券	Trading securities	-	149	-	98	-	-	247
衍生金融工具	Derivative financial							
以為亚海体屬	instruments	-	-	-	-	-	44,720	44,720
以公平價值經 損益表入賬之	Financial assets at fair							
證券	value through profit or loss	_	_	384,613	693,252	612,145	_	1,690,010
客戶貸款	Loans and advances			304,013	050,252	012,140		1,030,010
	to customers	47,751,596	14,371,376	5,512,470	277,929	239,292	-	68,152,663
備供銷售投資	Available-for-sale							
	investments	1,245,468	1,838,354	1,259,716	4,100,031	1,174,204	520,038	10,137,811
持至到期投資	Held-to-maturity	1 107 647	1 105 200	240.267	200 217			2 001 400
其他資產	investments Other assets	1,187,647 45,538	1,185,368	348,267	360,217	_	2,467,572	3,081,499 2,513,110
	01101 033013	73,330					2,407,372	2,313,110
資產總額	Total assets	75,322,166	18,844,505	9,681,591	5,536,221	2,025,641	3,989,199	115,399,323
負債	Liabilities							
	機 Deposits from banks							
構之存款及結餘	and other financial institutions	7,426,182	8,614,106	8,530,610			524,486	25,095,384
衍生金融工具	Derivative financial	7,420,102	0,014,100	0,550,610	-	-	324,400	25,095,364
N1 T T W T / \	instruments	_	_	_	_	_	157,802	157,802
客戶存款	Deposits from						,	•
	customers	41,234,602	14,967,637	1,951,454	37,344	10,082	2,789,029	60,990,148
已發行存款證	Certificates of deposit							
口或仁住 半	issued	249,987	1,164,493	5,410,188	2,526,637	-	-	9,351,305
已發行債券 其他負債	Debt securities in issue Other liabilities	- 85,911	2,978,615		_	_	- 1,531,529	2,978,615 1,617,440
				15.000.050				
負債總額	Total liabilities	48,996,682	27,724,851	15,892,252	2,563,981	10,082	5,002,846	100,190,694
利率敏感度	Total interest sensitivity	06 205 404	(0.000.046)	(6.010.661)	0.070.040	0.015.550		
缺口總額 ——————	gap	26,325,484	(8,880,346)	(6,210,661)	2,972,240	2,015,559	_	

## 財務風險管理(續)

## 3 FINANCIAL RISK MANAGEMENT (continued)

#### 3.6 利率風險(續)

本集團 於二零零四年 十二月三十一日	The Group  At 31 December 2004	一個月內 Up to 1 month 千港元 HK\$'000	一至三個月 1-3 months 千港元 HK\$'000	三至十二個月 3-12 months 千港元 HK\$'000	一至五年 1-5 years 千港元 HK\$'000	五年以上 Over 5 years 千港元 HK\$'000	不計息 Non-Interest Bearing 千港元 HK\$'000	總計 Total 千港元 HK\$'000
	Assets							
現金及短期資金	Cash and short-term							
在銀行及其他 金融機構之 存款及貸款	funds Placements with and advances to banks and other financial	12,423,660	-	-	-	-	1,422,245	13,845,905
	institutions	-	2,488,390	3,070,623	251,621	-	1,039	5,811,673
商業票據 非持作買賣	Trade bills Non-trading	678,834	845,708	182,291	2,465	-	149,948	1,859,246
用途之證券 客戶貸款	securities Loans and advances	125,004	726,381	31,358	929,105	398,249	505,984	2,716,081
持至到期投資	to customers	42,230,484	12,844,532	3,773,946	183,829	468,187	-	59,500,978
付王判别仅其	Held-to-maturity investments	1,933,095	2,216,989	1,290,258	5,228,184	2,378,516	-	13,047,042
其他資產	Other assets	45,736	=	=	=	=	2,516,989	2,562,725
資產總額	Total assets	57,436,813	19,122,000	8,348,476	6,595,204	3,244,952	4,596,205	99,343,650
負債	Liabilities							
銀行同業及其他金融 機構之存款	Deposits from banks and other financial							
	institutions	4,343,845	5,782,623	6,343,876	=	=	1,049,933	17,520,277
客戶存款	Deposits from	22.050.400	17 607 600	1 504 116	440.014	10 100	2 170 004	FC 0F0 1C0
已發行存款證	customers Certificates of	33,250,460	17,637,609	1,534,116	449,214	10,106	3,176,664	56,058,169
	deposit issued	274,944	1,099,845	5,163,818	806,753	_	_	7,345,360
已發行債券	Debt securities in issue	-	3,095,423	_	-	-	-	3,095,423
其他負債	Other liabilities	51,688	_	_	_	-	1,383,086	1,434,774
負債總額	Total liabilities	37,920,937	27,615,500	13,041,810	1,255,967	10,106	5,609,683	85,454,003
利率敏感度缺口 總額	Total interest sensitivity gap	19,515,876	(8,493,500)	(4,693,334)	5,339,237	3,234,846	_	

## 3 財務風險管理(續)

## 3 FINANCIAL RISK MANAGEMENT (continued)

#### 3.6 利率風險(續)

本銀行	The Bank	一個月內 Up to 1 month	一至三個月 1-3 months	三至十二個月 3-12 months	一至五年 1-5 years	五年以上 Over 5 years	不計息 Non-Interest Bearing	總計 Total
於二零零五年 十二月三十一日	At 31 December 2005	千港元 HK\$'000	千港元 HK\$'000	千港元 HK\$'000	千港元 HK\$'000	千港元 HK\$'000	千港元 HK\$'000	千港元 HK\$'000
資產 現金及短期資金 在銀行及其他 金融機構之	Assets Cash and short-term funds Placements with and advances to banks	24,057,156	-	-	-	-	831,788	24,888,944
存款及貸款 商業票據 持作買賣用途之證券	and other financial institutions Trade bills Trading securities	- 671,081 -	426,176 1,023,082 149	1,938,775 237,750 -	104,694 - 98	- - -	- 60,467 -	2,469,645 1,992,380 247
衍生金融工具 以公平價值經 損益表入賬	Derivative financial instruments Financial assets at fair value through profit	-	-	-	-	-	44,720	44,720
證券 客戶貸款	or loss  Loans and advances  to customers	47,597,089	13,893,182	384,613 5,087,797	693,252 277,929	612,145	-	1,690,010 67,095,289
備供銷售投資	Available-for-sale investments	1,245,468	1,838,354	1,259,716	4,100,031	1,174,204	519,283	10,137,056
持至到期投資 其他資產	Held-to-maturity investments Other assets	1,187,647 45,538	1,185,368 -	348,267 -	360,217 -	- -	1,269 5,363,309	3,082,768 5,408,847
計息資產總額	Total interest bearing assets	74,803,979	18,366,311	9,256,918	5,536,221	2,025,641	6,820,836	116,809,906
<b>負債</b> 銀行同業及其他金融 機構之存款及結餘	Liabilities Deposits from banks and other financial institutions	7,426,182	8,623,106	7,755,100	_	_	525,266	24,329,654
衍生金融工具	Derivative financial instruments	-	-	-	-	-	157,802	157,802
客戶存款 已發行存款證	Deposits from customers Certificates of deposit	41,232,017	20,467,137	1,951,454	37,344	10,082	2,777,427	66,475,461
其他負債	issued Other liabilities	249,987 85,911	1,164,493 -	5,410,188 -	2,526,637 -	-	- 1,520,397	9,351,305 1,606,308
計息負債總額	Total interest bearing liabilities	48,994,097	30,254,736	15,116,742	2,563,981	10,082	4,980,892	101,920,530
利率敏感度缺口總額	Total interest sensitivity gap	25,809,882	(11,888,425)	(5,859,824)	2,972,240	2,015,559		

## 財務風險管理(續)

## 3 FINANCIAL RISK MANAGEMENT (continued)

#### 3.6 利率風險(續)

本銀行 於二零零四年 十二月三十一日	The Bank At 31 December 2004	一個月內 Up to 1 month 千港元 HK\$'000	一至三個月 1-3 months 千港元 HK\$'000	三至十二個月 3-12 months 千港元 HK\$'000	一至五年 1-5 years 千港元 HK\$'000	五年以上 Over 5 years 千港元 HK\$'000	不計息 Non-Interest Bearing 千港元 HK\$'000	總計 Total 千港元 HK\$'000
資產	Assets							
現金及短期資金 在銀行及其他 金融機構之	Cash and short-term funds Placements with and advances to banks and	11,402,291	-	-	-	-	914,826	12,317,117
存款及貸款	other financial institutions	-	2,488,390	3,070,623	251,621	-	1,039	5,811,673
商業票據	Trade bills	258,615	530,180	122,062	-	-	149,948	1,060,805
非持作買賣	Non-trading							
用途之證券	securities	125,004	726,381	31,358	929,105	398,249	502,187	2,712,284
客戶貸款	Loans and advances to							
++ 元 和 Hu Lu 次	customers	29,199,552	11,706,143	3,328,811	27,235	287,459	=	44,549,200
持至到期投資	Held-to-maturity investments	1.933,095	2,034,822	798,299	4,292,894	2,008,176	101,970	11,169,256
其他資產	Other assets	45,736	2,034,022	730,233	4,232,034	2,000,170	4,548,037	4,593,773
		,						
資產總額	Total assets	42,964,293	17,485,916	7,351,153	5,500,855	2,693,884	6,218,007	82,214,108
負債	Liabilities							
銀行同業及其他金融	Deposits from banks and							
機構之存款	other financial institutions	4,343,845	5,069,073	6,143,876	_	-	911,243	16,468,037
客戶存款	Deposits from customers	26,821,827	6,203,103	1,036,771	3,427,248	10,106	1,137,402	38,636,457
已發行存款證	Certificates of deposit							
	issued	2,282,350	4,275,246	5,356,630	806,753	-	_	12,720,979
其他負債	Other liabilities	51,688	_	-	_	-	997,727	1,049,415
負債總額	Total liabilities	33,499,710	15,547,422	12,537,277	4,234,001	10,106	3,046,372	68,874,888
利率敏感度缺口總額	Total interest sensitivity gap	9,464,583	1,938,494	(5,186,124)	1,266,854	2,683,778		

## Notes to the Accounts

#### 財務風險管理(續) 3

#### 3.6 利率風險(續)

下表概述貨幣金融工具於有關期間之實際利 率:

## FINANCIAL RISK MANAGEMENT (continued)

#### 3.6 Interest rate risk (continued)

The table below summarises the effective interest rate for the relevant periods of monetary financial instruments:

		本组	<b>長</b> 團	本銀	<b>!</b> 行
		Gro	oup	Bar	ık
		2005	2004	2005	2004
		百分率	百分率	百分率	百分率
		%	%	%	%
資產	Assets				
現金及短期資金和	Cash and short-term funds and				
銀行同業及其他 金融機構之存款	placements with banks and other financial institutions	5.01	3.10	5.03	2.79
商業票據、客戶貸款和	Trade bills, advances to customers				
銀行同業及其他	and advances to banks and other				
金融機構之貸款	financial institutions	5.32	2.53	5.33	2.27
證券(附註)	Securities (Note)	4.27	3.79	4.27	3.99
 負債	Liabilities				
銀行同業及其他金融機構	Deposits and balances of banks and				
之存款及結餘	other financial institutions	4.93	2.14	5.14	1.92
客戶存款	Deposits from customers	3.48	1.60	3.39	2.09
已發行存款證	Certificates of deposit issued	3.99	2.32	3.99	2.71
已發行債券	Debt securities in issue	4.29	4.19	-	

附註:

證券包括:

二零零五年: 所持存款證、持作買賣用途證券、

以公平價值經損益表入賬金融資產、 備供銷售投資及持至到期投資。

二零零四年: 所持存款證、非持作買賣用途之證

券及持至到期投資。

Note:

Securities include:

2005: Certificates of deposit held, trading securities, financial assets at fair value through profit and loss, available-for-sale investments and heldto-maturity investments.

2004: Certificates of deposit held, non-trading securities and held-tomaturity investments.

## Notes to the Accounts

#### 財務風險管理(續) 3

#### 3.7 流動資金風險

本集團每天須運用可動用的現金資源,以應 付來自隔夜存款、活期賬戶、到期存款、貸 款支取、擔保與來自保證金的需求,以及來 自其他現金結算衍生工具的需求。本集團並 未維持現金資源以滿足所有該等需求,因為 經驗顯示,到期資金再續存的水平可以預測。 董事會就應付上述需求的到期資金,以及須 具備以應付不同程度的未預期動用金額的同 業及其他借款融通的最低資金充足水平設定 監控策略。本集團實施流動資金風險管理政 策以規管其流動資金活動及參數,並每季進 行一次壓力測試。

資產與負債期限及利率的相配和受控的錯配 對本集團管理層而言至關重要。由於進行的 業務經常期限不定,且類型也不盡相同,因 此銀行做到完全相配的情況並不普遍。不相 配的情况既可能提高盈利能力,也會增加虧 損和流動性風險。

資產與負債的到期日匹配和以可接受的成本 取代到期計息負債的能力,是評估本集團流 動資金狀況及其利率及匯率變動風險的重要 因素。

應付擔保和備用信用證項下所需款項的流動 資金需求遠少於承諾的金額,因為本集團一 般不預期第三方會根據該協議動用資金。由 於很多信貸承諾毋須動用資金即告屆滿或終 止,因此提供信貸承擔的尚未償付合同總金 額未必等同日後的現金需求。

下頁表格按資產負債表日至合約到期日餘下 期間分析本集團之資產與負債。

#### FINANCIAL RISK MANAGEMENT (continued)

#### 3.7 Liquidity risk

The Group is exposed to daily calls on its available cash resources from overnight deposits, current accounts, maturing deposits, loan draw-downs and guarantees, and from margin and other calls on cash-settled derivatives. The Group does not maintain cash resources to meet all of these needs, as experience shows that the rollover of a certain level of maturing funds can be predicted with a high level of certainty. The Board sets control on the funds available to meet such calls and on the minimum level of inter-bank and other borrowing facilities that should be in place to cover unexpected withdrawals. A Liquidity Risk Management Policy is in place to govern our liquidity initiatives and parameters. Stress test is done quarterly.

The matching and controlled mismatching of the maturities and interest rates of assets and liabilities is fundamental to the management of the Group. It is unusual for banks to be completely matched, as transacted business is often of uncertain term and of different types. An unmatched position potentially enhances profitability, but also increases the risk of losses and in liquidity.

The maturities of assets and liabilities and the ability to replace, at an acceptable cost, interest-bearing liabilities as they mature are important factors in assessing the liquidity of the Group and its exposure to changes in interest rates and exchange rates.

Liquidity requirements to support calls under guarantees and standby letters of credit are considerably less than the amount of the commitment because the Group does not generally expect the third party to draw funds under the agreement. The total outstanding contractual amount of commitments to extend credit does not necessarily represent future cash requirements, as many of these commitments will expire or terminate without being funded.

The tables on the following pages analyse the Group's assets and liabilities into relevant maturity groupings based on the remaining period at balance sheet date to the contractual maturity date.

## 財務風險管理(續)

## 3 FINANCIAL RISK MANAGEMENT (continued)

#### 3.7 流動資金風險(續)

本集團於二零零五年	The Group  At 31 December	須要求時 即時償還 Repayable on demand 千港元	三個月或以下 3 months or less 千港元	三至十二個月 <b>3-12</b> months 千港元	一至五年 1-5 years 千港元	五年以上 Over 5 years 千港元	無註明日期 Undated 千港元	總計 Total 千港元
十二月三十一日	2005	HK\$'000	HK\$'000	HK\$'000	HK\$'000	HK\$'000	HK\$'000	HK\$'000
	Assets							
現金及短期資金 在銀行及其他 金融機構之 存款及貸款	Cash and short-term funds Placements with and loans and advances to banks and other financial	896,402	23,454,667	966,169	-	-	-	25,317,238
	institutions	-	426,176	2,043,469	-	-	-	2,469,645
商業票據	Trade bills	487,922	1,230,065	274,393	-	-	-	1,992,380
持作買賣用途證券	Trading securities	-	149	-	98	-	-	247
衍生金融工具	Derivative financial instruments	-	44,720	-	-	-	-	44,720
以公平價值經損益表 入賬證券 客戶貸款	Financial assets at fair value through profit or loss Loans and advances to	-	-	-	693,252	996,758	-	1,690,010
	customers	4,942,590	7,210,495	8,670,718	26,096,208	20,796,264	436,388	68,152,663
備供銷售投資	Available-for-sale investments	-	242,038	1,137,012	6,079,123	2,159,600	520,038	10,137,811
持至到期投資	Held-to-maturity investments	-	291,837	581,628	1,954,032	254,002	-	3,081,499
於聯營公司之投資	Investment in an associate	-	-	-	-	-	28,484	28,484
無形資產	Intangible assets	-	-	-	-	-	1,080,854	1,080,854
物業及設備	Property, plant and equipment	-	-	-	-	-	211,342	211,342
租賃土地權益	Leasehold land and land use rights	474 501	464.740	-	-	-	91,704	91,704
其他資產	Other assets	474,581	464,749				161,396	1,100,726
資產總額	Total assets	6,801,495	33,364,896	13,673,389	34,822,713	24,206,624	2,530,206	115,399,323
<b>負債</b> 銀行同業及其他金融	Liabilities							
機構之存款及結餘	Deposits from banks and other financial institutions	1,729,895	14,834,879	8,530,610	_	_	_	25,095,384
衍生金融工具	Derivative financial instruments		157,802	-	_	_	_	157,802
客戶存款	Deposits from customers	11,896,006	46,893,211	1,772,003	418,848	10,080	_	60,990,148
已發行存款證	Certificates of deposit issued	-	603,228	1,845,259	6,902,818	_	_	9,351,305
已發行債券	Debt securities in issue	-	-	-	2,978,615	-	-	2,978,615
其他負債,包括	Other liabilities, including							
即期及遞延税項	deferred current and deferred							
負債 ———————	tax liabilities	556,166	703,019	-	-		358,255	1,617,440
負債總額	Total liabilities	14,182,067	63,192,139	12,147,872	10,300,281	10,080	358,255	100,190,694
流動資金缺口淨額	Net liquidity gap	(7,380,572)	(29,827,243)	1,525,517	24,522,432	24,196,544	2,171,951	15,208,629

## 3 財務風險管理(續)

## 3 FINANCIAL RISK MANAGEMENT (continued)

#### 3.7 流動資金風險(續)

本集團 於二零零四年 十二月三十一日	The Group  At 31 December 2004	須要求時 即時償還 Repayable on demand 千港元 HK\$'000	三個月或以下 3 months or less 千港元 HK\$'000	三至十二個月 3-12 months 千港元 HK\$'000	一至五年 1-5 years 千港元 HK\$'000	五年以上 Over 5 years 千港元 HK\$'000	無註明日期 Undated 千港元 HK\$'000	總計 Total 千港元 HK\$*000
資產 現金及短期資金 在銀行及其他 金融機構之	Assets Cash and short-term funds Placements with and loans and advances to banks	1,420,330	11,053,837	1,371,738	-	-	-	13,845,905
存款及貸款	and other financial institutions	-	2,489,429	3,070,623	251,621	-	-	5,811,673
商業票據	Trade bills	815,629	857,701	183,452	-	-	2,464	1,859,246
非持作買賣用途之證券	Non-trading securities	-	100,075	148,555	1,496,949	464,518	505,984	2,716,081
客戶貸款	Loans and advances to customers	14,486,108	4,010,495	3,685,667	22,247,924	14,561,602	509,182	59,500,978
持至到期投資	Held-to-maturity investments	-	743,129	1,246,589	7,862,188	3,195,136	-	13,047,042
於聯營公司之投資	Investment in an associate	-	_	_	-	-	28,332	28,332
無形資產	Intangible assets	=	-	-	-	-	998,054	998,054
物業及設備	Property, plant and equipment	-	=	_	-	-	229,099	229,099
租賃土地權益	Leasehold land and land use rights	-	=	=	_	-	93,029	93,029
其他資產,包括 遞延税項資產	Other assets, including deferred income tax assets	240,568	378,237	-	-	-	595,406	1,214,211
資產總額	Total assets	16,962,635	19,632,903	9,706,624	31,858,682	18,221,256	2,961,550	99,343,650
<b>負債</b> 銀行同業及其他金融	<b>Liabilities</b> Deposits from banks and other							
機構之存款及結餘	financial institutions	1,420,630	9,755,771	6,343,876	-	=	-	17,520,277
交易賬項下之負債	Trading liabilities	-	-	-	-	-	-	
客戶存款	Deposits from customers	14,346,645	39,735,117	1,535,242	441,165	-	-	56,058,169
已發行存款證	Certificates of deposit issued	=	175,006	5,242,034	1,928,320	_	_	7,345,360
已發行債券	Debt securities in issue	-	-	-	3,095,423	=	-	3,095,423
其他負債,包括 即期及遞延税負債	Other liabilities, including current and deferred tax liabilities	81,384	827,870	302,854	57,312	-	165,354	1,434,774
負債總額	Total liabilities	15,848,659	50,493,764	13,424,006	5,522,220	-	165,354	85,454,003
流動資金缺口淨額	Net liquidity gap	1,113,976	(30,860,861)	(3,717,382)	26,336,462	18,221,256	2,796,196	13,889,647

## 3 財務風險管理(續)

## 3 FINANCIAL RISK MANAGEMENT (continued)

#### 3.7 流動資金風險(續)

本銀行 於二零零五年 十二月三十一日	The Bank As at 31 December 2005	須要求時 即時償還 Repayable on demand 千港元 HK\$'000	三個月或以下 3 months or less 千港元 HK\$'000	三至十二個月 3-12 months 千港元 HK\$'000	一至五年 1-5 years 千港元 HK\$'000	五年以上 Over 5 years 千港元 HK\$'000	無註明日期 Undated 千港元 HK\$'000	總計 Total 千港元 HK\$'000
<b>資產</b> 現金及短期資金	Assets	021 700	22 000 007	000 100				24 999 044
成金及短期資金 在銀行及其他 金融機構之	Cash and short-term funds Placements with and loans and advances to banks and other	831,788	23,090,987	966,169	-	-	-	24,888,944
存款及貸款	financial institutions	_	426,176	2,043,469	_	_	_	2,469,645
商業票據	Trade bills	487,922	1,230,065	274,393	_	_	_	1,992,380
持作買賣用途證券	Trading securities	-	149		98	_	_	247
衍生金融工具	Derivative financial instruments	_	44,720	_	_	_	_	44,720
以公平價值經損益表	Financial assets at fair value							
入賬證券	through profit or loss	-	-	-	693,252	996,758	-	1,690,010
客戶貸款	Loans and advances to customers	4,796,891	6,732,301	8,246,046	26,096,208	20,796,264	427,579	67,095,289
備供銷售投資	Available-for-sale investments	-	242,038	1,137,012	6,079,123	2,159,600	519,283	10,137,056
持至到期投資	Held-to-maturity investments	-	291,837	582,897	1,954,032	254,002	-	3,082,768
於聯營公司之投資	Investment in an associate	-	-	-	-	-	14,508	14,508
於附屬公司之投資	Investment in subsidiaries	-	-	-	-	-	3,318,639	3,318,639
無形資產	Intangible assets	-	-	-	-	-	756,722	756,722
物業及設備	Property, plant and equipment	-	-	-	-	-	124,547	124,547
租賃土地權益	Leasehold land and land use rights	-	<del>-</del>	-	-	-	91,704	91,704
其他資產	Other assets	474,581	464,749	-	-	-	163,397	1,102,727
資產總額	Total assets	6,591,182	32,523,022	13,249,986	34,822,713	24,206,624	5,416,379	116,809,906
負債	Liabilities							
銀行同業及其他金融	Deposits from banks and							
機構之存款及結餘	other financial institutions	1,730,675	14,843,879	7,755,100	-	-	-	24,329,654
衍生金融工具	Derivative financial instruments	11 001 010	157,802	1 772 002	2 204 115	10.002	-	157,802
客戶存款 已發行存款證	Deposits from customers Certificates of deposit issued	11,881,818	49,417,443 684,626	1,772,003 2,388,253	3,394,115 6,278,426	10,082	_	66,475,461 9,351,305
其他負債,包括	Other liabilities, including	-	004,020	2,300,233	0,270,420	-	-	9,331,303
即期及遞延税項 負債	current and deferred income tax liabilities	556,166	703,019	-	-	-	347,123	1,606,308
負債總額	Total liabilities	14,168,659	65,806,769	11,915,356	9,672,541	10,082	347,123	101,920,530
流動資金缺口淨額	Net liquidity gap	(7,577,477)	(33,283,747)	1,334,630	25,150,172	24,196,542	5,069,256	14,889,376

#### 財務風險管理(續) 3

## 3 FINANCIAL RISK MANAGEMENT (continued)

#### 3.7 流動資金風險(續)

本銀行 於二零零四年 十二月三十一日	The Bank As at 31 December 2004	須要求時 即時償還 Repayable on demand 千港元 HK\$'000	三個月或以下 3 months or less 千港元 HK\$'000	三至十二個月 3-12 months 千港元 HK\$'000	一至五年 1-5 years 千港元 HK\$'000	五年以上 Over 5 years 千港元 HK\$'000	無註明日期 Undated 千港元 HK\$'000	總計 Total 千港元 HK\$'000
資產 現金及短期資金 在銀行及其他 金融機構之	Assets Cash and short-term funds Placements with and loans and advances to banks and other	55,312	11,620,076	641,729	-	-	-	12,317,117
存款及貸款 商業票據	financial institutions Trade bills	395,410	2,489,429 542,173	3,070,623 123,222	251,621	=	=	5,811,673 1,060,805
向未示塚 非持作買賣用途之投資	Non-trading investments	393,410	100,075	148,555	1,496,949	464,518	502,187	2,712,284
客戶貸款	Loan and advance to customers	1,809,363	2,872,106	3,240,532	22,091,330	14,380,874	154,995	44,549,200
持至到期投資	Held-to-maturity investments	-	560,962	856,600	6,926,898	2,824,796	-	11,169,256
於聯營公司之投資	Investment in an associate	_	, –	, –	_	-	14,508	14,508
於附屬公司之投資	Investment in subsidiaries	-	-	-	-	-	2,711,204	2,711,204
無形資產	Intangible assets	-	=	-	-	-	711,360	711,360
物業及設備	Property, plant and equipment	-	-	-	-	-	208,273	208,273
租賃土地權益	Leasehold land and land use rights	-	-	=	-	-	93,029	93,029
其他資產,包括	Other assets, including deferred	040.500	270 027				000 504	055 000
遞延税項資產 ————————————————————————————————————	income tax assets	240,568	378,237		-	=	236,594	855,399
資產總額	Total assets	2,500,653	18,563,058	8,081,261	30,766,798	17,670,188	4,632,150	82,214,108
<b>負債</b> 銀行同業及其他金融	<b>Liabilities</b> Deposits from banks and							
機構之存款	other financial institutions	1,281,939	9,042,221	6,143,877	-	-	-	16,468,037
客戶存款	Deposits from customers	5,878,750	28,300,612	1,037,897	3,419,198	-	-	38,636,457
已發行存款證	Certificates of deposit issued	=	5,357,813	5,434,846	1,928,320	=	=	12,720,979
其他負債,包括	Other liabilities, including							
即期及遞延税項	current and deferred income	01.004	660 405	044.000	E 4 E 0 0			1 040 415
負債 	tax liabilities	81,384	668,495	244,998	54,538	_	_	1,049,415
負債總額	Total liabilities	7,242,073	43,369,141	12,861,618	5,402,056	_	-	68,874,888
流動資金缺口淨額	Net liquidity gap	(4,741,420)	(24,806,083)	(4,780,357)	25,364,742	17,670,188	4,632,150	13,339,220

## Notes to the Accounts

#### 3 財務風險管理(續)

#### 3.8 金融資產及負債之公平值

在市場上交易活躍的金融工具具其公平值乃 根據於本年度年結日當天的市場價格而計算。 本集團持有之金融資產以市場買價為當天市 場價格;而金融負債則以市場賣價作為當天 的市場價格。

未有在活躍市場上交易的金融工具(如場外交易之衍生工具),其公平值乃透過估值而決定。本集團根據於結算當日存在之市場情況,採用各種方法作出估計。債券及結構性衍生工具之公平值則以市場報價來釐定。利率掉期之公平值則以預計未來現金流量之現值計算。遠期外匯合約則按本年度年結日之市場外幣兑換率而釐定。

金融資產及負債之公平值估計如下:

(a) 銀行同業及其他金融機構之餘額及存款

存放同業的浮息存款和隔夜存款的公平 值即其帳面值,固定利率存款(存款期 少於一年)的估計公平值,是基於貼現 現金流量按貨幣市場利率及剩餘年期計 算。因此,公平值約等於其賬面值。

(b) 商業票據及客戶、銀行同業及其他金融 機構之貸款

> 商業票據及客戶、銀行同業及其他金融 機構之貸款在扣除減值撥備後列賬。除 小部分客戶貸款外,其餘額均以浮動利 率計息。本集團計算商業票據及客戶及 同業貸款之公平價值時已考慮相關之市 場利率,並注意到公平值總額與賬面值 總額並無重大差異。

#### 3 FINANCIAL RISK MANAGEMENT

#### 3.8 Fair values of financial assets and liabilities

The fair value of financial instruments traded in active markets is based on quoted market prices at the balance sheet date. The quoted market price used for financial assets held by the Group is the current bid price; the appropriate quoted market price for financial liabilities is the current ask price.

The fair value of financial instruments that are not traded in an active market (for example, over-the-counter derivatives) is determined by using valuation techniques. The Group uses a variety of methods and makes assumptions that are based on market conditions existing at each balance sheet date. Dealer quotes are used for debt securities and structured derivatives. The fair value of interest rate swaps is calculated as the present value of the estimated future cash flows. The fair value of forward foreign exchange contracts is determined using forward exchange market rates at the balance sheet date.

The fair values of financial assets and liabilities are estimated as follows:

 Balances and placements with banks and other financial institutions

The fair value of floating rate placements and overnight deposits is their carrying amounts. The estimated fair value of fixed interest bearing deposits, all of which are less than one year, is based on discounted cash flows using prevailing money-market interest rates and remaining maturity. Therefore the fair value is approximately equal to its carrying value.

b) Trade bills and loans and advances to customers, bank and other financial institutions

Trade bills and loans and advances to customers, banks and other financial institutions are net of allowances for impairment. All except a very insignificant portion of loans and advances to customers bear interest at a floating rate. The Group has assessed the fair value of trade bills and loans and advances to customers, bank and other financial institutions, after taking into account the relevant market interest rates and noted that the total fair value is not materially different from the total carrying value.

## Notes to the Accounts

#### 3 財務風險管理(續)

#### 3.8 金融資產及負債之公平值(續)

(c) 銀行同業及其他金融機構及客戶存款及 結餘

> 未註明到期日的存款及結餘的估計公平 價值為即時償還的金額,該等浮息結餘 的公平價值即為賬面值。

> 定息同業存款及客戶存款而無市場款價, 其估計公平價值是基於貼現金流量同類 剩餘到期日的債務利率計算,由於該等 結餘期限通常少於一年,因此,其公平 值約等於其賬面值。

#### (d) 發行之存款證

本集團計算發行之存款證公平值時已考 慮相關之市場利率,並注意到公平值總 額與賬面值總額並無重大差異。

(e) 其他資產及其他負債 其他資產及其他負債一般為不帶有利息 之結餘,因此其估計公平價值為其賬面 值。

除上述資產負債表項目外,下表概述未來於 本集團資產負債表內按公平價值呈列的其他 金融資產的賬面值和公平價值。

#### FINANCIAL RISK MANAGEMENT

#### 3.8 Fair values of financial assets and liabilities (continued)

Deposits and balances from banks and other financial institutions and customers

The estimated fair value of deposits and balances with no stated maturity, is the amount repayable on demand. The fair value of those balances having an interest at a floating rate is their carrying value.

The estimated fair value of fixed interest-bearing deposits of banks and deposits from customers without quoted market price is based on discounted cash flows using interest rates for new debts with similar remaining maturity. As they are normally less than one year, their fair value are approximately equal to their carrying values.

#### Certificates of deposit issued

The Group has assessed the fair value of certificates of deposit after taking into account the relevant yield curve and noted that the total fair value is not materially different from the total carrying value.

Other assets and other liabilities

賬面值

The estimated fair value of the other assets and other liabilities. which are normally non-interest bearing balances, is their carrying value.

**公**平值

Except for the above balance sheet items, the following table summaries the carrying amount and fair values of other financial assets not presented on the Group's balance sheet at their fair value.

		AK L	山田	ム十四		
		Carrying value		Fair value		
本集團	The Group	2005	2004	2005	2004	
		千港元	千港元	千港元	千港元	
		HK\$'000	HK\$'000	HK\$'000	HK\$'000	
金融資產	Financial assets					
外匯基金票據及庫存票據	Exchange Fund Bills and Treasury Bills	966,169	1,371,738	967,176	1,353,674	
持至到期證券	Held-to-maturity securities	3,081,499	13,047,042	3,078,672	13,274,760	
				<u> </u>		
		4,047,668	14,418,780	4,045,848	14,628,434	
本銀行	The Bank					
金融資產	Financial assets					
外匯基金票據及庫存票據	Exchange Fund Bills and Treasury Bills	966,169	641,729	967,176	641,889	
持至到期證券	Held-to-maturity securities	3,082,768	11,169,256	3,079,940	11,388,786	
		4,048,937	11,810,985	4,047,116	12,030,675	

持至到期資產之公平值是根據市價或經紀/ 經銷商之報價。

Fair value for held to maturity assets is based on market prices or broker/dealer price quotations.

## Notes to the Accounts

#### 關鍵會計估計及假設

本集團估計及就影響下一財政年度之資產及負債所 呈報金額作出假設。本集團會根據過往經驗及其他 因素,包括在此等情況下,對未來事項作出相信是 合理之預期,持續評估所作出之估計及判斷。

#### (a) 貸款減值準備

本集團每月檢討其貸款組合,以評估減值。 對於應否於損益賬內列入減值虧損,本集團 會斷判是否有明顯數據,反映貸款組合之預 計現金流量是否有可量化之減值(在找出導致 該等減值之個別貸款前)。此等證據可能包括 有可觀察數據顯示某一組別借款人之環款狀 况出現逆轉,或出現與某一組別資產拖欠相 關之國家或地區性經濟狀況。管理層就未來 現金流量作出估計時,會基於貸款風險特點 及客觀減值證據與有關組合內之資產相若之 資產過往虧損經驗作出評估。用以預算未來 現金流量之金額及時間之方法及假設將定期 進行檢討,以拉近預計及實際虧損經驗之差 別。

#### (b) 衍生工具之公平值

不在活躍市場報價之金融工具之公平值,根 據金融工具之性質採用多種估值方法釐定。 該等方法包括第三方報價、折現現金流量法 及購股權定價模式。該等模式由知名系統供 應者建立及廣泛被市場應用。該等模式經獨 立於建立此等模式之領域之合資格人士審閱 及調整。此等系統使用相關現時市場參數得 出估值結果,採用作財務報告目的前先經核 會。

#### (c) 備供銷售股本投資減值

若備供銷售股本投資之公平價值明顯或持續 地低於其成本,本集團即判定其價值已有所 減值。釐定重大及持續之定義需要作出判斷。 於作出該等判斷時,本集團評估(包括其他因 素)股價之日常波動。此外,倘被投資公司之 財務穩健程度、行業及類別表現惡化、技術、 營運及融資現金流量出現變動,可能適宜作 出減值。

#### CRITICAL ACCOUNTING ESTIMATES AND **ASSUMPTIONS**

The Group makes estimates and assumptions that affect the reported amounts of assets and liabilities within the next financial year. Estimates and judgements are continually evaluated and are based on historical experience and other factors, including expectations of future events that are believed to be reasonable under the circumstances.

### (a) Impairment allowances on loans and advances

The Group reviews its loan portfolios to assess impairment on a monthly basis. In determining whether an impairment loss should be recorded in the profit and loss account, the Group makes judgements as to whether there is any observable data indicating that there is a measurable decrease in the estimated future cash flows from a portfolio of loans before the decrease can be identified with an individual loan in that portfolio. This evidence may include observable data indicating that there has been an adverse change in the payment status of borrowers in a group, or national or local economic conditions that correlate with defaults on assets in the group. Management uses estimates based on historical loss experience for assets with credit risk characteristics and objective evidence of impairment similar to those in the portfolio when scheduling its future cash flows. The methodology and assumptions used for estimating both the amount and timing of future cash flows are reviewed regularly to reduce any differences between loss estimates and actual loss experience.

#### (b) Fair value of derivatives

The fair values of financial instruments that are not quoted in active markets are determined by using various valuation techniques according to the nature of the financial instruments. These include third party price quotation, discounted cash flow and option pricing models. These models are built by reputable system suppliers and are widely used in the market. They are reviewed and calibrated by qualified personnel independent of the area that created them. Valuation outputs are generated from these systems using relevant current market parameters and are verified before they are used for financial reporting purposes

#### (c) Impairment of available for-sale equity investments

The Group determines that available-for-sale equity investments are impaired when there has been a significant or prolonged decline in the fair value below its cost. This determination of what is significant or prolonged requires judgement. In making this judgement, the Group evaluates among other factors, the normal volatility in share price. In addition, impairment may be appropriate when there is evidence of a deterioration in the financial health of the investee. industry and sector performance, changes in technology, and operational and financing cash flows.

#### 關鍵會計估計及假設(續)

#### (d) 持至到期投資

本集團遵循香港會計準則第39號之指引分類 具有固定或可確定付款及固定到期日之非衍 生金融資產為持至到期證券。此一分類須作 出重大判斷。在作出判斷時,本集團評估其 持有該等資產至到期之意向及能力。倘本集 團未能持有此等投資至到期(不包括特別情況, 例如在接近到期時出售少量部分該等投資), 則其將須重新分類整個類別為備供銷售證券。 該等投資將因而按其公平值而非攤銷成本計 量。

#### (e) 租賃樓房之公平值

租賃樓房之公平值根據由獨立專業估值師以 公平市場基準作出之估值估計。

#### (f) 估計商譽減值

本集團按會計政策每年測試是否存在任何商 譽減值。現金產生單位之可收回金額已按使 用基準計算。此等計算需要對折現率及長遠 增長率作出估計。

### (g) 所得税

本集團在多個司法權區均須繳納所得稅。釐 定世界各地之所得税撥備時需作出重大估計。 於日常業務過程中進行之很多交易及計算最 終之税項無法確定。本集團按是否有應繳之 額外税項之估計,就預期之税務審計事宜確 認負債。如此等事宜之最終税務結果有別於 原先記錄之金額,該等差別將影響所得稅, 並將在釐定之期間內就遞延稅項作出撥備。

#### 分部報告 5

### (a) 按地域劃分

本集團主要在香港經營業務。本集團之海外 業務佔本集團收入、盈利、資產、負債、或 然負債或承擔少於百分之十。

#### (b) 業務種類

本集團主要經營商業銀行業務,包括商業與 零售銀行、財資及企業與投資銀行。商業與 零售銀行業務包括零售銀行、商業借貸及貿 易融資。財資業務包括外匯、貨幣市場及資 本市場業務。企業與投資銀行主要包括企業 銀行、提供債務資本市場及企業融資及顧問 服務。

### CRITICAL ACCOUNTING ESTIMATES AND ASSUMPTIONS (continued)

#### (d) Held-to-maturity investments

The Group follows the guidance of HKAS 39 on classifying nonderivative financial assets with fixed or determinable payments and fixed maturity as held-to-maturity. This classification requires significant judgement. In making this judgement, the Group evaluates its intention and ability to hold such investments to maturity. If the Group fails to keep these investments to maturity other than for the specific circumstances – for example, selling an insignificant amount close to maturity – it will be required to reclassify the entire class as available-for-sale. The investments would therefore be measured at fair value not amortised cost.

#### (e) Fair value of leasehold building

The fair value of the leasehold building is estimated based on the valuation made by an independent professional valuer on an open market basis.

#### (f) Estimated impairment of goodwill

The Group tests annually whether goodwill has suffered any impairment, in accordance with the accounting policy. The recoverable amounts of cash-generating units have been determined based on value-in-use calculations. These calculations require the use of estimates of discount rate and long-term growth rate.

#### (g) Income taxes

The Group is subject to income taxes in numerous jurisdictions. Significant estimates are required in determining the worldwide provision for income taxes. There are many transactions and calculations for which the ultimate tax determination is uncertain during the ordinary course of business. The Group recognises liabilities for anticipated tax audit issues based on estimates of whether additional taxes will be due. Where the final tax outcome of these matters is different from the amounts that were initially recorded, such differences will impact the income tax and deferred tax provisions in the period in which such determination is made.

#### SEGMENT REPORTING

#### (a) Geographical area

The Group operates predominantly in Hong Kong. Less than 10% of the Group's income, profit, assets, liabilities, contingent liabilities or commitments is attributable to the Group's overseas operations.

#### (b) Class of business

The Group operates predominantly in commercial banking which comprises commercial and retail banking, treasury and markets, and corporate and investment banking activities. Commercial and retail banking includes retail banking, commercial lending and trade finance. Treasury and markets activities include foreign exchange, money market and capital market activities. Corporate and investment banking activities mainly comprise corporate banking, the provision of debt capital market and corporate finance and advisory services.

# 5 分部報告

# **5 SEGMENT REPORTING**

### (b) 業務種類(續)

### (b) Class of business (continued)

2005		商業 與零售銀行 Commercial and retail banking 千港元 HK\$'000	財資 Treasury and markets 千港元 HK\$'000	企業與 投資銀行 Corporate and investment banking 千港元 HK\$'000	未分類 Unallocated 千港元 HK\$'000	總計 Total 千港元 HK\$'000
淨利息收入 其他營業收入	Net interest income Other operating income	881,432 324,321	181,973 263,658	222,265 109,116	30,327 19,893	1,315,997 716,988
營業收入 營業支出	Operating income Operating expenses	1,205,753 (608,069)	445,631 (73,371)	331,381 (46,425)	50,220 (162,360)	2,032,985 (890,225)
扣除減值虧損前之 營運盈利/(虧損) 個別減值準備(撥備)/ 撥回 組合減值準備 (撥備)/撥回	Operating profit/(loss) before impairment losses (Charge for)/write-back of individual impairment allowances (Charge for)/write-back of collective impairment allowances	597,684 (99,360) 50,429	372,260 - (4,139)	284,956 (30,443) 25,429	(112,140) 32,737 19,023	1,142,760 (97,066) 90,742
和除準備金後之 營運盈利/(虧損) 出售備供銷售證券之 溢利淨額 出售貸款之 溢利淨額	Operating profit/(loss) after provisions Net gain on disposal of available-for-sale securities Net gain on disposal of loans	548,753 - 3,638	368,121 51,064 263	279,942 1,559 2,261	12,886	1,136,436 65,509 6,162
出售/重估物業及設備之(虧損)/溢利 淨額 出售持至到期之證券之 溢利淨額 應佔聯營公司之溢利	Net (loss)/gain from disposal/reversal of revaluation deficits of property, plant and equipment Net gain on disposal of held-to-maturity securities Share of profits of an associate	65 - -	- 185 -	-	(764) - 260	(699) 185 260
除所得税前盈利/ (虧損)	Profit/(loss) before income taxation	552,456	419,633	283,762	(47,998)	1,207,853
分部資產 於聯營公司之投資 未分類資產	Segment assets Investment in an associate Unallocated assets	43,548,154 - -	42,204,381 - -	25,597,546 - -	644,281 28,484 3,376,477	111,994,362 28,484 3,376,477
資產總額	Total assets	43,548,154	42,204,381	25,597,546	4,049,242	115,399,323
分部負債 未分類負債	Segment liabilities Unallocated liabilities	47,668,748 -	27,864,857 -	14,698,752 -	1,123,684 8,834,653	91,356,041 8,834,653
負債總額	Total liabilities	47,668,748	27,864,857	14,698,752	9,958,337	100,190,694
資本支出 折舊及攤銷費用	Capital expenditure Depreciation and amortisation charges	20,239 15,627	1,695 1,324	329 40	85,541 51,257	107,804 68,248

# 5 分部報告

# **5 SEGMENT REPORTING**

### (b) 業務種類(續)

### (b) Class of business (continued)

2004	Net interest income	商業 與零售銀行 Commercial and retail banking 千港元 HK\$'000	財資 Treasury and markets 千港元 HK\$'000	企業與 投資銀行 Corporate and investment banking 千港元 HK\$'000	未分類 Unallocated 千港元 HK\$'000	總計 Total 千港元 HK\$000
其他營業收入	Other operating income	234,273	51,107	46,589	38,458	370,427
營業收入 營業支出 商譽攤銷	Operating income Operating expenses Amortisation of goodwill	1,012,910 (475,031) (3,280)	437,716 (61,258) –	208,734 (33,714) –	(14,095) (119,713) (51,313)	1,645,265 (689,716) (54,593)
扣除準備金前之 營運盈利/(虧損) 呆壞賬(撥備)/回撥	Operating profit/(loss) before provisions (Charge for)/write-back of bad and doubtful debts	534,599 (33,423)	376,458 (2,036)	175,020 (6,940)	(185,121) 63,956	900,956 21,557
扣除準備金後之營運 盈利/(虧損) 出售物業及設備之 (虧損)/溢利淨額 銀行房產減值虧損回撥 出售及贖回持至到期之 證券及非持作買賣用途 之證券之溢利淨額	Operating profit/(loss) after provisions  Net (loss)/gain from disposal of property, plant and equipment  Write-back of impairment loss on bank premises  Net gain on disposal and redemption of held-to-maturity and non-trading securities	501,176 (602) - -	374,422 (272) - 15,567	168,080 - - -	(121,165) 32,378 8,612 –	922,513 31,504 8,612 15,567
非持作買賣用途之 證券之減值虧損	Impairment loss on non-trading securities	_	_	-	(200)	(200)
應佔聯營公司之 虧損淨額	Share of net losses of an associate	500,574 -	389,717 -	168,080 -	(80,375) (41,225)	977,996 (41,225)
出售聯營公司之虧損	Loss on disposal of an associate	_	-	_	(92)	(92)
除税前盈利/(虧損)	Profit/(loss) before taxation	500,574	389,717	168,080	(121,692)	936,679
分部資產 於聯營公司之投資 未分類資產	Segment assets Investments in an associate Unallocated assets	38,378,987 - -	33,869,853 - -	24,098,923 - -	788,088 28,332 2,179,467	97,135,851 28,332 2,179,467
資產總額	Total assets	38,378,987	33,869,853	24,098,923	2,995,887	99,343,650
分部負債 未分類負債	Segment liabilities Unallocated liabilities	39,790,711	18,319,930 -	15,305,062 -	150,363 11,887,937	73,566,066 11,887,937
負債總額	Total liabilities	39,790,711	18,319,930	15,305,062	12,038,300	85,454,003
資本支出 折舊及攤銷費用	Capital expenditure Depreciation and amortisation charges	5,814 21,474	4,481 1,530	18 69	137,593 66,782	147,906 89,855

# Notes to the Accounts

### 6 利息收入

### **6 INTEREST INCOME**

		2005 千港元 HK\$'000	2004 千港元 HK\$'000
上市投資利息收入 非上市投資利息收入 其他利息收入	Interest income on listed investments Interest income on unlisted investments Other interest income	308,722 339,772 3,531,537	277,668 326,280 1,707,419
		4,180,031	2,311,367

截至二零零五年十二月三十一日止年度,其他利息收入包括貸款減值虧損之利息折扣轉回9,188,442港元。

Other interest income includes the amount of interest income on unwinding of discount on loan impairment losses of HK\$9,188,442 for the year ended 31 December 2005.

### 7 其他營業收入

### 7 OTHER OPERATING INCOME

		2005 千港元 HK\$'000	2004 千港元 HK\$'000
收費及佣金收入 減:收費及佣金支出	Fees and commission income Less: Fees and commission expense	412,355 (9,789)	277,746 (6,427)
	Net fees and commission income	402,566	271,319
外滙交易收益淨額 持作買賣證券收益淨額 出售以公平價值經損益表入賬 證券之收益淨額	Net gain from foreign exchange activities  Net gain from trading securities  Net gain on disposal of fair value through  profit and loss securities	199,361 689 21,340	40,019 6,665 –
備供銷售證券虧損淨額 以公平價值經損益表入賬金融資產 之虧損淨額 以公平價值經損益表入賬金融	Net loss from available-for-sale securities  Net loss from fair value through profit  and loss financial assets  Net gain from fair value through profit	(56,968) (27,796)	<u> </u>
負債之收益淨額 衍生金融工具虧損淨額 投資證券之股息收入 一上市投資 一非上市投資	and loss financial liabilities  Net loss on derivatives financial instruments  Dividend income from investments in securities  – Listed investments  – Unlisted investments	166,494 (9,991) - 3,228	- 1,512 5,893
其他	Others	18,065	45,019
		716,988	370,427

### 營業支出

#### **OPERATING EXPENSES**

		付註 ote	2005 千港元 HK\$'000	2004 千港元 HK\$'000
員工支出	Staff costs		460.005	262.200
一薪金及其他支出 一遣散費	<ul><li>Salaries and other costs</li><li>Redundancy payment</li></ul>		462,895 425	363,302
一退休金支出	Retirement benefit costs		28,850	23,707
			492,170	387,009
物業及設備支出(不包括折舊)	Premises and equipment expenses, excluding depreciation			
-物業租金	<ul> <li>Rental of premises</li> </ul>		92,822	70,000
一其他	– Others		71,209	55,390
			164,031	125,390
折舊及攤銷支出	Depreciation and amortisation expenses			
(包括商譽)	(including goodwill) 27,	28	68,248	89,855
核數師酬金	Auditors' remuneration		3,611	3,213
電腦支出	Computer expenses		39,267	25,006
推廣費用	Business promotion expenses		24,874	17,548
通訊費用	Communication expenses		30,853	23,376
其他營業支出	Other operating expenses		67,171	72,912
			890,225	744,309

### 退休金支出

自損益表扣除之退休金支出指本集團根據職業退 休金計劃條例計劃及強積金計劃(「計劃」)須作出 之供款。

根據計劃,本集團之員工在符合資格全數取得僱 主供款前退出計劃,本集團可沒收供款以扣減應 付之供款。年內已動用合共4,307,000港元(二零零 四年:3,258,000港元)之沒收供款,於結算日尚餘 111,000港元(二零零四年:96,000港元)留作日後 扣減供款之用。

於結算日並無應付之計劃供款(二零零四年:無)。 計劃之資產由基金獨立持有與本集團之資產分開 管理。

#### RETIREMENT BENEFIT COSTS 9

The retirement benefit scheme cost charged to the profit and loss account represents contributions payable by the Group to the ORSO Scheme and the MPF Scheme (the "Schemes").

Under the Schemes, the Group's contributions are reduced by contributions forfeited by those employees who leave the Schemes prior to vesting fully in the contributions. Forfeited contributions totaling HK\$4,307,000 (2004: HK\$3,258,000) were utilised during the year leaving HK\$111,000 (2004: HK\$96,000) available at the year-end to reduce future contributions.

No contributions were payable to the Schemes at the year-end (2004: HK\$Nil). The assets of the Schemes are held separately from those of the Group in independently administered funds.

### 10 貸款減值虧損/呆壞賬(回撥)

### 10 IMPAIRMENT LOSSES ON LOANS AND ADVANCES/ (WRITE-BACK OF) BAD AND DOUBTFUL DEBTS

		2005 千港元 HK\$'000	2004 千港元 HK\$'000
貸款及墊款減值虧損 支銷/(回撥) 一個別評估 一共同評估 呆壞帳(回撥)/撥備 一專項撥備 一一般撥備	Charge for/(write-back of) impairment losses on loans and advances  - Individually assessed  - Collectively assessed (Write-back of)/charge for bad and doubtful debts  - Specific provision  - General provision	97,066 (90,742) - -	- - (79,119) 57,562
		6,324	(21,557)
其中 -新增撥備 -撥回 -收回	Of which  – new allowances  – releases  – recoveries	209,037 (186,146) (16,567)	91,452 (70,584) (42,425)
於損益表支銷/(撥回)淨額	Net charge/(write-back) to the profit and loss account	6,324	(21,557)

### 11 出售/重估物業及設備之(虧損)/溢 利淨額

# 11 NET (LOSS)/GAIN FROM DISPOSAL/REVERSAL OF REVALUATION DEFICITS OF PROPERTY, PLANT AND EQUIPMENT

		2005 千港元 HK\$'000	2004 千港元 HK\$'000
出售物業及設備之(虧損)/ 溢利淨額 撥回物業重估虧絀	Net (loss)/gain on disposal of property, plant and equipment Reversal of revaluation deficits of premises	(986) 287	31,504 8,612
		(699)	40,116

# Notes to the Accounts

### 12 税項

香港利得税乃根據本年度來自香港之估計應課税盈 利按税率17.5%(二零零四年:17.5%)計算。海外 分行及附屬公司按有關國家適用之現行稅率計算。

於綜合損益表中支賬之税項如下:

### 12 TAXATION

Hong Kong profits tax has been calculated at the rate of 17.5% (2004: 17.5%) on the estimated assessable profits arising in Hong Kong for the year. Taxation for overseas branches and subsidiaries is charged at the appropriate current rates of taxation ruling in the relevant countries.

The amount of taxation charged to the consolidated profit and loss account represents:

		2005 千港元 HK\$'000	2004 千港元 HK\$'000
當期税項 一香港利得税 一海外税項 一過往年度撥備剩餘	Current taxation  - Hong Kong profits tax  - Overseas taxation  - Over provisions in prior years	180,689 23,705 (932)	171,960 75 (10,195)
因暫時差額產生及贖回之 遞延税項	Deferred taxation relating to the origination and reversal of temporary differences	23,790	14,448
		227,252	176,288

本集團有關除税前盈利之税項與假若採用香港之税 率而計算之理論税額之差額如下:

The taxation on the Group's profit before taxation differs from the theoretical amount that would arise using the current taxation rate as follows:

		2005 千港元 HK\$'000	2004 千港元 HK\$'000
除税前盈利	Profit before taxation	1,207,853	936,679
按税率17.5% (二零零四年:17.5%) 計算之税項	Calculated at a taxation rate of 17.5% (2004: 17.5%)	211,374	163,919
不同國家税率之影響	Effect of different taxation rates in other countries	5,396	37
無須課税之收入	Income not subject to taxation	(10,706)	(10,913)
不可扣税之支出	Expenses not deductible for taxation purposes	2,120	33,440
過往年度撥備剩餘	Over recognitions in prior years	(932)	(10,195)
海外附屬公司税項撥備	Tax provision for a foreign subsidiary	20,000	
税項支出	Taxation charge	227,252	176,288

### 13 董事及高層管理人員酬金

#### (a) 董事酬金

截至二零零五年十二月三十一日止年度之每位董事之酬金如下:

# 13 DIRECTORS' AND SENIOR MANAGEMENT'S EMOLUMENTS

#### (a) Directors' emoluments

The remuneration of every director for the year ended 31 December 2005 is set out below:

董事姓名	Name of director	袍金 Fees 千港元 HK\$'000	薪金及津貼 Salaries and allowances 千港元 HK\$'000	不定額花紅 Discretionary Bonuses 千港元 HK\$'000	公積金供款 Contribution To pension Schemes 千港元 HK\$'000	合計 Total 千港元 HK\$'000
姜建清博士	Dr. Jiang Jianqing	190	_	_	-	190
王麗麗女士	Ms. Wang Lili	140	-	-	-	140
朱琦先生	Mr. Zhu Qi	-	2,300	1,200	212	3,712
陳愛平先生	Mr. Chen Aiping	90	-	-	-	90
黃遠輝先生	Mr. Wong Yuen Fai	_	3,860	200	283	4,343
張懿先生	Mr. Zhang Yi	-	1,690	900	156	2,746
Damis Jacobus Ziengs先生	Mr. Damis Jacobus Ziengs	90	_	_	_	90
王于漸教授,S.B.S., 太平紳士*	Professor Wong Yue Chim, Richard, S.B.S. J.P.*	190	-	-	-	190
徐耀華先生*	Mr. Tsui Yiu Wa, Alec*	190	-	-	-	190
袁金浩先生*	Mr. Yuen Kam Ho, George*	190	_	-	-	190
		1,080	7,850	2,300	651	11,881

<sup>\*</sup> 獨立非執行董事

於截至二零零四年十二月三十一日止年度之 每位董事之酬金如下: The remuneration of every director for the year ended 31 December 2004 is set out below:

董事姓名	Name of director	袍金 Fees 千港元 HK\$'000	薪金及津貼 Salaries and allowances 千港元 HK\$'000	不定額花紅 Discretionary Bonuses 千港元 HK\$'000	公積金供款 Contribution To pension Schemes 千港元 HK\$*000	合計 Total 千港元 HK\$'000
姜建清博士	Dr. Jiang Jianqing	100	-	-	-	100
王麗麗女士	Ms. Wang Lili	90	=	=	=	90
朱琦先生	Mr. Zhu Qi	_	2,300	1,000	212	3,512
陳愛平先生	Mr. Chen Aiping	80	=	=	=	80
黃遠輝先生	Mr. Wong Yuen Fai	_	1,763	429	84	2,276
張懿先生	Mr. Zhang Yi	=	=	=	=	-
Damis Jacobus Ziengs先生	Mr. Damis Jacobus Ziengs	60	_	_	_	60
王于漸教授,S.B.S.,	Professor Wong Yue Chim,	160	_	-	-	160
太平紳士*	Richard, S.B.S. J.P.*					
徐耀華先生*	Mr. Tsui Yiu Wa, Alec*	160	_	-	-	160
袁金浩先生*	Mr. Yuen Kam Ho, George*	160	=	=	=	160
王岩先生	Mr. Wang Yan	-	1,771	800	164	2,735
郭鍵雄先生	Mr. Kwok Kin Hung		1,346	1,500	134	2,980
		810	7,180	3,729	594	12,313

<sup>\*</sup> 獨立非執行董事

年內並無董事放棄或同意放棄任何酬金之安 排。

There was no arrangement under which any Director waived or agreed to waive any remuneration during the year.

Independent Non-executive Directors

<sup>\*</sup> Independent non-executive directors

### 13 董事及高層管理人員酬金(續)

#### (b) 五名最高薪酬人士

於年內本集團五名最高薪酬人士其中三名為 董事(二零零四年:兩名),其酬金詳情已於 上文披露。其餘兩名(二零零四年:三名)非 董事之人士於年內之酬金如下:

### 13 DIRECTORS' AND SENIOR MANAGEMENT'S **EMOLUMENTS** (continued)

#### (b) Five highest paid individuals

The five individuals whose emoluments were the highest in the Group for the year include three Directors (2004: two) whose emoluments are reflected in the analysis presented above. The emoluments payable to the remaining two (2004: three) individuals during the year are as follows:

		2005 千港元 HK\$'000	2004 千港元 HK\$'000
基本薪金、房屋津貼、 其他津貼及實物利益 花紅 公積金計劃供款	Basic salaries, housing allowances, other allowances and benefits-in-kind Bonuses Contributions to pension schemes	3,680 1,000 407	5,655 3,505 626
		5,087	9,786

酬金之幅度如下:

The emoluments fall within the following bands:

			、數 Individuals
酬金幅度	Emolument bands	2005	2004
2,000,001港元-2,500,000港元 2,500,001港元-3,000,000港元 3,000,001港元-3,500,000港元 3,500,001港元-4,000,000港元	HK\$2,000,001 - HK\$2,500,000 HK\$2,500,001 - HK\$3,000,000 HK\$3,000,001 - HK\$3,500,000 HK\$3,500,001 - HK\$4,000,000	1 1 - -	1 1 1

### 14 本集團股東應佔盈利

計入本銀行賬目之本集團股東應佔盈利為 1,338,266,000港元(二零零四年:211,588,000港元) 指總盈利956,070,000港元(二零零四年:529,967,000 港元)加上外匯合約之公平值產生之匯兑收益 382,196,000港元 (二零零四年: 虧損318,379,000港 元)。外匯合約乃就對沖海外附屬公司之風險而訂 立。本銀行之匯兑收益及海外附屬公司之匯兑虧損 於綜合損益表中對銷。

### 14 PROFIT ATTRIBUTABLE TO EQUITY HOLDERS OF THE GROUP

The profit attributable to equity holders of the Group is dealt with in the accounts of the Bank to the extent of HK\$1,338,266,000 (2004: HK\$211,588,000), representing gross profit of HK\$956,070,000 (2004: HK\$529,967,000) plus the exchange gain of HK\$382,196,000 (2004: loss HK\$318,379,000) arising from the fair value of foreign exchange contracts entered to hedge the exposure of a foreign subsidiary. The exchange gain of the Bank is offset by the exchange loss of the foreign subsidiary in the consolidated profit and loss account.

### Notes to the Accounts

#### 15 每股盈利

#### 15 EARNINGS PER SHARE

每股基本盈利乃按本集團股東應佔溢利,除以年內 已發行普通股股份之加權平均數計算。

Basic earnings per share is calculated by dividing the profit attributable to equity holders of the Group by the weighted average number of ordinary shares in issue during the year.

		2005	2004
本集團股東應佔溢利 (千港元) 已發行普通股股份之加權	Profit attributable to equity holders of the Group (HK\$'000) Weighted average number of ordinary shares	980,601	760,391
平均數(千股) 每股基本盈利(每股港元)	in issue (thousands) Basic earnings per share (HK\$ per share)	1,076,479 0.91	950,122 0.80

每股攤薄盈利乃按假設轉換所有潛在攤薄普通股而 調整已發行股份加權平均數計算。年內並無攤薄潛 在普通股股份(二零零四年:1,003,163,059股,為 已發行普通股及可轉換優先股之加權平均數)。

Diluted earnings per share is calculated by adjusting weighted average number of shares outstanding to assume conversion of all dilutive potential ordinary shares. There are no dilutive potential ordinary shares during the year (2004: 1,003,163,059 shares, being the weighted average number of ordinary shares and convertible preference shares in issue).

		2005	2004
本集團股東應佔溢利 (千港元) 普通股股份及可轉換優先股之	Profit attributable to equity holders of the Group (HK\$'000) Weighted average number of ordinary shares	980,601	760,391
加權平均數(千股) 每股攤薄盈利(每股港元)	and convertible preference shares (thousands) Diluted earnings per share (HK\$ per share)	1,076,479 0.91	1,003,163 0.76

#### 16 股息 16 DIVIDEND

		2005 千港元 HK\$'000	2004 千港元 HK\$'000
中期股息每股普通股0.18港元 (二零零四年:0.14港元) 擬派末期股息每股普通股0.35港元	Interim, paid of HK\$0.18 (2004: HK\$0.14) per ordinary share Final, proposed of HK\$0.35 (2004: HK\$0.31)	201,827	146,715
(二零零四年:0.31港元)	per ordinary share	392,441	324,869
		594,268	471,584

附註: 於二零零六年三月二十一日會議上,董事宣派每 股普通股0.35港元之末期股息。有關擬派股息於 該等賬目中並非列作應付股息,惟將列作截至 二零零六年十二月三十一日止年度之保留盈餘分 Note: At a meeting held on 21 March 2006, the Directors proposed a final dividend of HK\$0.35 per ordinary share. These proposed dividend are not reflected as dividend payable in these accounts, but will be reflected as an appropriation of retained earnings for the year ending 31 December 2006.

### 17 現金及短期資金

### 17 CASH AND SHORT-TERM FUNDS

		本集	画	本銀	行
		Gro	oup	Bank	
		2005 千港元 HK\$'000	2004 千港元 HK\$'000	2005 千港元 HK\$'000	2004 千港元 HK\$'000
庫存現金及銀行同業 與其他金融機構之結存 於一個月以內到期之 銀行同業及其他	Cash and balances with banks and other financial institutions Placement with banks and other financial institutions maturity	896,402	1,420,330	831,788	912,911
金融機構存款 庫券(包括外匯	within one month Treasury bills (including	23,454,667	11,053,837	23,090,987	10,762,477
基金票據)	Exchange Fund Bills)	966,169	1,371,738	966,169	641,729
		25,317,238	13,845,905	24,888,944	12,317,117

# 18 銀行同業存款及銀行及其他金融機構貸

### 18 PLACEMENTS WITH BANKS AND ADVANCES TO BANKS AND OTHER FINANCIAL INSTITUTIONS

本集團及本銀行 **Group and Bank** 2005 2004 千港元 千港元 HK\$'000 HK\$'000 於一到十二個月到期之銀行同業 Placements with other banks and other financial 及其他金融機構存款 institutions maturing between one and twelve months 2,364,951 5,132,657 銀行同業及其他金融機構貸款總額 Gross advances to banks and other financial institutions 104,694 679,016 2,469,645 5,811,673

### 19 商業票據

### 19 TRADE BILLS

		本集團 Group		本銀 Bar	
		2005 千港元 HK\$'000	2004 千港元 HK\$'000	2005 千港元 HK\$'000	2004 千港元 HK\$'000
商業票據 減:商業票據減值 撥備	Trade bills Less: impairment allowances on trade bills	2,001,557	1,869,961	2,001,557	1,071,520
- 個別評估 (附註23) - 組合評估 (附註23) - 專項撥備 (附註23) - 一般撥備 (附註23)	<ul> <li>Individually assessed (Note 23)</li> <li>Collectively assessed (Note 23)</li> <li>Specific provision (Note 23)</li> <li>General provision (Note 23)</li> </ul>	(3,402) (5,775) -	- - - (10,715)	(3,402) (5,775) -	- - - (10,715)
MIXIX III (II) III XIIXG	deficial profision (Note 20)	1,992,380	1,859,246	1,992,380	1,060,805

# Notes to the Accounts

### 20 以公平價值經損益表入賬之金融資產(包 括持作買賣用途證券)

### 20 FINANCIAL ASSETS AT FAIR VALUE THROUGH PROFIT OR LOSS (INCLUDING TRADING SECURITIES)

本集團及本銀行 **Group and Bank** 2005 千港元 HK\$'000

債券(列入持作買賣用途證券) 一在香港上市 一非上市	Debt securities (included in trading securities):  – listed in Hong Kong  – unlisted	98 149
持作買賣用途證券總值	Total trading securities	247
以公平價值經損益表入賬之金融資產	Financial assets at fair value through profit or loss	1,690,010
以公平價值經損益表入賬之金融 資產總額(包括持作買賣用途證券)	Total financial assets at fair value through profit or loss (including trading securities)	1,690,257
上市證券市值	Market value of listed securities	1,146,573
債券包括: 所持存款證 其他債券	Included within debt securities are: Certificates of deposit held Other debt securities	385,526 1,304,731
		1,690,257
持作買賣用途證券按發行人類別如下: -中央政府及中央銀行 -公營機構 -銀行及其他金融機構 -企業	Trading securities are analysed by categories of issuers as follows:  - Central governments and central banks  - Public sector entities  - Banks and other financial institutions  - Corporate entities	211,652 200,398 483,509 794,698
		1,690,257

本集團已於二零零五年採納香港會計準則第39號。 根據香港會計準則第39號規定,由二零零五年一月 一日起,若干金融資產及金融負債需列為以公平價 值經損益表入賬之金融資產/負債。本集團於二零 零四年並無該等重列。

The Group has adopted HKAS 39 in 2005. Under the prospective adoption requirement of HKAS 39, certain financial assets and financial liabilities were designated as financial assets/liabilities at a fair value through profit or loss on 1 January 2005. There was no such re-designation in 2004.

# 21 非持作買賣用途之證券

# 21 NON-TRADING SECURITIES

	本集團 Group 2004 千港元 HK\$'000	本銀行 Bank 2004 千港元 HK\$'000
Debt securities:  - Listed in Hong Kong  - Listed outside Hong Kong  - Unlisted	144,672 627,279 1,443,665	144,672 627,279 1,442,253
	2,215,616	2,214,204
Equity securities:  - Listed in Hong Kong  - Unlisted	403,088 97,377	403,088 94,992
	500,465	498,080
Total non-trading securities	2,716,081	2,712,284
Market value of listed securities	1,175,039	1,175,039
Included within debt securities are: Certificates of deposit held Other debt securities	1,180,371 1,035,245 2,215,616	1,180,371 1,033,833 2,214,204
	- Listed in Hong Kong - Listed outside Hong Kong - Unlisted  Equity securities: - Listed in Hong Kong - Unlisted  Total non-trading securities  Market value of listed securities  Included within debt securities are: Certificates of deposit held	Group 2004

# 22 衍生金融工具

# 22 DERIVATIVE FINANCIAL INSTRUMENTS

於二零零五年十二月三十一日 At 31 December 2005		合約/名義金額 Contractual/ Notional amount 千港元 HK\$'000	本集團及本銀行 Group and Bank 公平值 資產 Fair value assets 千港元 HK\$'000	公平值 負債 Fair value liabilities 千港元 HK\$'000
1) 持作買賣用途之衍生工具 a) 外匯衍生工具 貨幣遠期/換期買賣 場外貨幣期權買賣	Derivatives held for trading     Foreign exchange derivatives     Currency forwards     OTC currency options brought and sold	24,879,928 3,310,175	32,247 5,101	(11,095) (4,428)
場外衍生工具總額	Total OTC derivatives		37,348	(15,523)
b) 利率衍生工具 利率掉期 場外利率期權 其他利率合約	b) Interest rate derivatives Interest rate swaps OTC interest rate options Other interest rate contracts	26,413,818 8,374,692 600,000	- 2,857 3,983	(161,445) (3,007) (762)
場外衍生工具總額	Total OTC derivatives	·	6,840	(165,214)
c) 股本衍生工具 股本期權	c) Equity derivatives Equity options	71,010	532	(533)
持作買賣用途衍生工具資產/ (負債)總額	Total derivative assets/(liabilities) held for trading		44,720	(181,270)
2) 持作對沖用途衍生工具 a) 指定為公平值對沖之衍生工具 利率掉期 交叉貨幣利率掉期	Derivatives held of hedging     Derivatives designated as fair value hedges     Interest rate swaps     Cross currency interest rate swaps	2,711,327 32,653	- -	24,241 (773)
持作對沖用途之衍生工具 資產/(負債)總額	Total derivative assets/(liabilities) held for hedging		_	23,468
已確認衍生工具金融 資產/(負債)總額	Total recognised derivative financial assets/(liabilities)		44,720	(157,802)

### 22 衍生金融工具(續)

資產負債表外金融工具的合約或名義金額僅為資產負 債表日業務額的指標,與其所涉及的潛在風險無大關 連。

### 22 DERIVATIVE FINANCIAL INSTRUMENTS (continued)

The contractual or notional amounts of off-balance sheet instruments provide only an indication of the volume of business outstanding at the balance sheet date and bear little relation to the underlying risks of the

			本集團		
			C	Group	
		200	5	2004	
			信貸風險		信貸風險
			加權金額		加權金額
		重置成本	Credit risk	重置成本	Credit risk
		Replacement	weighted	Replacement	weighted
		cost	amount	cost	amount
		千港元	千港元	千港元	千港元
		HK\$'000	HK\$'000	HK\$'000	HK\$'000
外滙合約	Exchange rate contracts	111,974	75,752	85,360	92,370
利率合約	Interest rate contracts	537,187	149,296	320,926	95,144
其他合約	Other contracts	533	-	1,010	_
		649,694	225,048	407,296	187,514

			本銀行 Bank			
		2009	5	2004		
			信貸風險		信貸風險	
			加權金額		加權金額	
		重置成本	Credit risk	重置成本	Credit risk	
		Replacement	weighted	Replacement	weighted	
		cost	amount	cost	amount	
		千港元	千港元	千港元	千港元	
		HK\$'000	HK\$'000	HK\$'000	HK\$'000	
外滙合約	Exchange rate contracts	111,974	75,752	80,349	80,174	
利率合約	Interest rate contracts	537,187	149,296	321,377	95,274	
其他合約	Other contracts	533	-	1,010		
		649,694	225,048	402,736	175,448	

上述資產負債表外風險項目之重置成本及加權平均信 貸風險之數額並未計入雙邊淨額結算安排。

截至二零零四年十二月三十一日,未償衍生工具合 約之名義本金額如下:

The replacement costs and credit risk weighted amounts of the off-balance sheet exposures do not take into account the effects of bilateral netting arrangement.

The notional principal amounts of outstanding derivative contracts as of 31 December 2004 were as follows:

		本集團 Group 千港元 HK\$'000	本銀行 Bank 千港元 HK\$'000
貨幣遠期	Currency forward	5,993,405	2,986,265
貨幣掉期	Currency swap	22,016,734	23,428,468
貨幣期權	Currency options	4,538,551	3,019,258
利率掉期	Interest rate swaps	35,220,123	35,120,826
利率期權	Interest rate options	8,855,728	8,855,728
股本期權	Equity options	166,910	166,910
		76,791,451	73,577,455

# 23 客戶貸款

# 23 LOANS AND ADVANCES TO CUSTOMERS

		本集團 Group		本銀 Bar	
		2005 千港元 HK\$'000	2004 千港元 HK\$'000	2005 千港元 HK\$'000	2004 千港元 HK\$'000
客戶貸款 應計利息 一個別減值	Advances to customers Accrued interest  - Individual impairment	68,299,287 321,200	60,190,657 135,778	67,158,009 312,379	44,929,735 105,850
撥備 一組合減值	allowances  – Collective impairment	(264,016)	-	(181,902)	_
養備 -專項撥備 -一般撥備	allowance  - Specific provision  - General provision	(203,808) - -	- (332,637) (492,820)	(193,197) - -	- (106,811) (379,574)
客戶貸款	Loans and advances to customers	68,152,663	59,500,978	67,095,289	44,549,200
				本集團 Group 2005 千港元 HK\$'000	本銀行 Bank 2005 千港元 HK\$'000
減值貸款分析如下: 銀行同業及其他金融機構貸款 商業票據 客戶貸款	Impaired loans are analysed as f Loans and advances to banks ar Trade bills Loans and advances to custome	nd other financial in	nstitutions	- 3,304 657,772	- 3,304 575,670
				661,076	578,974
				本集團 Group 2005 千港元 HK\$'000	本銀行 Bank 2005 千港元 HK\$'000
減值貸款總額(i) 個別減值準備 佔客戶貸款總額之百分比	Gross impaired loans (i) Impairment allowances made in As a percentage of total loans an		ans	661,076 267,418 0.9%	578,974 185,304 0.8%

### 23 客戶貸款(續)

### 23 LOANS AND ADVANCES TO CUSTOMERS (continued)

		本集團 Group	本銀行 Bank
		2004	2004
		千港元	千港元
		HK\$'000	HK\$'000
不履約貸款分析如下:	Non-performing loans are analysed as follows:		
銀行同業及其他金融機構貸款	Loans and advances to banks and other financial institutions	_	_
商業票據	Trade bills	-	-
客戶貸款	Loans and advances to customers	764,877	261,619
		764,877	261,619
		本集團	本銀行
		Group	Bank
		2004	2004
		千港元	千港元
		HK\$'000	HK\$'000
	Gross non-performing loans (ii)	764,877	261,619
專項撥備	Specific provision made in respect of such advances	332,544	106,718
佔客戶貸款總額之百分比	As a percentage of total loans and advances	1.3%	0.6%
暫記利息	Amount of interest in suspense	69,176	20,427

- 註(i) 減值貸款是因於首次確認資產後出現一件或多件對 可以可靠估計未來現金流量有影響之事件(「虧損事 件」),而導致個別出現客觀減值證據而須個別評估 的貸款。
- 註(ii) 不履約貸款指根據香港金管局規定利息已撥入暫記 賬或已停止累計利息之客戶貸款。

經採用香港會計準則第39號後,已減值貸款之利息 按其可收回金額繼續被確認,故暫記利息及不履行 貸款之概念已不適用。

於二零零五年十二月三十一日及二零零四年十二月 三十一日,本集團貸予銀行同業及其他金融機構的 款項中,沒有減值貸款/利息撥入暫記賬或已利息 撥入暫記賬或已停止累計息的貸款,亦沒有就該等 貸款提供減值準備/專項準備。

- Note (i) Impaired loans are defined as those loans having objective evidence of impairment as a result of one or more events that occurred after the initial recognition of the asset (a "loss event") and that loss event has an impact on the estimated future cash flows of the loans that can reliably estimated.
- Note (ii) Non-performing loans are loans and advances to customers on which interest is being placed in suspense or on which interest accrual has ceased under the requirement of HKMA.

Upon adoption of HKAS 39, the concepts of suspended interest and nonperforming loans are no longer relevant as interest continues to be recognised on the recoverable element of impaired loans.

There were no impaired advances to banks and other financial institutions as at 31 December 2005 nor advances on which interest is being placed in suspense or on which interest accrual has ceased as at 31 December 2004 nor were there any individual impairment allowances/specific provision made for them on these two respective dates.

# 23 客戶貸款(續)

### 23 LOANS AND ADVANCES TO CUSTOMERS (continued)

本集團	Group		個別評估 Individual assessment 千港元 HK\$'000	2005 組合評估 Collective assessment 千港元 HK\$'000	總額 Total 千港元 HK\$'000
貸款減值準備變動	Movement in impairment allowance loans and advances	es on			
於二零零五年一月一日餘額·經轉撥自收購附屬公司減值虧損(附註10)出售貸款收益撤銷不能收回之貸款收回過往年度已攤銷貸款	Transferred from acquisition of a si Impairment losses (Note 10) Gain on disposal of loans Loans written off as uncollectible Recoveries of advances written off previous years	ubsidiary	302,239 - 97,066 - (148,454) 16,567	301,751 7,822 (90,742) (6,162)	603,990 7,822 6,324 (6,162) (148,454)
匯率及其他調整 ————————————————————————————————————	Exchange and other adjustments  At 31 December 2005		267,418	(3,086)	(3,086)
扣除自:	Deducted from:		207,410	203,303	477,001
商業票據(附註19) 客戶貸款	Trade bills (Note 19) Loans and advances to customers		3,402 264,016	5,775 203,808	9,177 467,824
			267,418	209,583	477,001
本集團	Group	專項撥備 Specific provision	一般撥備 General provision	2004 總額 Total	暫停利息 Suspended interest
		千港元 HK\$'000	千港元 HK\$'000	千港元 HK\$'000	千港元 HK\$'000
呆壞賬準備變動	Movement in provision for bad and doubtful debts				
於二零零四年一月一日餘額 轉撥自收購附屬公司	Balance at 1 January 2004 Transferred from acquisition of	309,084	342,291	651,375	117,679
於損益賬扣除/(計入) (附註10)	a subsidiary Charge/(write back) to profit and loss account (Note 10)	111,812 (79,119)	100,540 57,562	212,352 (21,557)	2,594
撇銷不可收回貸款 收回過往年度撇銷貸款	Loans written off as uncollectible Recoveries of advances written off	(51,534)	-	(51,534)	(49,003)
年內利息暫停 收回暫停利息 匯率及其他調整	in previous years Interest suspended during the year Suspended interest recovered Exchange and other adjustments	42,425 - - (31)	- - - 3,142	42,425 - - 3,111	35,010 (37,137) 33
於二零零四年十二月三十一日	At 31 December 2004	332,637	503,535	836,172	69,176
扣除自: 商業票據(附註19) 客戶貸款 應計利息及其他賬項	Deducted from: Trade bills (Note 19) Loans and advances to customers Accrued interest and other accounts	- 332,544 93	10,715 492,820 –	10,715 825,364 93	
		332,637	503,535	836,172	

# 23 客戶貸款(續)

### 23 LOANS AND ADVANCES TO CUSTOMERS (continued)

本銀行	Bank		個別評估 Individual assessment 千港元 HK\$'000	2005 組合評估 Collective assessment 千港元 HK\$'000	總額 Total 千港元 HK\$'000
貸款減值準備變動	Movement in impairment allowand loans and advances	es on			
於二零零五年一月一日餘額,經 因與華比銀行香港分行合併之	重列 Balance at 1 January 2005, as res Additions through merger with Bel		98,357	179,647	278,004
增添,經重列 轉撥自收購附屬公司	Bank, Hong Kong Branch, as re Transferred from acquisition of a s		66,677	96,418	163,095
減值虧損 出售貸款收益	Impairment losses Gain on disposal of loans	ubsidiary	107,131	(70,931) (6,162)	36,200 (6,162)
撇銷不可收回貸款 收回過往年度撇銷貸款	Loans written off as uncollectible Recoveries of advances written off		(101,062)	-	(101,062)
次口地上 1 / 2 / 1 / 3 / 3 / 3 / 3 / 3 / 3 / 3 / 3 / 3	in previous years		14,201	-	14,201
於二零零五年十二月三十一日	At 31 December 2005		185,304	198,972	384,276
扣除自: 商業票據 (附註 19) 客戶貸款	Deducted from: Trade bills (Note 19) Loans and advances to customers		3,402 181,902	5,775 193,197	9,177 375,099
			185,304	198,972	384,276
本銀行	Bank	專項撥備	一般撥備	2004	暫停利息
		Specific	General	總額	Suspended
		provision 千港元	provision 千港元	Total 千港元	interest 千港元
		一たた HK\$'000	HK\$'000	HK\$'000	HK\$'000
呆壞賬準備變動	Movement in provision for bad and doubtful debts				
於二零零四年一月一日餘額 轉撥自收購附屬公司	Balance at 1 January 2004 Transferred from acquisition of a subsidiary	145,920	342,064	487,984	38,695
於損益賬(計入)/扣除	(Write back)/charge to profit and loss				
撇銷不可收回貸款 收回過往年度撇銷貸款	account  Loans written off as uncollectible  Recoveries of advances written off	(44,163) (12,617)	48,225 -	4,062 (12,617)	(12,344)
年內利息暫停	in previous years Interest suspended during the year	17,671	_	17,671	- 20,316
收回暫停利息 匯率及其他調整	Suspended interest recovered Exchange and other adjustments	- - -	_ _ _	_ _ _	(26,242) 2
於二零零四年十二月三十一日	At 31 December 2004	106,811	390,289	497,100	20,427
扣除自: 商業票據(附註19) 客戶貸款	Deducted from: Trade bills (Note 19) Loans and advances to customers	- 106,718	10,715 379,574	10,715 486,292	
應計利息及其他賬項	Accrued interest and other accounts	93	573,57 <del>4</del> -	93	
		106,811	390,289	497,100	
·				<del>-</del>	

### 24 備供銷售證券

### 24 AVAILABLE-FOR-SALE SECURITIES

		本集團 Group 2005 千港元 HK\$'000	本銀行 Bank 2005 千港元 HK\$'000
债券: 一於香港上市 一於香港以外地區上市 一非上市	Debt securities:  - listed in Hong Kong  - listed outside Hong Kong  - unlisted	607,010 4,456,407 4,561,334 9,624,751	607,010 4,456,407 4,560,579 9,623,996
股本證券: 一於香港上市 一於香港以外地區上市 一非上市	Equity securities:  - listed in Hong Kong  - listed outside Hong Kong  - unlisted	415,684 - 97,376 513,060	415,684 - 97,376 513,060
一一一一一一一一一一一一一一一一一一一一一一一一一一一一一一一一一一一一一	Total available-for-sale securities  Market value of listed securities	10,137,811	10,137,056
債券包括: 所持有之存款證 其他債券	Included within debt securities are: Certificates of deposit held Other debt securities	3,186,907 6,437,844 9,624,751	3,186,907 6,437,089 9,623,996
備供銷售證券按發行人類別 分析如下: 一中央政府及中央銀行 一公營機構 一銀行同業及其他金融機構 一企業 一其他	Available-for-sale securities are analysed by categories of issuers as follows:  - Central governments and central banks  - Public sector entities  - Banks and other financial institutions  - Corporate entities  - Others	406,779 564,497 3,575,785 5,589,199 1,551	406,779 564,497 3,575,785 5,589,199 796

因香港會計準則第39號之過渡性規定須自二零零五年一月一日起之未來期間採納,故本集團於二零零四年概無劃分任何投資證券為備供銷售證券。

The Group did not classify any investment securities as available-for-sale securities in 2004 as prospective adoption from the period beginning from 1 January 2005 is required under the transitional provision of HKAS 39

# 25 持至到期證券

# 25 HELD-TO-MATURITY SECURITIES

		本集團 Group		本銀行 Bank	
		2005 千港元 HK\$'000	2004 千港元 HK\$'000	2005 千港元 HK\$'000	2004 千港元 HK\$'000
債券: 一於香港上市 一於香港以外地區上市 一非上市證券	Debt securities:  - Listed in Hong Kong  - Listed outside Hong Kong  - Unlisted	836,232 2,245,267	1,118,293 4,300,998 7,627,751	836,232 2,246,536	1,118,293 4,300,998 5,749,965
持至到期證券總額	Total held-to-maturity securities	3,081,499	13,047,042	3,082,768	11,169,256
上市證券之市值	Market value of listed securities	837,923	5,597,201	837,923	5,597,201
債券包括: 所持之存款證 其他債券	Included within debt securities are: Certificates of deposit held Other debt securities	1,327,971 1,753,528	5,384,156 7,662,886	1,327,971 1,754,797	5,384,156 5,785,100
		3,081,499	13,047,042	3,082,768	11,169,256
持至到期之證券按發行者 之分析如下: -中央政府及 中央銀行 -公營機構 -銀行同業及其他 金融機構 -企業	Held-to-maturity securities are analysed by issuer as follows:  - Central governments and central banks  - Public sector entities  - Banks and other financial institutions  - Corporate entities	263,523 254,002 1,675,994 887,980	2,095,521 - 3,915,023 7,036,498	263,523 254,002 1,675,994 889,249	486,105 - 3,915,023 6,768,128
		3,081,499	13,047,042	3,082,768	11,169,256

# Notes to the Accounts

### 26 聯營公司投資

### **26 INVESTMENT IN AN ASSOCIATE**

			集團 Group
		2005 千港元 HK\$'000	· 2004 千港元 HK\$'000
應佔淨資產	Share of net assets	28,484	28,332
			≾銀行 Bank
		2005 千港元 HK\$'000	2004 千港元 HK\$'000
投資按成本列值,非上市股份	Investment at cost, unlisted shares	14,508	14,508

本集團於其主要聯營公司之權益,該些聯營公司為非上市,如下:

The Group's interest in its principal associate, which is unlisted is as follows:

名稱 Name	註冊成立地區 Country of incorporation	資產 Assets 千港元 HK\$'000	負債 Liabilities 千港元 HK\$'000	收入 Revenues 千港元 HK\$'000	溢利/(虧損) Profit/(loss) 千港元 HK\$'000	持有權益 百分比 % Interest held
二零零五年 2005 中國平安保險 (香港) 有限公司 China Ping An Insurance (Hong Kong) Company Limited	香港 Hong Kong	39,541	11,057	4,401	260	25%
二零零四年 2004 中國平安保險 (香港) 有限公司 China Ping An Insurance (Hong Kong) Company Limited	香港 Hong Kong	40,265	11,933	6,290	2,513	25%
太平保險有限公司(於二零零四年十一月, 本銀行之股權已由24.9%攤薄至12.45%) The Tai Ping Insurance Company, Limited (In November 2004, the Bank's equity interest has been diluted from 24.9% to 12.45%)	中華人民共和國 (「中國」) People's Republic of China ("PRC")	_	_	6,237	(43,738)	12.45%
		40,265	11,933	12,527	(41,225)	

中國平安保險(香港)有限公司在香港從事一般保險業務。本集團擁有200,000股每股100港元之普通股。

China Ping An Insurance (Hong Kong) Company Limited engages in general insurance business in Hong Kong. The Group held 200,000 ordinary shares of HK\$100 each.

# 27 無形資產

# 27 INTANGIBLE ASSETS

本集團	Group	商譽 Goodwill 千港元 HK\$'000	電腦軟件 Computer software 千港元 HK\$'000	交易權 Trading rights 千港元 HK\$'000	合計 Total 千港元 HK\$'000
成本	Cost				
於二零零五年一月一日 添置(附註(i), (ii)及(iii))	At 1 January 2005 Additions (Note (i), (ii) and (iii))	1,019,239 67,392	129,235 54,650	6,900 -	1,155,374 122,042
於二零零五年十二月三十一日	At 31 December 2005	1,086,631	183,885	6,900	1,277,416
 累積折舊	Accumulated amortisation				
於二零零五年一月一日 年內攤銷	At 1 January 2005 Charge for the year	148,725 -	3,590 39,242	5,005 -	157,320 39,242
於二零零五年十二月三十一日	At 31 December 2005	148,725	42,832	5,005	196,562
	Net book value				
於二零零五年十二月三十一日	At 31 December 2005	937,906	141,053	1,895	1,080,854
於二零零四年十二月三十一日	At 31 December 2004	870,514	125,645	1,895	998,054
			商譽	電腦軟件 Computer	合計
本銀行	Bank		Goodwill 千港元 HK\$'000	software 千港元 HK\$'000	Total 千港元 HK\$'000
<b>本銀行</b> 成本	<b>Bank</b> Cost		千港元	千港元	千港元
		Belgian Bank,	千港元	千港元	千港元
成本 於二零零五年一月一日 因與華比銀行香港分行合併 之增添	Cost  At 1 January 2005  Additions through merger with  Hong Kong Branch  Additions (Note (i))	Belgian Bank,	千港元 HK\$'000 709,957	千港元 HK\$'000 129,235	千港元 HK\$'000 839,192 39,374
成本 於二零零五年一月一日 因與華比銀行香港分行合併 之增添 添置(附註(i))	Cost  At 1 January 2005  Additions through merger with  Hong Kong Branch  Additions (Note (i))	Belgian Bank,	千港元 HK\$'000 709,957 39,374	千港元 HK\$'000 129,235 - 54,650	千港元 HK\$'000 839,192 39,374 54,650
成本 於二零零五年一月一日 因與華比銀行香港分行合併 之增添 添置(附註(i))  於二零零五年十二月三十一日 累積攤銷 於二零零五年一月一日 因與華比銀行香港分行合併 之增添	Cost  At 1 January 2005 Additions through merger with Hong Kong Branch Additions (Note (i))  At 31 December 2005  Accumulated amortisation At 1 January 2005 Additions through merger with Belling Kong Branch		千港元 HK\$'000 709,957 39,374	千港元 HK\$'000 129,235 - 54,650 183,885 	千港元 HK\$'000 839,192 39,374 54,650 933,216 
成本 於二零零五年一月一日 因與華比銀行香港分行合併 之增添 添置(附註(i))  於二零零五年十二月三十一日 累積攤銷  於二零零五年一月一日 因與華比銀行香港分行合併 之增添 年內攤銷	Cost  At 1 January 2005 Additions through merger with Hong Kong Branch Additions (Note (i))  At 31 December 2005  Accumulated amortisation At 1 January 2005 Additions through merger with Bethong Kong Branch Charge for the year		千港元 <b>HK\$'000</b> 709,957  39,374  -  749,331	千港元 <b>HK\$'000</b> 129,235  54,650  183,885	千港元 HK\$'000 839,192 39,374 54,650 933,216 127,832 9,420 39,242
成本 於二零零五年一月一日 因與華比銀行香港分行合併 之增添 添置(附註(i))  於二零零五年十二月三十一日 累積攤銷 於二零零五年一月一日 因與華比銀行香港分行合併 之增添	Cost  At 1 January 2005 Additions through merger with Hong Kong Branch Additions (Note (i))  At 31 December 2005  Accumulated amortisation At 1 January 2005 Additions through merger with Bethong Kong Branch Charge for the year		千港元 HK\$'000 709,957 39,374 - 749,331 	千港元 HK\$'000 129,235 - 54,650 183,885 	千港元 HK\$'000 839,192 39,374 54,650 933,216 
成本 於二零零五年一月一日 因與華比銀行香港分行合併 之增添 添置(附註(i)) 於二零零五年十二月三十一日 累積攤銷 於二零零五年一月一日 因與華比銀行香港分行合併 之增添 年內攤銷 於二零零五年十二月三十一日  賬面淨值	Cost  At 1 January 2005 Additions through merger with Hong Kong Branch Additions (Note (i))  At 31 December 2005  Accumulated amortisation At 1 January 2005 Additions through merger with Be Hong Kong Branch Charge for the year  At 31 December 2005  Net book value		千港元 <b>HK\$'000</b> 709,957  39,374  -  749,331	千港元 <b>HK\$'000</b> 129,235  54,650  183,885	千港元 HK\$'000 839,192 39,374 54,650 933,216 127,832 9,420 39,242
成本 於二零零五年一月一日 因與華比銀行香港分行合併 之增添 添置(附註(i))  於二零零五年十二月三十一日 累積攤銷 於二零零五年一月一日 因與華比銀行香港分行合併 之增添 年內攤銷 於二零零五年十二月三十一日	Cost  At 1 January 2005 Additions through merger with Hong Kong Branch Additions (Note (i))  At 31 December 2005  Accumulated amortisation At 1 January 2005 Additions through merger with Bethong Kong Branch Charge for the year  At 31 December 2005  Net book value At 31 December 2005		千港元 <b>HK\$'000</b> 709,957  39,374  -  749,331	千港元 <b>HK\$'000</b> 129,235  54,650  183,885	千港元 HK\$'000 839,192 39,374 54,650 933,216 127,832 9,420 39,242

# Notes to the Accounts

#### 27 無形資產(續)

#### 附註:

- 綜合業務網絡系統於二零零五年十月進行升級,直 接成本包括軟件開發顧問費及僱員成本,並確認為 截至二零零五年十二月三十一日之無形資產。
- 於二零零五年八月十二日,本集團已完成收購華商 銀行。收購成本超出華商銀行於收購日期之淨資產 公平值之超出部分於綜合資產負債表內確認為商譽。
- (iii) 於收購華比銀行之買賣協議第7.13節,當中協定買 方(本銀行)須向賣方(富通銀行)支付於税務契據生 效期 間華比銀行之債項之債務人所付款額與買方(本 銀行)所付金額之差額。税務契據第2.1.2條訂明賣 方(富通銀行)將向買方(本銀行)支付於完成日期或 之前所賺取、應計或收取之收入、溢利或收益所產 生之税務負債。商譽為華比銀行之債項支付之金額, 與根據税務契據收取之金額之間之差額。
- 包含商譽的現金生產單位之減值測試 本集團按業務分部分配商譽予可辦別的現金生產單 位如下:

### 27 INTANGIBLE ASSETS (continued)

#### Notes:

- The Core banking system was upgraded in October 2005 with direct costs including software development consultancy fees and employee costs recognised as intangible asset as at 31 December 2005.
- The Group has completed the acquisition of Chinese Mercantile Bank on 12 August 2005. The excess of the acquisition cost over the fair value of the net assets of Chinese Mercantile Bank at the date of acquisition is recognised as goodwill on the consolidated balance sheet.
- In the sale and purchase agreement of the acquisition of Belgian Bank, Hong Kong Branch section 7.13, it was agreed that the purchaser (our bank) shall pay to the seller (Fortis Bank) the difference between the payment by the debtor of Belgian Bank's debt and the amount paid by purchaser (our bank) during the period while the tax deed is in effect. The clause 2.1.2 of the tax deed stipulated that the seller (Fortis Bank) will pay to the purchaser (our bank) the tax liability which has arisen in respect of income, profits or gains earned, accrued or received on or before the completion date. The goodwill represents the difference between amount paid on Belgian Bank's debts and the amount received from tax deeds.
- Impairment tests for cash-generating units containing goodwill Goodwill is allocated to the Group's cash-generating units (CGU) identified according to business segment as follows:

		2005 千港元 HK\$'000	2004 千港元 HK\$'000
企業銀行 商業銀行 零售銀行 其他	Corporate Banking Commercial Banking Retail Banking Others	585,715 192,836 118,191 41,164	585,715 176,575 108,224
		937,906	870,514

現金生產單位的可收回金額則根據使用價值計算。 計算方法按照管理層已核准的5年財務預算的現金 流估計。超過5年期間的現金流按下述的估計利率 作推斷。增長率不可超過該現金生產單位所經營業 務的長期平均增長率。

用於計算使用價值的折扣率為10%及長期增長率為 13%。

管理層根據過往及預計市場發展以決定預算財務表 現。加權平均增長率與行業報告的預測是一致的。

The recoverable amount of the CGU is determined based on value-inuse calculations. These calculations use cash flow projections based on financial budgets approved by management covering a five-year period. Cash flows beyond the five-year period are extrapolated using the estimate rates stated below. The growth rate does not exceed the long-term average growth rate for the business in which the CGU operates.

The discount rate used for value-in-use calculations is 10% and the longterm growth rate is 13%.

Management determined the budgeted financial performance based on past performance and its expectation for market development. The weighted average growth rates used are consistent with the forecasts included in industry reports.

# 28 物業及設備

# 28 PROPERTY, PLANT AND EQUIPMENT

本集團 Group

	釗	B行房產及物業 Bank premises and properties 千港元 HK\$'000	租賃物業裝修 Leasehold improvements 千港元 HK\$'000	傢俬及設備 Furniture and equipment 千港元 HK\$'000	總計 Total 千港元 HK\$'000
成本值或估值	Cost or valuation				
於二零零五年一月一日 重新分類 自附屬公司收購(附註42) 添置 重估(附註i) 出售	At 1 January 2005 Reclassification Acquired from a subsidiary (Note 42 Additions Revaluation (Note i) Disposals	248,200 (229,277) 2) 98,810 - 26,186 (5,683)	115,206 - - 39,381 - (9,974)	213,084 - 8,490 21,095 - (23,655)	576,490 (229,277) 107,300 60,476 26,186 (39,312)
於二零零五年十二月三十一日	At 31 December 2005	138,236	144,613	219,014	501,863
累積折舊及減值	Accumulated depreciation and impairment				
於二零零五年一月一日 自附屬公司收購 (附註42) 年內扣除 重估 出售	At 1 January 2005 Acquired from a subsidiary (Note 42) Charge for the year Revaluation Disposals	35,131 2,481 (3,417)	86,266 - 11,962 (9,995)	168,096 7,737 14,563 (22,303)	254,362 42,868 29,006 (35,715)
於二零零五年十二月三十一日	At 31 December 2005	34,195	88,233	168,093	290,521
	Net book value				
於二零零五年十二月三十一日	At 31 December 2005	104,041	56,380	50,921	211,342
於二零零四年十二月三十一日	At 31 December 2004	155,171	28,940	44,988	229,099
上述資產成本或估值 分析如下:	The analysis of cost or valuation of the above assets is as follows:				
於二零零五年十二月三十一日 按成本計 按二零零五年十二月之 專業估值	At 31 December 2005 At cost At professional valuation in December 2005	138,236	144,613	219,014	363,627 138,236
		138,236	144,613	219,014	501,863
於二零零四年十二月三十一日 按成本計 按二零零四年十二月之 專業估值	At 31 December 2004 At cost At professional valuation in December 2004	- 155,171	115,206	213,084	328,290 155,171
		155,171	115,206	213,084	483,461

# 28 物業及設備(續)

# 28 PROPERTY, PLANT AND EQUIPMENT (continued)

本銀行 Bank

		千港元 HK\$'000	equipment 千港元 HK\$'000	Total 千港元 HK\$'000
成本值或估值 Cost or valuation				
於二零零五年一月一日 At 1 January 2005 重新分類 Reclassification 因與華比銀行香港分行合併 Additions through merger with	248,200 (229,277)	80,211	127,671 -	456,082 (229,277)
之增添 Belgian Bank, Hong Kong Br 添置 Additions 重估(附註i) Revaluation (Note i)	ranch – 572	34,995 39,381 –	85,066 20,189	120,061 59,570 572
出售 Disposals	_	(9,974)	(19,512)	(29,486)
於二零零五年十二月三十一日 At 31 December 2005	19,495	144,613	213,414	377,522
累積折舊及減值 Accumulated depreciation and impairment				
於二零零五年一月一日 At 1 January 2005 因與華比銀行香港分行合併 Additions through merger with	-	62,489	92,291	154,780
之增添 Belgian Bank, Hong Kong Br 年內扣除 Charge for the year	ranch – 885	23,777 11,962	75,458 14,525	99,235 27,372
重估 Revaluation 出售 Disposals	-	(9,995)	(18,417)	(28,412)
於二零零五年十二月三十一日 At 31 December 2005	885	88,233	163,857	252,975
賬面淨值 Net book value				
於二零零五年十二月三十一日 At 31 December 2005	18,610	56,380	49,557	124,547
於二零零四年十二月三十一日 At 31 December 2004	155,171	17,722	35,380	208,273
上述資產成本或估值 The analysis of cost or valuation of above assets is as follows:	of the			
於二零零五年十二月三十一日 At 31 December 2005 按成本計 At cost 按二零零五年十二月之 At professional valuation in	-	144,613	213,414	358,027
專業估值 December 2005	19,495	-	=	19,495
	19,495	144,613	213,414	377,522
於二零零四年十二月三十一日 At 31 December 2004 按成本計 At cost 按二零零四年十二月之 At professional valuation in		80,211	127,671	207,882
專業估值 December 2004	155,171			155,171
	155,171	80,211	127,671	363,053

### Notes to the Accounts

### 28 物業及設備(續)

#### 附註:

銀行房產於二零零五年十二月三十一日根據由獨立 專業估值師A.G.Wilkinson & Associates所作出之公 開市場估值進行重估。附屬公司之房產已於二零零 五年八月十二日根據由獨立物業顧問深圳市國眾聯 資產評估土地房地產估價諮詢有限公司所作出之公 開市場估值進行重估。

### 29 租賃土地權益

本集團於租賃土地之權益相當於經營租約及其賬面 淨值分析如下:

### 28 PROPERTY, PLANT AND EQUIPMENT (continued)

#### Note:

The bank premises were revalued at 31 December 2005 based on the open (i) market value by A.G. Wilkinson & Associates, an independent professional valuer. The subsidiary's premises were revalued on 12 August 2005 based on the open market value by Shenzhen GJL Real Estate Asset Evaluation and Consultation Co. Ltd, independent property consultant.

#### 29 LEASEHOLD LAND AND LAND USE RIGHTS

The Group's interest in leasehold land and land use rights represent operating leases and their net book value are analysed as follows:

			及本銀行 and Bank
		2005 千港元 HK\$'000	2004 千港元 HK\$'000
在香港,按下列年期持有: 一租期超過50年 一租期在10至50年之間	In Hong Kong, held on:  – Leases over 50 years  – Leases between 10 to 50 years	76,096 15,608	77,045 15,984
		91,704	93,029

#### 30 於附屬公司之投資

#### **30 INVESTMENT IN SUBSIDIARIES**

			銀行 ank
		2005 千港元 HK\$'000	2004 千港元 HK\$'000
投資,按成本值非上市股份	Investment at cost, unlisted shares	3,318,639	2,711,204

本銀行於二零零五年八月十二日以710,717,000港元之成 本收購華商銀行100%權益,該成本以現金及配發股份 之方式支付(附註42)。

The bank acquired 100% interest of Chinese Mercantile Bank on 12 August 2005 for a cost of HK\$710,717,000, which was satisfied by cash and allotment of shares (Note 42).

### 30 於附屬公司之投資(續)

### 30 INVESTMENTS IN SUBSIDIARIES (continued)

以下為本銀行於二零零五年十二月三十一日持有 之附屬公司:

The following is a list of subsidiaries held by the Bank at 31 December 2005:

公司名稱 Name	註冊成立地點 Place of incorporation	主要業務 Principal activities	持有已發行股份/ 註冊資本之詳情 Particulars of issued shares held/Registered Capital		之權益 st held 2004
華商銀行 <sup>#Δ</sup> Chinese Mercantile Bank <sup>#Δ</sup>	中華人民共和國 People's Republic of China	非人民幣銀行業務 Non-Renminbi banking business	85,300,000美元 US\$85,300,000	100%	-
工銀亞洲金業有限公司 ICBC (Asia) Bullion Company	香港 Hong Kong	不活躍 Inactive	6,000,000股每股面值 1港元之普通股 6,000,000 ordinary shares	100%	100%
Limited 工銀亞洲期貨有限公司 ICBC (Asia) Futures Limited	香港 Hong Kong	不活躍 Inactive	of HK\$1 each 26,000,000股每股面值 1港元之普通股 26,000,000 ordinary shares	100%	100%
ICBC (Asia) Nominee Limited	香港	提供代理人服務	of HK\$1 each 100股每股面值100港元 之普通股	100%	100%
- Al T. W. T. Y. T. D. S.	Hong Kong	Provision of nominee services	100 ordinary shares of HK\$100 each	1000/	1000/#
工銀亞洲証券有限公司 ICBC (Asia) Securities Limited	香港 Hong Kong	提供證券經紀服務 Provision of securities brokerage services	12,000,000股每股面值1港元 之普通股 12,000,000 ordinary shares of HK\$1 each	100%	100%*
ICBC (Asia) Wa Pei Nominees Limited	香港 Hong Kong	不活躍 Inactive	100股每股面值1港元 之普通股 100 ordinary shares of HK\$1 each	100%	100%*
ICBC Asia Wa Pei Limited	比利時 Belgium	不活躍 Inactive	415,879股每股面值 580.18歐元之普通股 415,879 ordinary shares	100%	100%
ICBCA (C.I.) Limited	開曼群島 Cayman Islands	發行債券之特設公司 Being a special-purpose vehicle for bond issuance	of EUR580.18 each  1股每股面值1美元 之普通股  1 ordinary share of US\$1 each	100%	100%
友聯中國業務管理有限公司	英屬維爾京群島	管理本銀行之內地減值 貸款組合	1股每股面值1美元 之普通股	100%	100%
UB China Business Management Co. Ltd.	British Virgin Islands	Management of the Bank's PRC Impaired Loan Portfolic	1 ordinary share		

- 股份由本銀行間接持有
- # 並非由羅兵咸永道會計師事務所審核之公司 Δ 外商獨資企業

- Share held indirectly by the Bank
- Company not audited by PricewaterhouseCoopers
- Δ Foreign-owned enterprise

### 31 客戶存款

### 31 DEPOSITS FROM CUSTOMERS

			本集團 Group		行 nk	
		<b>2005</b> 200 千港元 千港 <b>HK\$'000</b> HK\$'0			2004 千港元 HK\$'000	
活期存款及 往來戶口 儲蓄存款 定期及通知存款	Demand deposits and current accounts Saving deposits Time, call and notice deposits	2,992,817 8,839,142 49,158,189	3,415,738 10,843,446 41,798,985	2,981,215 8,840,286 54,653,960	1,288,495 4,503,618 32,844,344	
		60,990,148	56,058,169	66,475,461	38,636,457	

### 32 已發行債券

### 32 DEBT SECURITIES IN ISSUE

			集團 oup
美元固定利率票據:	US\$ fixed rate note:	2005 千港元 HK\$'000	2004 千港元 HK\$'000
- 通過損益以反映公平價值 - 以攤銷成本	<ul><li>At fair value through profit or loss</li><li>At amortised cost</li></ul>	2,978,615 -	- 3,095,423

於二零零四年九月,本銀行之全資附屬公司ICBCA (C.I.) Limited發行總本金額為400,000,000美元之票據,年息票 率4.125%,並於二零零九年九月十六日到期。有關票據 由本銀行無條件及不可撤回擔保。

In September 2004, ICBCA (C.I.) Limited, a wholly-owned subsidiary of the Bank, issued notes with an aggregate principal amount of US\$400,000,000 at coupon rate of 4.125% per annum maturing on 16 September 2009. The notes are unconditionally and irrevocably guaranteed by the Bank.

### 33 遞延税項

遞延税項採用負債法就暫時差額按主要税率17.5% 計算(二零零四年: 17.5%)。

遞延税項資產/(負債)之變動如下:

### 33 DEFERRED INCOME TAX

Deferred income tax is calculated in full on temporary differences under the liability method using a principal taxation rate of 17.5% (2004: 17.5%).

The movement on the deferred income tax assets/(liabilities) account is as follows:

		本集團		本銀	行
		Group		Bar	nk
		2005	2004	2005	2004
		千港元	千港元	千港元	千港元
		HK\$'000	HK\$'000	HK\$'000	HK\$'000
於一月一日,如前匯報	At 1 January, as previously				
	reported	27,403	8,026	7,990	8,026
會計政策變更之影響	Effect of changes in accounting				
	policies	(36,250)	-	(37,800)	_
於一月一日,重報	At 1 January, as restated	(8,847)	8,026	(29,810)	8,026
通過合併華比銀行香港分行	Additions through merger with				
增加,重報	Belgian Bank, Hong Kong Branch,				
	restated	-	_	20,963	_
轉撥自收購附屬公司	Transferred from acquisition of a				
	subsidiary	-	17,565	-	_
在損益表支賬(附註12)	Charged to profit and loss				
	account (Note 12)	(23,790)	(14,448)	(23,790)	(16,296)
在權益記賬	Credited to equity	27,838	16,260	27,838	16,260
於十二月三十一日	At 31 December	(4,799)	27,403	(4,799)	7,990

# Notes to the Accounts

### 33 遞延税項(續)

### 33 DEFERRED INCOME TAX (continued)

年內權益記賬之遞延税項項如下:

The deferred income tax credited to equity during the year is as follows:

		本集團	及本銀行
		Group a	nd Bank
		2005	2004
		千港元	千港元
		HK\$'000	HK\$'000
股東權益之公平值儲備	Fair value reserves in shareholders' equity		_
-銀行房產(附註38)	- Bank premises (Note 38)	(50)	1,743
-備供銷售之金融資產(附註38)	<ul> <li>Available-for-sale financial assets (Note 38)</li> </ul>	30,092	-
一非持作買賣用途之證券(附註38)	<ul> <li>Non-trading securities (Note 38)</li> </ul>	(2,204)	14,517
		27,838	16,260

年內遞延稅項資產及負債(與同一稅務機關之結餘 抵銷前)之變動如下:

The movements in deferred tax assets and liabilities (prior to offsetting of balances within the same taxation jurisdiction) during the year are as follows:

#### 遞延税項資產

#### Deferred income tax assets

本集團 Group

> 組合減值撥備/ 一般撥備

			impairment ances/ provision	/ Investment		加速税項折舊 Accelerated tax depreciation		總額 Total	
		2005 千港元 HK\$'000	2004 千港元 HK\$'000	2005 千港元 HK\$'000	2004 千港元 HK\$'000	2005 千港元 HK\$'000	2004 千港元 HK\$'000	2005 千港元 HK\$'000	2004 千港元 HK\$'000
於一月一日, 如前匯報 會計政策變更 之影響	At 1 January, as previously reported Effect of changes in accounting policies	60,429 (35,312)	43,698 –	13,060 (24,150)	-	11,090	-	84,579 (59,462)	43,698 -
於一月一日,重報 於合併華比銀行 香港分行後轉撥 至遞延所得税項 負債	At 1 January, as restated Transferred to deferred income tax liabilities after merger of Belgian bank, Hong Kong Branch	25,117	43,698	(11,090)	-	11,090	-	25,117	43,698
轉撥自收購 附屬公司 在損益表(支賬)/ 記賬 在權益記賬	Transferred from acquisition of a subsidiary (Charged)/credited to profit and loss account Credited to equity	- (13,499) -	7,370 9,361 –	- 27,888	- 13,060	- - -	10,195 895 –	- (13,499) 27,888	17,565 10,256 13,060
於十二月三十一日	At 31 December	11,618	60,429	16,798	13,060	-	11,090	28,416	84,579

### 33 遞延税項(續)

### 33 DEFERRED INCOME TAX (continued)

本銀行 Bank

組合減值撥備/ 一般撥備

		allowa	impairment ances/ provision	Invest	投資重估儲備 Investment revaluation reserves		額 al
		2005 千港元 HK\$'000	2004 千港元 HK\$'000	2005 千港元 HK\$'000	2004 千港元 HK\$'000	2005 千港元 HK\$'000	2004 千港元 HK\$'000
於一月一日, 如前匯報 會計政策變更 之影響	At 1 January, as previously reported Effect of changes in accounting policies	52,106 (36,862)	43,698 -	13,060 (24,150)	-	65,166 (61,012)	43,698 -
於一月一日, 重報 通過合併 華比銀行香港 分行增加	At 1 January, as restated Additions through merger with Belgian Bank, Hong Kong	15,244	43,698	(11,090)	-	4,154	43,698
在損益表(支賬)/記賬	Branch (Charged)/credited to profit and loss account Credited to equity	9,873	8,408	- - 27,888	- 13,060	9,873 (13,499) 27,888	8,408 13,060
於十二月三十一日		11,618	52,106	16,798	13,060	28,416	65,166

### 遞延税項負債

### Deferred income tax liabilities

本集團及本銀行 Group and Bank

<b>一个</b>	dioup and Bank	Bank p	重估儲備 remises on reserve 2004 千港元 HK\$'000	Inves	估儲備 tment on reserves 2004 千港元 HK\$'000	加速税 <sup>3</sup> Accelera deprec 2005 千港元 HK\$'000	ted tax	總籍 Tot 2005 千港元 HK\$'000	
於一月一日, 如前匯報 會計政策變更 之影響	At 1 January, as previously reported Effect of changes in accounting policies	23,461 (23,212)	25,204 -	-	1,457 -	33,715	9,011	57,176 (23,212)	35,672
於一月一日,重報 轉撥自遞延 税項資產/ 通過合併 華比銀行香港 分行增加 在損益表支賬 在權益支賬/記賬	At 1 January, as restated Transfer from deferred income tax asset/Additions through merger of Belgian Bank, Hong Kong Branch Charged to profit and loss account Debited/(Credited) to equity	249 - - 50	25,204 - (1,743)	-	1,457 - (1,457)	33,715 (11,090) 10,291	9,011	33,964 (11,090) 10,291 50	35,672 - 24,704 (3,200)
於十二月三十一日	At 31 December	299	23,461	-	-	32,916	33,715	33,215	57,176

### 33 遞延税項(續)

於資產負債表列賬之金額包括:

遞延税項資產及負債只有對現行税項資產及負債有 合法權利抵銷及遞延税項為同一税務機關下,才作 出抵銷。以下是在綜合資產負債表抵銷後之金額。

### 33 DEFERRED INCOME TAX (continued)

The amounts shown in the balance sheet include the following:

Deferred income tax assets and liabilities are offset when there is a legally enforceable right to set off current tax assets against current tax liabilities and when the deferred income taxes relate to the same fiscal authority. The following amounts, determined after appropriate offsetting, are shown in the consolidated balance sheet.

		本 <b>身</b> Gro	美 <b>国</b> Dup	本銀 Bar	
		2005 千港元 HK\$'000	2004 千港元 HK\$'000	2005 千港元 HK\$'000	2004 千港元 HK\$'000
遞延税項資產 遞延税項負債	Deferred income tax assets Deferred income tax liabilities	28,416 (33,215)	84,579 (57,176)	28,416 (33,215)	65,166 (57,176)
		(4,799)	27,403	(4,799)	7,990
		本身 Gro	美 <b>国</b> Dup	本銀 Bar	
		2005 千港元 HK\$'000	2004 千港元 HK\$'000	2005 千港元 HK\$'000	2004 千港元 HK\$'000
超過十二個月後收回之遞延税項資產	Deferred income tax assets to be recovered after more than 12 months	28,416	84,579	28,416	65,166
超過於十二個月後償還 之遞延税項負債	Deferred income tax liabilities to be settled after more than 12 months	(22,261)	(51,367)	(22,261)	(51,367)

# Notes to the Accounts

### 34 與集團成員公司之結餘

# (a) 以下為資產負債表項目中與最終控股公司之結餘:

### 34 BALANCES WITH GROUP COMPANIES

(a) Included in the following balance sheet captions are balances with the ultimate holding company:

		本集	<b>美</b> 團	本銀	<b>!</b> 行
		Gro	•	Bar	
		2005 千港元 HK\$'000	2004 千港元 HK\$'000	2005 千港元 HK\$'000	2004 千港元 HK\$'000
資產負債表項目	On-balance sheet				
現金及短期資金 一個月內到期之 銀行同業及其他金融	Cash and short-term funds Placements with banks and other financial institutions maturing				
機構之存款 庫存現金及銀行同業	within one month  Cash and balances with banks and	1,946,048	1,278,235	1,628,273	1,278,235
與其他金融機構之結存	other financial institutions	59,017	58,121	52,983	58,121
		2,005,065	1,336,356	1,681,256	1,336,356
一至十二個月內到期之 銀行同業及其他 金融機構之存款 其他資產	Placements with banks and other financial institutions maturing between one and twelve months Other assets	2,364,951 87,729	4,691,603 84,617	2,364,951 87,729	4,691,603 84,617
		4,457,745	6,112,576	4,133,936	6,112,576
銀行同業及其他金融 機構之存款及結餘 已發行存款證 其他負債	Deposits from banks and other financial institutions Certificates of deposit issued Other liabilities	20,513,379 3,877,550 240,982	15,134,478 3,887,100 156,840	19,737,869 3,877,550 240,982	15,134,478 3,887,100 156,840
		24,631,911	19,178,418	23,856,401	19,178,418
借入資本	Loan capital	5,338,775	5,348,229	5,338,775	5,348,229

附註:銀行同業及其他金融機構之存款及結餘包括 一筆為數11,826,528,000港元(二零零四年: 11,109,332,000港元)之款項,乃最終控股公司授予本銀行作營運資金用途之備 用信貸1,575,000,000美元(二零零四年: 1,635,000,000美元)中已被動用之數額。 Note: Included in deposits and balances of banks and other financial institutions is an amount of HK\$11,826,528,000 (2004: HK\$11,109,332,000) representing utilisation of a standby credit facility of US\$1,575,000,000 (2004: US\$1,635,000,000) granted by the ultimate holding company to the Bank for working capital purposes.

# Notes to the Accounts

### 34 與集團成員公司之結餘(續)

### 34 BALANCES WITH GROUP COMPANIES (continued)

(a) 以下為資產負債表項目中與最終控股公 司之結餘:(續)

(a) Included in the following balance sheet captions are balances with the ultimate holding company: (continued)

本集團及本銀行

		Group a	Group and Bank	
		2005 千港元 HK\$'000	2004 千港元 HK\$'000	
資產負債表外項目	Off-balance sheet			
外匯合約一合約金額	Foreign exchange contracts – contractual amount	6,124,861	5,559,672	
利率掉期-名義數額	Interest rate swaps – notional principal	7,766,655	7,946,905	
外幣期權一合約金額 一買入期權 一出售期權	Currency options – contractual amount – options purchased – options written	44,966 -	- -	
		44,966	_	
利率期權一合約金額 一買入期權 一出售期權	Interest rate options – contractual amount – options purchased – options written	994,623 1,645,751	797,307 1,807,902	
		2,640,374	2,605,209	
一年內到期之其他承擔 一透支信貸	Other commitments with maturity within 1 year – overdraft facility	2,753,061	1,010,646	

(b) 以下為資產負債表項目中與其他同系附 屬公司之結餘:

(b) Included in the following balance sheet captions are balances with fellow subsidiaries:

		Group ar	Group and Bank	
		2005 千港元 HK\$'000	2004 千港元 HK\$'000	
資產負債表項目	On-balance sheet			
其他資產	Other assets	3,023	3,499	
銀行同業及其他金融 機構之存款 客戶存款 其他負債	Deposits from banks and other financial institutions Deposits from customers Other liabilities	112,555 267,787 5,394	103,334 444,967 1,565	
		385,736	549,866	
資產負債表外項目	Off-balance sheet			
外匯合約一合約金額	Foreign exchange contracts – contractual amount	-	30,954	
利率掉期-名義數額	Interest rate swaps – notional principal	301,673	255,771	

本集團及本銀行

# Notes to the Accounts

### 34 與集團成員公司之結餘(續)

### (c) 以下為資產負債表項目中與本銀行附屬 公司之結餘:

### 34 BALANCES WITH GROUP COMPANIES (continued)

(c) Included in the following balance sheet captions are balances with subsidiaries of the Bank:

		本銀行 Bank	
		2005 千港元 HK\$'000	2004 千港元 HK\$'000
資產負債表項目	On-balance sheet		
由友聯中國業務管理發行、 於資產負債表列作「持至 到期之證券」之優先履約票據	Senior PLNs issued by UBCBM included in the balance sheet under "Held-to-maturity securities"	1,269	101,969
其他資產	Other assets	1,840	15,702
		3,109	117,671
銀行同業及其他金融機構之 存款	Deposits from banks and other financial institutions	9,780	330,965
客戶存款 已發行存款證 其他負債	Deposits from customers Certificates of deposit issued Other liabilities	5,519,158 - 73,921	3,143,740 5,375,619 105,712
		5,602,859	8,956,036
資產負債表外項目	Off-balance sheet		
外匯合約一合約金額	Foreign exchange contracts – contractual amount	28,608	3,773,895
利率掉期-名義數額	Interest rate swaps – notional amount	-	159,926
外幣期權一合約金額 一買入期權	Currency options – contractual amount – options purchased	-	199,787
利率期權一合約金額 一買入期權	Interest rate options – contractual amount – options purchased	-	145,000

(d) 以下為資產負債表項目中與聯營公司之 結餘: (d) Included in the following balance sheet captions are balances with an associate:

			本集團及本銀行 Group and Bank	
		2005 千港元 HK\$'000	2004 千港元 HK\$'000	
資產負債表項目	On-balance sheet			
客戶存款 其他負債	Deposits from customers Other liabilities	15,770 4	18,934 -	
		15,774	18,934	

# Notes to the Accounts

# 35 資產負債表外風險

#### (a) 或然負債及承擔

以下概要為每個主要類別之或然負債及承擔 之合約價值:

# 35 OFF-BALANCE SHEET EXPOSURES

#### (a) Contingent liabilities and commitments

The following is a summary of the contractual amounts of each significant class of contingent liability and commitment:

		本集團		本銀行	
		Gro	oup	Bar	nk
		2005	2004	2005	2004
		千港元	千港元	千港元	千港元
		HK\$'000	HK\$'000	HK\$'000	HK\$'000
直接信貸代替品	Direct credit substitutes	1,429,763	1,448,759	1,429,763	1,388,788
與交易有關之或然負債	Transaction-related contingencies	131,935	292,890	131,935	259,170
與貿易有關之或然負債	Trade-related contingencies	2,698,287	2,742,368	2,698,287	930,454
其他承擔:	Other commitments with an original maturity of:				
- 原到期日少於一年	<ul> <li>under 1 year or which are</li> </ul>				
或可無條件撤銷	unconditionally cancellable	13,602,099	15,102,129	13,602,099	4,875,051
一原到期日在	<ul> <li>1 year and over</li> </ul>	9,886,108	8,027,091	9,727,398	7,874,060
一年或以上	,				, ,
遠期存款	Forward deposits placed	371,097	247,339	371,097	_
		28,119,289	27,860,576	27,960,579	15,327,523
信貸承擔之信貸風險	The credit risk weighted amount of				
加權額	credit commitments	6,338,082	5,159,075	6,258,727	4,652,465

## (b) 資本承擔

於十二月三十一日未於賬目中作出撥備之物 業及設備資本承擔餘額如下:

# (b) Capital commitments

Capital commitments for property, plant and equipment outstanding as at 31 December not provided for in the accounts were as follows:

		本負	本集團		l行
		Gro	oup	Baı	nk
		2005 千港元 HK\$'000	2004 千港元 HK\$'000	2005 千港元 HK\$'000	2004 千港元 HK\$'000
已訂約惟未撥備之支出	Expenditure contracted but not provided for	2,319	11,539	_	11,539
已授權但未訂約之支出	Expenditure authorised but not contracted for	_	620	-	620
		2,319	12,159	-	12,159

# Notes to the Accounts

# 35 資產負債表外風險(續)

#### (c) 經營租約承擔

於二零零五年十二月三十一日,本集團及本 銀行根據不可撤銷經營租約須於未來支付之 最低租金總額如下:

### 35 OFF-BALANCE SHEET EXPOSURES (continued)

#### (c) Operating lease commitments

At 31 December 2005 the Group and the Bank had future aggregate minimum lease payment under non-cancellable operating leases as follows:

本集團及本銀行

		本負	<b>美</b> 團	本銀:	行
		Gro	oup	Ban	k
		2005 千港元 HK\$'000	2004 千港元 HK\$'000	2005 千港元 HK\$'000	2004 千港元 HK\$'000
土地及樓宇 一不超過一年 一一年以上及	Land and buildings  – Not later than one year  – Later than one year and not	83,644	89,054	83,596	58,042
五年以內 一五年以上	later than five years – More than five years	174,447 112,236	172,340 140,820	174,447 112,236	166,693 140,820
		370,327	402,214	370,279	365,555

# 36 借入資本

## 36 LOAN CAPITAL

		中 未 団 か	个朱閚及个或1]		
		Group a	nd Bank		
		2005	2004		
		千港元	千港元		
		HK\$'000	HK\$'000		
後償浮息票據	Subordinated floating rate notes		_		
- 最終於二零一一年七月二日到期	<ul> <li>with a final maturity on 2 July 2011</li> </ul>				
(可於二零零六年七月三日贖回)	(callable on 3 July 2006)	584,820	584,820		
- 最終於二零一一年十二月十二日到期	<ul> <li>with a final maturity on 12 December 2011</li> </ul>				
(可於二零零六年十二月十三日贖回)	(callable on 13 December 2006)	623,808	623,808		
- 最終於二零一二年三月二十六日到期	<ul> <li>– with a final maturity on 26 March 2012</li> </ul>				
(可於二零零七年三月二十七日贖回)	(callable on 27 March 2007)	545,916	545,916		
- 最終於二零一二年十二月八日到期	<ul> <li>with a final maturity on 8 December 2012</li> </ul>				
(可於二零零七年十二月十日贖回)	(callable on 10 December 2007)	500,000	500,000		
- 最終於二零一四年四月二十八日到期	<ul> <li>with a final maturity on 28 April 2014</li> </ul>				
(可於二零零九年四月二十八日贖回)	(callable on 28 April 2009)	1,169,955	1,169,955		
- 永久(可於二零一二年十二月十日贖回)	- perpetual (callable on 10 December 2012)	1,935,916	1,935,916		
匯兑調整	Exchange adjustment	(21,640)	(12,186)		
		5,338,775	5,348,229		

借入資本乃由本銀行籌集作業務拓展用途,並由最終控股公司全數認購。根據香港銀行業條例附表三,該等票據合資格並已列入本銀行之附加資本。

Loan capital was raised by the Bank for the development and expansion of business and have been fully subscribed by the ultimate holding company. These notes qualify for and have been included as the Bank's supplementary capital in accordance with the Third Schedule to the Hong Kong Banking Ordinance.

#### 37 股本

# 37 SHARE CAPITAL

		股份數目 Number of shares (千股) (thousands)	普通股 Ordinary shares 千港元 HK\$'000	普通胶溢慎 Ordinary share premium 千港元 HK\$'000	優先放溢價 Preference share premium 千港元 HK\$'000	總計 Total 千港元 HK\$'000
於二零零五年一月一日 配發新股份予最終控股公司 作為於二零零五年 八月十二日完成收購 華商銀行之代價股份	At 1 January 2005 Allotment of new share to ultimate holding company as consideration shares for the acquisition of Chinese Mercantile Bank on completion date 12 August 2005	1,047,965	2,095,930	4,700,602 563,599	16,126	6,812,658 696,995
因富通銀行於二零零五年 八月十二日就收購華商 銀利行使反攤薄權而配發 新股份予富通銀行	Allotment of new shares to Fortis Bank upon the exercise of Anti-dilution Right, on 12 August 2005 regarding the acquisition of Chinese Mercantile Bank	6,596	13,192	59,752	_	72,944
股份發行支出	Share issue expenses	_	_	(60)	-	(60)
於二零零五年十二月三十一日	At 31 December 2005	1,121,259	2,242,518	5,323,893	16,126	7,582,537
於二零零四年一月一日 配發新股份予 最終控股公司以支付 收購華比富通銀行 (已更名為華比銀行) 之現金代價部分	At 1 January 2004 Allotment of new shares to the ultimate holding company to satisfy the cash portion of the acquisition of Fortis Bank Asia HK	624,374	1,248,749	1,786,686	505,496	3,540,931
將可轉換非累計 優先股轉換為普通股	(renamed as Belgian Bank) Conversion of convertible non-cumulative preference	124,874	249,748	1,155,084	_	1,404,832
配發新股份予 Generale Belgian Holding B.V.作為 收購華比富通銀行	shares to ordinary shares Allotment of new shares to Generale Belgian Holding B.V. as Consideration Shares for the acquisition of	204,400	408,799	1,091,667	(489,370)	1,011,096
(已更名為華比銀行)	Fortis Bank Asia HK	04 217	100 604	602.020		001.004
	'	94,317	188,634	693,230 (26,065)	- -	881,864 (26,065)

法定普通股總數為2,000,000,000股(二零零四年: 2,000,000,000股),每股面值為2港元(二零零四年: 每股2港元)。所有已發行股份均已繳足。

法定可轉換非累計優先股總數為232,000,000股(二 零零四年:232,000,000股),每股面值為5港元(二 零零四年:每股5港元)。截至二零零五年十二月 三十一日止並沒有可轉換非累計優先股發行。

The total number of authorized ordinary shares is 2,000 million shares (2004: 2,000 million shares) with a par value of HK\$2 per share (2004: HK\$2 per share). All issued shares are fully paid.

普通股溢價 優先股溢價

The total number of authorized convertible non-cumulative preference shares is 232 million shares (2004: 232 million shares) with a par value of \$5 per share (2004: \$5 per share). There is no convertible noncumulative preference share in issue as at 31 December 2005.

# Notes to the Accounts

### 37 股本(續)

#### 購股權

- (a) 僱員購股權計劃 年內並無授出購股權, 而於二零零五年十二 月三十一日,並無任何尚未行使之購股權。
- (b) 就發行次等履約票據而發行購股權 就友聯中國業務管理發行次等履約票據而言, 本銀行股東於二零零零年三月二十八日舉行 之股東特別大會上通過一項決議案,批准於 次等履約票據之五年期限屆滿時發行可認購 本銀行股份之購股權,惟須符合若干條件後 方可作實。倘若發行該等購股權,則次等履 約票據持有人可按7.78港元之行使價認購本 銀行之股份。然而,若內地減值貸款組合於 次等履約票據五年期限屆滿後所收回之內地 減值貸款組合低於1,211,063,000港元,則不 會發行任何購股權。

#### 37 SHARE CAPITAL (continued)

#### Share options

- (a) Employee share option scheme During the year, no option has been granted and at 31 December 2005, there were no option outstanding.
- (b) Issue of options in connection with the issue of Junior PLNs. In connection with the issue of Junior PLNs by UBCBM, the shareholders of the Bank had by a resolution passed at the Extraordinary General Meeting held on 28 March 2000 approved the issue of options to subscribe for shares of the Bank at the end of the five-year term of the Junior PLNs subject to the fulfillment of certain conditions. These options, if issued, will allow the holders of the Junior PLNs to subscribe for shares in the Bank at an exercise price of HK\$7.78. However, no option will be issued if total recoveries of the PRC impaired loans Portfolio at the end of the five-year term of the Junior PLNs are below HK\$1,211,063,000.

# Notes to the Accounts

## 38 儲備

#### 38 **RESERVES**

二零零五年 2005

		本集團 Group							
		普通股 溢價 Ordinary share premium 千港元 HK\$'000	可轉換非累計 優先股溢價 Convertible non-cumulative preference share premium 千港元 HK\$'000	銀行房產 重估儲備 Bank premises revaluation reserve 千港元 HK\$'000	投資 重估儲備 Investment revaluation reserve 千港元 HK\$'000	外匯儲備 Exchange reserve 千港元 HK\$'000	一般儲備 General reserve 千港元 HK\$'000	保留盈餘 Retained earnings 千港元 HK\$'000	總計 Total 千港元 HK\$'000
於二零零五年一月一日	At 1 January 2005	4,700,602	16,126	110,638	(62,377)	122	219,200	1,461,177	6,445,488
採納會計準則第17及 39號之影響(附註2.1)	Effect of adopting HKASs 17 and 39 (Note 2.1)	-	-	(109,424)	126,241	-	-	204,651	221,468
於二零零五年一月一日,重發行股份(附註37)股份發行支出(附註37)備供銷售之證券	報 At 1 January 2005, as restated Issue of shares (Note 37) Share issue expenses (Note 37) Change in fair value of available-for-	4,700,602 623,351 (60)	16,126 - -	1,214 - -	63,864 - -	122 - -	219,200 - -	1,665,828 - -	6,666,956 623,351 (60)
公平值變動 銀行房產重估盈餘 合併華比銀行香港分行	sale securities  Revaluation surplus on bank premises  Reserves from merger with Belgian Bank,	-	-	- 25,791	(171,750) -	- -	-	-	(171,750) 25,791
之影響 轉撥部份保留盈利至 一般儲備	Hong Kong Branch Partial transfer of retained earnings to general reserve	-	-	-	-	-	14,820	1,427 (14,820)	1,427
正 正 正 主 至 至 五 年 度 盈 利	Exchange differences Profit for the year	-	-	-	-	(122)	14,020	980,601	(122) 980,601
遞延税項變動 (附註33) 已付二零零四年末期股息 (附註16)	Change in deferred taxation (Note 33) 2004 final dividend paid (Note 16)	-	-	(50) -	27,888 -	-	-	(324,869)	27,838 (324,869)
已付二零零五年中期股息 (附註16)	2005 interim dividend paid (Note 16)	-	-	-	-	-	-	(201,827)	(201,827)
於二零零五年十二月三十一	日 At 31 December 2005	5,323,893	16,126	26,955	(79,998)	-	234,020	2,106,340	7,627,336
代表: 本銀行及附屬公司 聯營公司	Representing: Bank and subsidiaries Associate	5,323,893	16,126 -	27,024 (69)	(79,190) (808)	-	234,020	2,091,914 14,426	7,613,787 13,549
於二零零五年十二月三十一	∃ At 31 December 2005	5,323,893	16,126	26,955	(79,998)	-	234,020	2,106,340	7,627,336

- (a) 一般儲備包括過往年度自保留盈餘轉撥之款 項,並可供分派。
- (b) 董事於年結日後建議派發末期股息392,441,000 港元,有關事項將反映作為截至二零零六年 十二月三十一日止年度保留盈餘之分配(附註 16) 。
- (c) 於二零零五年十二月三十一日,本集團從保 留溢利撥出352,028,000港元作「法定儲備」。 法定儲備是為應付香港銀行業條例中訂明之 審慎監察目的而設。該儲備之變動在向香港 金融管理局作出徵詢後,直接透過保留溢利 作出。
- (a) The general reserve comprised of previous year's transfers from retained earnings and is distributable.
- (b) The Directors proposed a final dividend of HK\$392,441,000 after the year-end which will be reflected as an appropriation of retained earnings for the year ending 31 December 2006 (Note 16).
- (c) As at 31 December 2005, the Group has earmarked a "Regulatory Reserve" of HK\$352,028,000 from the retained earnings. The regulatory reserve is maintained to satisfy the provisions of the Hong Kong Banking Ordinance for prudential supervision purpose. Movements in the reserve are made directly through retained earnings and in consultation with the Hong Kong Monetary Authority.

# 賬目附註 Notes to the Accounts

38 儲備(續)

38 RESERVES (continued)

二零零五年 2005

		普通股 溢價 n Ordinary share premium 千港元 HK\$'000	可轉換非累計 優先股溢利 Convertible ion-cumulative preference share premium 千港元 HK\$'000	銀行房產 重估儲備 Bank premises revaluation reserve 千港元 HK\$'000	本銀行 Bank 投資 重估儲備 Investment revaluation reserve 千港元 HK\$'000	一般儲備 General reserve 千港元 HK\$'000	保留盈餘 Retained earnings 千港元 HK\$'000	總計 Total 千港元 HK\$'000
於二零零五年一月一日 採納會計準則第17及39 號之影響	At 1 January 2005 Effect of adopting HKASs 17 and 39	4,700,602	16,126	110,599 (109,423)	(61,567) 113,850	219,200	910,101 170,468	5,895,061 174,895
於二零零五年一月一日,重報 通過合併華比銀香港分行行而	At 1 January 2005, as restated Additions through merger with Belgian Bank,	4,700,602	16,126	1,176	52,283	219,200	1,080,569	6,069,956
增加,重報	Hong Kong Branch, as restated	_	_	_	12,391	_	56,321	68,712
發行股份(附註37)	Issue of shares (Note 37)	623,351	-	-	-	-	-	623,351
股份發行支出(附註37) 備供銷售之證券公平值變動	Share issue expenses (Note 37) Change in fair value of available-for-	(60)	-	-	-	-	-	(60)
	sale securities	-	-	-	(171,750)	-	-	(171,750)
銀行房產重估盈餘 合併華比銀行香港分行 之影響	Revaluation surplus on bank premises Reserves from merger with Belgian Bank, Hong Kong	-	-	285	-	-	-	285
	Branch	-	-	-	-	-	(121,819)	(121,819)
本年度盈利(附註14)	Profit for the year (Note 14)	-	-	- (50)	-	-	1,338,266	1,338,266
遞延税項變動(附註33)	Change in deferred taxation (Note 33)	-	-	(50)	27,888	-	(224.060)	27,838
已付二零零四年末期股息(附註1 已付二零零五年中期股息(附註1	·	-	-	-		-	(324,869) (201,827)	(324,869) (201,827)
於二零零五年十二月三十一日	At 31 December 2005	5,323,893	16,126	1,411	(79,188)	219,200	1,826,641	7,308,083

# 賬目附註 Notes to the Accounts

# 38 儲備(續)

#### 38 RESERVES (continued)

2004 一零零四年

二零零四年	2004       本集團									
					平集 Gro					
		普通股 溢價 Ordinary share premium 千港元 HK\$'000	可轉換非累計 優先股溢價 Convertible non-cumulative preference share premium 千港元 HK\$'000	銀行房產 重估儲備 Bank premises revaluation reserve 千港元 HK\$*000	投資 重估儲備 Investment revaluation reserve 千港元 HK\$'000	外匯儲備 Exchange reserve 千港元 HK\$'000	一般儲備 General reserve 千港元 HK\$'000	保留盈餘 Retained earnings 千港元 HK\$*000	總計 Total 千港元 HK\$'000	
於二零零四年一月一日	At 1 January 2004	1,786,686	505,496	118,816	6,080	(239)	219,200	1,021,421	3,657,460	
發行股份(附註37) 發行代價股份予	Issue of shares (Note 37)) Issue of Consideration shares to	1,155,084	=	-	=	-	-	-	1,155,084	
GBH (附註37)	GBH (Note 37)	693,230	-	-	-	-	-	-	693,230	
股份發行支出(附註37)	Share issue expenses (Note 37)	(26,035)	=	=	=	=	=	=	(26,035)	
增加法定股本之 資本税(附註37)	Capital duty for the increase in authorized share capital (Note 37)	(30)	=	=	=	=	=	=	(30)	
將可轉換非累計優先股 轉換為普通股 (附註 37)	Conversion of convertible non-cumulative preference shares to ordinary shares (Note 37)	1 001 667	(490.270)						602 207	
非持作買賣用途之	Change in fair value of non-trading	1,091,667	(489,370)	=	=	=	=	=	602,297	
證券公平值變動	securities	=	=	=	(79,905)	=	-	=	(79,905)	
出售非持作買賣用途之證券	Disposal of non-trading securities	-	-	-	(3,069)	-	-	-	(3,069)	
出售銀行房產	Disposal of bank premises	=	=	(74,029)	=	=	-	74,029	=	
重估銀行房產 應佔聯營公司持有之	Revaluation of bank premises Share of revaluation gain of investment	=	=	64,069	=	=	=	=	64,069	
投資物業重估收益	properties held by an associate	=	=	39	=	=	-	=	39	
出售聯營公司	Disposal of an associate	-	-	-	-	239	-	-	239	
匯兑差額	Exchange differences	-	-	-	-	122	-	-	122	
本年度盈利	Profit for the year	-	-	-	-	-	_	760,391	760,391	
遞延 税項變動 (附註33)	Change in deferred taxation (Note 33)	-	-	1,743	14,517	-	-	-	16,260	
已付二零零三年末期股息	2003 final dividend paid	-	=.	=	-	=	-	(247,949)	(247,949)	
已付二零零四年中期股息 (附註16)	2004 interim dividend paid (Note 16)	-	-	-	-	-	-	(146,715)	(146,715)	
於二零零四年十二月三十一日	At 31 December 2004	4,700,602	16,126	110,638	(62,377)	122	219,200	1,461,177	6,445,488	
代表:	Representing:									
本銀行及附屬公司 聯營公司	Bank and subsidiaries Associate	4,700,602 -	16,126 -	110,599 39	(61,569) (808)	122	219,200	1,447,012 14,165	6,432,092 13,396	
於二零零四年十二月三十一日	At 31 December 2004	4,700,602	16,126	110,638	(62,377)	122	219,200	1,461,177	6,445,488	

# 賬目附註 Notes to the Accounts

# 38 儲備(續)

# 38 RESERVES (continued)

二零零四年 2004

令令四十	2004				本銀行			
					Bank			
			可轉換非累計					
			優先股溢價	銀行房產				
		普通股	Convertible	重估儲備	投資			
		/ // // // // // // // // // // // /	non-cumulative	Bank	重估儲備	/= N		
		Ordinary	preference	premises	Investment	一般儲備	保留盈餘	
		share	share	revaluation	revaluation	General	Retained	總計
		premium	premium	reserve	reserve	reserve	earnings	Total
		千港元	千港元	千港元	千港元	千港元	千港元	千港元
		HK\$'000	HK\$'000	HK\$'000	HK\$'000	HK\$'000	HK\$'000	HK\$'000
於二零零四年一月一日	At 1 January 2004	1,786,686	505,496	118,816	6,890	219,200	1,019,148	3,656,236
發行股份(附註37)	Issue of shares (Note 37)	1,155,084	=	=	=	=	=	1,155,084
發行代價股份予GBH(附註37)	Issue of Consideration shares to GBH (Note 37)	693,230	_	=	=	=	-	693,230
股份發行支出(附註37)	Share issue expenses (Note 37)	(26,035)	_	=	=	=	-	(26,035)
增加法定股本之	Capital duty for the increase in							
資本税(附註37)	authorized share capital (Note 37)	(30)	-	-	-	-	-	(30)
將可轉換非累計優先股	Conversion of convertible non-cumulative							
轉換為普通股(附註37)	preference shares to ordinary shares (Note 37))	1,091,667	(489,370)	-	-	-	-	602,297
非持作買賣用途之證券	Change in fair value of non-trading securities							
公平值變動		-	-	-	(79,905)	=	-	(79,905)
出售非持作買賣用途之證券	Disposal of non-trading securities	-	-	-	(3,069)	-	-	(3,069)
出售銀行房產	Disposal of bank premises	-	-	(74,029)	-	-	74,029	-
重估銀行房產	Revaluation of bank premises	-	-	64,069	-	-	-	64,069
本年度盈利(附註14)	Profit for the year (Note 14)	-	-	-	-	-	211,588	211,588
遞延 税項變動 (附註33)	Change in deferred taxation (Note 33)	-	-	1,743	14,517	-	-	16,260
已付二零零三年末期股息	2003 final dividend paid	-	-		-	-	(247,949)	(247,949)
已付二零零四年中期股息(附註]	6) 2004 interim dividend paid (Note 16)	-		_	-	-	(146,715)	(146,715)
於二零零四年十二月三十一日	At 31 December 2004	4,700,602	16,126	110,599	(61,567)	219,200	910,101	5,895,061

# Notes to the Accounts

# 39 現金及等同現金項目

就現金流量表而言,現金及現金等同項目包括下列 由收購日期起計三個月內到期之結餘。

# 39 CASH AND CASH EQUIVALENTS

For the purposes of the cast flow statement, cash and cash equivalents comprises the following balances with less than three months' maturity from the date of acquisition.

		本集團 Group		本銀 Bar	
		2005 千港元 HK\$'000	2004 千港元 HK\$'000	2005 千港元 HK\$'000	2004 千港元 HK\$'000
庫存現金及銀行同業與 其他金融機構之結存 (附註17) 存款證/庫券 銀行同業及其他金融機構 之放款 銀行同業及其他金融機構	Cash and balances with banks and other financial institutions (Note 17) Certificates of deposit/Treasury bills Placements with banks and financial institutions Deposits and balances of banks	896,402 277,623 23,880,843	1,420,330 19,997 12,556,384	831,788 277,623 23,517,163	912,911 19,997 12,142,966
之存款及結餘	and other financial institutions	(16,564,774)	(5,553,402)	(16,574,554)	(5,263,156)
		8,490,094	8,443,309	8,052,020	7,812,718

# 40 給予行政人員之貸款

根據香港公司條例第161B(4B)條之規定,行政人員 獲授之貸款披露如下:

### **40 LOANS TO OFFICERS**

Particulars of loans made to officers and disclosed pursuant to section 161B(4B) of the Hong Kong Companies Ordinance are as follows:

		於十二月三十一日之未償還餘額 Balance outstanding at 31 December		年內最 Maximun during t	
		2005 千港元 HK\$'000 ⊟		2005 千港元 HK\$'000	2004 千港元 HK\$'000
未償還本金及利息總額	Aggregate amount outstanding in respect of principal and interest	127,367	61,332	133,381	89,797

# Notes to the Accounts

#### 41 關連交易

於本年度,本集團曾於日常業務過程中與關連各方 (包括最終控股公司、同系附屬公司及聯營公司) 達成多宗交易。

### (a) 於一般業務過程中與關連各方達成之交 易概要

與最終控股公司、同系附屬公司及聯營公司 之關連交易應計之收入及支出總額概列如下:

#### 41 RELATED PARTY TRANSACTIONS

During the year, the Group entered into various transactions in the normal course of business with related parties, including the ultimate holding company, fellow subsidiaries and associated companies.

### (a) Summary of transactions entered into during the ordinary course of business with related parties

The aggregated income and expense arising from related party transactions with the ultimate holding company, fellow subsidiaries and associate are summarised as follows:

		2005 千港元 HK\$'000	2004 千港元 HK\$'000
利息收入	Interest income		
一放款(附註(i))	<ul><li>– Placements (Note (i))</li></ul>	159,706	84,689
一利率掉期(附註(ii))	<ul><li>Interest rate swaps (Note (ii))</li></ul>	381,392	372,906
利息支出	Interest expense		
-存款 (附註(iii))	<ul><li>Deposits (Note (iii))</li></ul>	(569,206)	(202,906)
一利率掉期(附註(ii))	<ul><li>Interest rate swaps (Note (ii))</li></ul>	(352,427)	(276,236)
-已發行存款證(附註(iv))	<ul> <li>Certificates of deposit issued (Note (iv))</li> </ul>	(175,886)	(85,751)
一借入資本(附註(v))	<ul><li>Loan capital (Note (v))</li></ul>	(188,117)	(80,714)
期權溢價支出淨額	Net option premium expense		
(附註(vi))	(Note (vi))	(271)	(766)
管理費收入(附註(vii))	Management fee income (Note (vii))	6,000	6,000
證券經紀佣金收入(附註(viii))	Securities brokerage commission income (Note (viii))	14	
服務費收入(附註(ix))	Service fee income (Note (ix))	1,441	1,983
數據處理服務費支出(附註(xii))	Data processing service fee expense (Note (xii))	(7,435)	(4,517)
物業收入(附註(x)及(xi))	Premises income (Note (x) & (xi))	5,906	=
物業支出(附註(xiii))	Premises expense (Note (xiii))	(3,631)	(6,113)
內地貸款服務費支出(附註(xiv))	PRC loan service fee expense (Note (xiv))	(972)	(656)
附屬參與銀團貸款之費用開支(附註(xv))	Fee expense on sub-participation of syndicated loan (Note xv)	(2,700)	(2,083)

#### 附註:

- 此為本銀行存放於最終控股公司及同系附屬 公司之銀行同業存款按現行市場利率而收取 之利息收入。
- 此為本銀行就利率掉期交易向最終控股公司 及同系附屬公司收取及支付之利息收入及支 出。該等交易包括按背對背基準與最終控股 公司及同系附屬公司訂立之利率掉期。
- 此為本銀行支付最終控股公司及同系附屬公 司之存款之利息支出。
- 此為本銀行發行並由最終控股公司認購之面 值為500,000,000美元之存款證而向最終控股 公司支付之利息支出。
- 利息支出乃就本銀行發行而最終控股公司悉 數認購合共495.000.000美元及1.500.000.000 港元之後償浮息票據而支付予最終控股公司。

#### Notes:

- Interest income was received on inter-bank deposits placed with the ultimate holding company and fellow subsidiaries at prevailing market
- Interest income and expense was received from and paid to the ultimate holding company and fellow subsidiaries on the interest rate swaps at prevailing market rates. These transactions included interest rate swaps entered on a back-to-back basis with the ultimate holding company and fellow subsidiaries.
- Interest expense was paid on the deposits taken from the ultimate holding company and fellow subsidiaries.
- Interest expense was paid to the ultimate holding company for (iv) certificates of deposit issued by the Bank and subscribed by the ultimate holding company with nominal value of US\$500,000,000.
- Interest expense was paid to the ultimate holding company for subordinated floating rate notes issued by the Bank and fully subscribed by the ultimate holding company totaling US\$495,000,000 and HK\$1,500,000,000.

# Notes to the Accounts

### 41 關連交易(續)

### (a) 於一般業務過程中與關連各方達成之交 易概要(續)

- 期權溢價支出淨額乃本銀行就各類期權合約 按現行市場價格支付最終控股公司及同系附 屬公司之款項。
- (vii) 根據二零零一年七月三日訂立之合作協議及 二零零五年二月四日訂立之補充合作協議, 管理費收入乃本銀行就提供會計與預算、內 部稽核、市場推廣及後台清算及結算等服務 而向中國工商銀行之香港分行(「分行」)收取 之費用。
- (viii) 佣金收入乃就提供證券經紀服務予同系附屬 公司時所收取。
- 根據二零零二年十二月十八日訂立之外判協 議及二零零五年二月四日訂立之補充外判協 議,服務費收入乃就本銀行為分行於二零零 二年十二月十八日開始在香港推出信用卡業 務而提供之管理、行政及市場推廣服務向分 行收取之款項。
- 根據二零零四年十二月三十一日訂立之許可 使用協議,分行就使用香港中環花園道3號中 國工商銀行大廈28樓部份樓面向本銀行支付 物業支出款項。
- 根據二零零四年十二月三十一日及二零零五 年四月一日分別訂立之兩份許可使用協議, ICEA Services Limited就使用香港中環花園道 3號中國工商銀行大廈25樓2501-2室及26樓全 層向本銀行支付物業支出款項。
- (xii) 根據二零零二年二月二十一日訂立之服務協 議及二零零五年二月四日訂立之補充服務協 議,服務費支出乃就最終控股公司向本銀行 提供之數據處理服務而向最終控股公司支付 之款項。
- (xiii) 根據二零零一年七月三日訂立之合作協議、 二零零五年二月四日訂立之補充合作協議及 於二零零一年十二月二十七日訂立之特許協 議,物業支出乃就本銀行佔用分行所租用部 份樓面而向分行支付之款項。
- (xiv) 服務費支出乃就相關中國工商銀行分行向本 銀行提供協助辦理內地貸款業務。
- (xv) 費用支出乃就分行參與銀團貸款而支付。

#### 41 RELATED PARTY TRANSACTIONS (continued)

### (a) Summary of transactions entered into during the ordinary course of business with related parties (continued)

- (vi) Net option premium expense was paid to the ultimate holding company and fellow subsidiaries on the various option contracts at prevailing market rates.
- (vii) In accordance with the Collaboration Agreement dated 3 July 2001 and the Supplemental Collaboration Agreement dated 4 February 2005, management fee income was received from the Hong Kong Branch of ICBC (the "Branch") for the provision of services such as accounting and budgeting, internal audit, marketing and back office settlement and clearing.
- (viii) Commission income was received on delivering securities brokerage services to fellow subsidiaries.
- (ix) In accordance with the Outsourcing Agreement dated 18 December 2002, and the Supplemental Outsourcing Agreement dated 4 February 2005, service fee income was received from the Branch for the provision of management, administrative and marketing services in respect of credit card business of the Branch launched in Hong Kong commencing from 18 December 2002.
- In accordance with the Licence Agreement dated 31 December 2004, premises expense was paid by the Branch to the Bank for using a portion of floor area on the 28th floor, ICBC Tower, 3 Garden Road, Central, Hong Kong.
- (xi) In accordance with two Licence Agreements dated 31 December 2004 and 1 April 2005 respectively, premises expenses was paid by ICEA Services Limited to the Bank for using Suites 2501-2 and the 26th floor, ICBC Tower, 3 Garden Road, Central, Hong Kong.
- (xii) In accordance with Service Levels Agreement dated 21 February 2002 and the Supplemental Services Levels Agreement dated 4 February 2005, service fee expense was paid to the ultimate holding company for the provision of data processing services to the Bank.
- (xiii) In accordance with the Collaboration Agreement dated 3 July 2001, the Supplemental Collaboration Agreement dated 4 February 2005 and the Licence Agreement dated 27 December 2001, premises expense was paid to the Branch for using a portion of floor area rented by the Branch
- (xiv) Service fee was paid to related ICBC Branches for assisting the Bank in PRC loan business
- (xv) Fee was paid to the Branch on sub-participation of syndicated loans.

# Notes to the Accounts

#### 41 關連交易(續)

#### (b) 向關連各方買賣若干資產

#### 從屬參與銀團貸款

於本年度,本銀行與分行、最終控股公司及同系附屬公司訂立多宗資本市場交易。該等交易包括分行、最終控股公司及同系附屬公司從屬參與本銀行之銀團貸款,涉及金額合共為4,815,203,000港元(二零零四年方以類似所屬參與分行、最終控股公司及同系的屬公司之銀團貸款,涉及金額合共為1,348,854,000港元(二零零四年610,000,000港元)。上述交易應佔費用2,700,000港元(二零零四年:2,083,000港元)乃於二零零五年支付予分行。該等交易乃按相關貸款協議之條款(如適用)或可供比較之現行市場價格定價,或以不價。於給予其他獨立銀團貸款成員之條款定價。

#### 買賣債券

年內,本銀行向最終控股公司及同系附屬公司購買債券65,931,000港元(二零零四年:無)。本銀行向最終控股公司及同系附屬公司出售之債券賬面值為1,443,549,000港元(二零零四年:1,131,000,000港元)。此等交易乃按正常商業條款及參考現行市場價格而訂立。

### (c) 最終控股公司作出之承諾

為表示對本銀行之支持,最終控股公司於二 零零一年七月三日簽署信心保證書。據此, 最終控股公司將向本銀行提供所需資金,以 確保維持充足資本及流動資金水平。

於二零零一年七月三日,最終控股公司及本銀行訂立一份擔保協議,據此,最終控股公司同意就因根據業務轉讓協議轉讓予本銀行之「大額風險」作出高達9,000,000,000港元之擔保,並就該等客戶一旦違約所產生損失對本銀行作出賠償保證。於二零零五年十二月三十一日,本銀行就該項擔保大額風險所保障之資產負債表項目及資產負債表外項目涉及之金額分別達601,745,000港元及157,075,000港元(二零零四年:分別為849,196,000港元及504,212,000港元)。

#### 41 RELATED PARTY TRANSACTIONS (continued)

#### (b) Buy and sale of certain assets from/to related parties

#### Sub-participation of syndicated loans

During the year, the Bank entered into various capital market transactions with the Branch, the ultimate holding company and fellow subsidiaries. These transactions included sub-participation in syndicated loans of the Bank by the Branch, the ultimate holding company and fellow subsidiaries for a total of HK\$4,815,203,000 (2004: HK\$1,552,106,000) and similar sub-participation in syndicated loans of the Branch, the ultimate holding company and fellow subsidiaries by the Bank for a total of HK\$1,348,854,000 (2004: HK\$610,000,000). Fee attributable to the above transactions of HK\$2,700,000 was paid to the Branch in 2005 (2004: HK\$2,083,000). These transactions were priced based either on the terms of the underlying loan agreement, if applicable, or prevailing market rates if such comparable rates are available, or on terms that are no less favourable than those available to other independent syndicate members.

#### Buy and sale of debt securities

During the year, the Bank bought debt securities of HK\$65,931,000 (2004: Nil) from the ultimate holding company and fellow subsidiaries. Debt securities of carrying value of HK\$1,443,549,000 (2004: HK\$1,131,000,000) were sold by the Bank to the ultimate holding company and fellow subsidiaries. These transactions were entered into on normal commercial terms with reference to prevailing market rates.

#### (c) Undertaking from the ultimate holding company

To demonstrate its support to the Bank, a Letter of Comfort dated 3 July 2001 was executed by the ultimate holding company, pursuant to which it will provide the Bank with such funding as may be required by the Bank to ensure that it will maintain sufficient capital and liquidity levels.

Simultaneously on 3 July 2001, the ultimate holding company and the Bank entered into a guarantee agreement whereby the ultimate holding company agreed to guarantee to the extent of HK\$9,000,000,000 the payment obligations of certain customers whose "large exposures" were transferred to the Bank pursuant to the Business Transfer Agreement and to indemnify the Bank in respect of any losses incurred if any obligation of such customers becomes unenforceable. The amount of such on-balance sheet and off-balance sheet large exposures of the Bank covered by this guarantee as at 31 December 2005 was HK\$601,745,000 and HK\$157,075,000 respectively (2004: HK\$849,196,000 and HK\$504,212,000 respectively).

# Notes to the Accounts

#### 41 關連交易(續)

#### (d) 與其他國家控制實體之交易

國家控制實體乃中國政府直接持有超過50% 已發行股份或投票權,並有權控制或有能力 管治其財務或營運政策的實體。然而,必須 指出中國政府可能於多家中國公司持有間接 權益,部分權益本身或與其他間接權益結合 時可能成為控股權益。然而,該等權益不會 向本集團披露,並不會於下文反映。

本集團於日常業務經營過程中與其他國家控 制實體訂立銀行交易,包括貸款、存款、投 資證券、貨幣市場交易及資產負債表外風險 項目。該等交易於進行交易時按相關市場利 率進行。

期/年末之關連交易及關連撥備之結餘,以 及年內之主要關連收入及/或開支載列如下:

## 客戶貸款

#### 41 RELATED PARTY TRANSACTIONS (continued)

#### (d) Transactions with other state controlled entities

The state controlled entities are those over which the PRC government directly holds over 50% of the outstanding shares or voting rights, and has the ability to control or the power to govern their financial or operational policies. It should be noted, however, the PRC government may indirectly hold interest in many PRC companies. Some of these interests may, in themselves or when combined with other indirect interest. Such interests, however, would not be known to the Group and are not reflected below.

The Group enters into banking transactions with other state controlled entities in the ordinary course of business. These include loans, deposits, investment securities, money market transactions and off-balance sheet exposures. These transactions are executed at the relevant market rates at the time of the transactions.

The outstanding balances of related party transactions and related provisions at the period/year end, and the related major income and/or expense for the period/year are as follows:

#### Loans and advances to customers

		2005 百萬港元 HK\$'million	2004 百萬港元 HK\$'million
年初結餘 減:減值虧損準備	Outstanding balance at the beginning of the year Less: allowance for impairment losses	6,239 (157)	6,507 (105)
		6,082	6,402
年末結餘 減:減值虧損準備	Outstanding balance at the end of the year Less: allowance for impairment losses	7,138 (82)	6,239 (157)
		7,056	6,082
本年度利息收入	Interest income	354	124
收回撥備	Recovery of allowance for impairment losses/provision for bad and doubtful debts	6	1

減值虧損準備僅關於個別評估金額。

The allowance for impairment losses only relates to the amount of individual assessments.

# Notes to the Accounts

# 41 關連交易(續)

# 41 RELATED PARTY TRANSACTIONS (continued)

### (d) 與其他國家控制實體之交易(續)

#### (d) Transactions with other state controlled entities (continued)

(ii) 投資證券

(ii) Investment securities

		2005 百萬港元 HK\$'million	2004 百萬港元 HK\$'million
年初結餘 一持至到期之證券 一備供銷售證券	Outstanding balance at the beginning of the year  – Held-to-maturity securities  – Available-for-sale securities	384 491	557 675
		875	1,232
年末結餘 一持至到期之證券 一備供銷售證券	Outstanding balance at the end of the year  – Held-to-maturity securities  – Available-for-sale securities	- 588	384 491
		588	875
本年度利息收入	Interest income	12	73

#### (iii) 應收其他銀行及金融機構

(iii) Due from other banks and financial institutions

		2005 百萬港元 HK\$'million	2004 百萬港元 HK\$'million
年初結餘	Outstanding balance at the beginning of the year	11,279	12,024
年末結餘	Outstanding balance at the end of the year	9,559	11,279
本年度其他收入	Other income	214	113

# (iv) 應付其他銀行及金融機構

(iv) Due to other banks and financial institutions

		2005 百萬港元 HK\$'million	2004 百萬港元 HK\$'million
年初結餘	Outstanding balance at the beginning of the year	15,290	20,457
年末結餘	Outstanding balance at the end of the year	22,501	15,290
本年度利息支出	Interest expense	822	288

# Notes to the Accounts

# 41 關連交易(續)

年末結餘

# 41 RELATED PARTY TRANSACTIONS (continued)

### (d) 與其他國家控制實體之交易(續)

#### (d) Transactions with other state controlled entities (continued)

(v) 應付客戶

(v) Due to customer

	н	2005 百萬港元 HK\$'million	2004 百萬港元 HK\$'million
年初結餘	Outstanding balance at the beginning of the year	2,391	1,827
年末結餘	Outstanding balance at the end of the year	2,952	2,391
本年度利息支出	Interest expense	119	11
(vi)	其他 (vi) Others		
	н	2005 百萬港元 HK\$'million	2004 百萬港元 HK\$'million
年初結餘	Outstanding balance at the beginning of the year	5,366	4,196
年末結餘	Outstanding balance at the end of the year	5,392	5,366
本年度其他支出	Other expenses	77	25
(vii)	資產負債表外風險 (vii) Off balance sheet exposures	5	
	н	2005 百萬港元 HK\$'million	2004 百萬港元 HK\$'million
年初結餘	Outstanding balance at the beginning of the year	16,516	18,203

Outstanding balance at the end of the year

17,053

16,516

# Notes to the Accounts

#### 42 收購附屬公司

於二零零五年八月十二日,本集團收購位於中國之 華商銀行100%股本。所收購公司於二零零五年八 月十二日至十二月三十一日期間為本集團貢獻經營 溢利4.900.000港元。

所收購資產及負債之詳情及由此所產生之商譽如下:

#### 42 ACQUISITION OF SUBSIDIARY

On 12 August 2005, the Group acquired 100% of the share capital of Chinese Mercantile Bank in China. The acquired company contributed operating profit of HK\$4.9 million to the Group for the period from 12 August to 31 December 2005.

The details of the assets and liabilities acquired and goodwill arising are as follows:

		千港元 HK\$'000
現金及現金等同項目	Cash and cash equivalents	645,617
在銀行及其他金融機構 之存款及貸款	Placements with and advances to banks and other financial institutions	948
客戶貸款	Loans and advances to customers	782,276
物業及設備(附註28)	Property, Plant and Equipment (Note 28)	64,432
其他資產	Other assets	11,090
銀行同業及其他金融機構	Deposits from banks and other	
之存款及結餘	financial institutions	(777,440)
客戶存款	Deposits from customers	(18,690)
其他負債	Other liabilities	(38,680)
商譽	Goodwill	41,164
		710,717
	Cost of acquisitions	(3,531)
加:所收購附屬公司之現金及	Add: Cash and cash equivalents in	
現金等同項目	subsidiary acquired	645,617
<b>山</b> 收購所產生之現金流量	Cash inflow on acquisition	642,086

#### 43 結算日後事項

### 收購有關中國工商銀行股份有限公司香港分 行信用卡業務之應收款項、利益及其他輔助 資產

於二零零六年二月二十一日,本銀行與中國工商銀 行訂立一份買賣協議,據此,本銀行同意向中國工 商銀行收購(1)於完成日期中國工商銀行香港分行 之港元信用卡戶口名下之所有信用卡應收款項及信 用卡相關分期貸款應收款項;(2)中國工商銀行香 港分行與信用卡持有人就上述信用卡應收款項及上 述分期貸款應收款項訂立之信用卡會員協議及分期 貸款協議項下之一切利益;及(3)若干信用卡相關 設備、信用卡積分換購禮品及使用中國工商銀行香 港分行之前用於處理信用卡相關數據之若干軟件程 序之利益。

#### 43 EVENTS AFTER THE BALANCE SHEET DATE

## Acquisition of receivables, benefits and other ancillary assets relating to the credit card business of Industrial and Commercial Bank of China Limited, Hong Kong Branch

On 21 February 2006, the Bank entered into a sale and purchase agreement with ICBC under which the Bank agreed to purchase from ICBC (1) all the credit card receivables under the Hong Kong dollar credit card accounts and the credit card related instalment loan receivables of ICBC, Hong Kong Branch as at the completion date, (2) all the benefits under the cardmembers' agreements and instalment loan agreements in relation to the above credit card receivables and the above instalment loan receivables made between ICBC, Hong Kong Branch and the cardholders; and (3) certain credit card related equipment, credit card bonus points redemption gifts and the benefit to use certain software programs previously used by ICBC, Hong Kong Branch in processing credit card related data.

# Notes to the Accounts

### 43 結算日後事項(續)

收購有關中國工商銀行股份有限公司香港分 行信用卡業務之應收款項、利益及其他輔助 資產(續)

應付中國工商銀行之現金代價應為下列各項之總和:

- 1. 於完成日期結束時以上述信用卡應收款項及 上述分期貸款應收款項之賬面值總額,扣除 任何信貸結餘總額;
- 設備及禮品於完成日期結束時之賬面值;及
- 於完成日期結束時信用卡業務之商業商譽 1.000.000港元;

減

- 中國工商銀行於完成日期結束時就信用卡累 計積分之責任之價值;及
- 截至完成日期結束時為止減值撥備之累計總 金額。

根據於二零零五年十二月三十一日之未經審核管理 賬目,代價之估計金額約為56,249,000港元。完成 計劃將不遲於二零零六年三月二十六日發生。

### 44 最終控股公司

中國工商銀行乃本銀行之最終控股公司。經中國國 務院批准,中國工商銀行已於二零零五年十月二十 八日整體改建為一家於中國成立之股份有限公司, 並更名為「中國工商銀行股份有限公司」。

## 45 財務報告之批准

本財務報告於二零零六年三月二十一日經董事會批 准。

# 43 EVENTS AFTER THE BALANCE SHEET DATE (continued)

Acquisition of receivables, benefits and other ancillary assets relating to the credit card business of Industrial and Commercial Bank of China Limited, Hong Kong Branch (continued)

The cash consideration payable to ICBC shall be the aggregate of the following as at the end of the completion date:

- the total of the book value of the above credit card receivables and the above instalment loan receivables, net of the aggregate amount of any credit balances;
- the book value of the equipment and the gift items; and
- HK\$1 million representing the commercial goodwill of the credit card business:

Less

- the value of ICBC's obligation in respect of bonus points accumulated in respect of the credit cards; and
- the total accumulated amount of provision for impairment.

The estimated amount of the consideration based on the unaudited management accounts as at 31 December 2005 is approximately HK\$56,249,000. Completion is scheduled to take place by no later than 26 March 2006.

### 44 ULTIMATE HOLDING COMPANY

ICBC is the ultimate holding company of the Bank. With the approval of the State Council of the PRC, ICBC has been reorganised into a joint stock company with limited liability in the PRC and was renamed Industrial and Commercial Bank of China Limited on 28 October 2005.

## 45 APPROVAL OF ACCOUNTS

The accounts were approved by the Board of Directors on 21 March 2006.

# Supplementary Financial Information

下列資料僅為賬目附加資料之部份,並不構成經審核賬 目任何部份。 The following information is disclosed as part of the accompanying information to the accounts and does not form part of the audited accounts.

#### 1 資本充足比率及流動資金比率

#### 1 CAPITAL ADEQUACY AND LIQUIDITY RATIOS

		2005	2004
資本充足比率	Capital adequacy ratio	15.8%	17.4%
經調整資本充足比率	Adjusted capital adequacy ratio	15.7%	17.4%
流動資金比率	Liquidity ratio	36.5%	37.8%

資本充足比率指本銀行、華比銀行、ICBC (Asia) Nominee Limited、ICBCA (C.I.) Limited及友聯中國業務管理有限公司於二零零四年十二月三十一日及本銀行、ICBC Asia Wa Pei Limited(前稱華比銀行)、ICBC (Asia) Nominee Limited、ICBCA (C.I.) Limited、友聯中國業務管理有限公司及華商銀行於二零零五年十二月三十一日按香港銀行業條例附表三編製之綜合比率。

經調整資本充足比率指本銀行、華比銀行、ICBC (Asia) Nominee Limited、ICBCA (C.I.) Limited及友聯中國業務管理有限公司於二零零四年十二月三十一日及本銀行、ICBC Asia Wa Pei Limited、ICBC (Asia) Nominee Limited、ICBCA (C.I.) Limited、友聯中國業務管理有限公司及華商銀行於二零零五年十二月三十一日按香港金融管理局頒佈之「維持充足資本應付市場風險」指引編製之綜合比率。經調整資本充足比率已計及於十二月三十一日之信貸及市場風險。

流動資金比率為本銀行及華比銀行截至二零零四年十二 月三十一日止年度及本銀行及華商銀行截至二零零五年 十二月三十一日止年度之財政年度內十二個月各曆月之 平均流動資金比率之簡單平均數計算,並已遵照香港銀 行條例附表四而編製。 The capital adequacy ratio represents the consolidated ratio of the Bank, Belgian Bank, ICBC (Asia) Nominee Limited, ICBCA (C.I.) Limited and UB China Business Management Company Limited as at 31 December 2004, and the Bank, ICBC Asia Wa Pei Limited (formerly known as Belgian Bank), ICBC (Asia) Nominee Limited, ICBCA (C.I.) Limited, UB China Business Management Company Limited and Chinese Mercantile Bank as at 31 December 2005, computed in accordance with the Third Schedule of the Hong Kong Banking Ordinance.

The adjusted capital adequacy ratio represents the consolidated ratio of the Bank, Belgian Bank, ICBC (Asia) Nominee Limited, ICBCA (C.I.) Limited and UB China Business Management Company Limited as at 31 December 2004, and the Bank, ICBC Asia Wa Pei Limited, ICBC (Asia) Nominee Limited, ICBCA (C.I.) Limited, UB China Business Management Company Limited and Chinese Mercantile Bank as at 31 December 2005, computed in accordance with the guideline "Maintenance of Adequate Capital Against Market Risks" issued by the Hong Kong Monetary Authority. The adjusted ratio takes into account both credit and market risk as at 31 December.

The liquidity ratio is calculated as the simple average of each calendar month's average liquidity ratio for the twelve months of the financial year of the Bank and Belgian Bank for the year ended 31 December 2004, and of the Bank and Chinese Mercantile Bank for the year ended 31 December 2005, computed in accordance with the Fourth Schedule of the Hong Kong Banking Ordinance.

# 扣減後之資本基礎組成部份

扣減後之資本基礎組成部份用作計算上述於十二月 三十一日之資本充足比率並填報予香港金融管理局 分析如下:

# **COMPONENTS OF CAPITAL BASE AFTER DEDUCTIONS**

The capital base after deductions used in the calculation of the above capital adequacy ratios as at 31 December and reported to the Hong Kong Monetary Authority is analysed as follows:

**木佳圃** 

		本第	
		Gro 2005 千港元 HK\$'000	2004 千港元 HK\$'000
核心資本: 繳足普通股股本 普通股溢價 可轉換優先股股份溢價 儲備 扣除:商譽	Core capital: Paid up ordinary share capital Ordinary share premium Convertible preference share premium Reserves Deduct: Goodwill	2,242,518 5,323,893 16,126 1,404,323 (936,520)	2,095,930 4,700,602 16,126 1,309,690 (870,514)
		8,050,340	7,251,834
合資格附加資本: 土地及土地權益之重估儲備 非持作買賣用途之證券 重估儲備	Eligible Supplementary capital:  Reserves on revaluation of land and interests in land Reserves on revaluation of holding of securities not held for trading purpose	18,917	77,420
一般呆賬準備金 已減值資產之組合減值準備 及法定儲備 永久後償債務 有限期後償債務	General provision for doubtful debts Collective impairment allowances for impaired assets and regulatory reserves Perpetual subordinated debts Term subordinated debts	561,611 1,930,612 3,408,163	503,535 - 1,932,904 3,415,325
合資格附加資本總額	Total eligible supplementary capital	5,851,482	5,926,794
扣減前之資本基礎總額	Total capital base before deductions	13,901,822	13,178,628
扣除: 持有附屬公司或控股公司之股份 對關連公司之風險承擔 持有非附屬公司百分之二十	Deductions: Shareholdings in subsidiaries or holding company Exposures to connected companies Equity investment of 20% or more in	(28,806) (580,761)	(15,202) (578,761)
或以上之股權	non-subsidiary companies	(14,508)	(14,508)
		(624,075)	(608,471)
扣減後之資本基礎總額	Total capital base after deductions	13,277,747	12,570,157

# Supplementary Financial Information

# 3 外幣持盤量

# 3 CURRENCY CONCENTRATIONS

倘每種貨幣佔總倉盤淨額 10%或以上均為外幣時, 須披露外幣倉盤淨額。 The net position in foreign currencies are disclosed when each currency constitutes 10% or more of the total net position of all foreign currencies.

二零零五年 As at 31 December 2005 十二月三十一日

		本集團					
			Group				
		美元	歐元	日圓	澳元	人民幣	總計
		US\$	Euro	JPY	AUD	RMB	Total
港元等值	Equivalent in Hong Kong dolla	rs <b>HK\$'000</b>	HK\$'000	HK\$'000	HK\$'000	HK\$'000	HK\$'000
現貨資產	Spot assets	45,309,000	-	1,806,000	-	274,000	47,389,000
現貨負債	Spot liabilities	(54,237,000)	-	(227,000)	-	(193,000)	(54,657,000)
遠期買入	Forward purchases	17,817,000	-	420,000	-	1,485,000	19,722,000
遠期賣出	Forward sales	(8,349,000)	-	(1,921,000)	-	(1,508,000)	(11,778,000)
期權盤淨額	Net option position	(16,000)	-	(1,000)	-	-	(17,000)
長盤淨額	Net long position	524,000	-	77,000	-	58,000	659,000

二零零四年 As at 31 December 2004 十二月三十一日

				本集	惠		
				Grou	qu		
		美元	歐元	日圓	澳元	人民幣	總計
		US\$	Euro	JPY	AUD	RMB	Total
港元等值	Equivalent in Hong Kong dollars	HK\$'000	HK\$'000	HK\$'000	HK\$'000	HK\$'000	HK\$'000
現貨資產	Spot assets	35,587,000	3,964,000	-	3,219,000	175,000	42,945,000
現貨負債	Spot liabilities	(51,425,000)	(1,852,000)	_	(3,178,000)	(116,000)	(56,571,000)
遠期買入	Forward purchases	27,449,000	482,000	-	131,000	1,296,000	29,358,000
遠期賣出	Forward sales	(11,622,000)	(2,598,000)	=	(159,000)	(1,294,000)	(15,673,000)
(短)/長盤淨額	Net (short)/long position	(11,000)	(4,000)	-	13,000	61,000	59,000

期權盤淨額乃採用香港金融管理局批准之「模式使用者」方法計算。

The net options position is calculated using the model user approach which has been approved by the Hong Kong Monetary Authority.

# Supplementary Financial Information

### 分類資料

#### (a) 客戶貸款

按行業分類之客戶貸款總額

### **SEGMENTAL INFORMATION**

#### (a) Loans and advances to customers

(i) Gross loans and advances to customers by industry sectors

本集團

		Gro	
		2005 千港元 HK\$'000	2004 千港元 HK\$'000
在香港使用之貸款	Loans for use in Hong Kong		
工商及金融	Industrial, commercial and financial		
一物業發展	<ul> <li>Property development</li> </ul>	4,202,630	2,694,880
一物業投資	<ul><li>Property investment</li></ul>	10,554,322	8,347,495
一金融企業	- Financial concerns	3,709,737	4,022,477
一股票經紀	<ul><li>Stockbrokers</li></ul>	91,305	19,159
一批發及零售業	<ul> <li>Wholesale and retail trade</li> </ul>	1,665,212	2,306,936
- 土木工程	<ul> <li>Civil engineering works</li> </ul>	830,649	665,885
-製造業	<ul> <li>Manufacturing</li> </ul>	6,195,831	6,354,464
<ul><li>一運輸及運輸設備</li></ul>	<ul> <li>Transport and transport equipment</li> </ul>	9,323,538	8,555,892
一電力、煤氣及通訊	<ul> <li>Electricity, gas and telecommunications</li> </ul>	1,140,181	1,378,126
一酒店、住宿及飲食業	<ul> <li>Hotels, boarding house and catering</li> </ul>	1,232,911	2,070,985
一其他	– Others	5,136,568	4,825,332
個人	Individuals		
-購買「居者有其屋計劃」、	- Loans for the purchase of flats in Home Ownership Scheme,		
「私人參建居屋計劃」及	Private Sector Participation Scheme and		
「租者置其屋計劃」樓宇之	貸款 Tenants Purchase Scheme	130,242	128,481
-購買其他住宅物業之貸款	<ul> <li>Loans for the purchase of other residential properties</li> </ul>	11,447,846	12,512,124
一信用咭貸款	<ul> <li>Credit card advance</li> </ul>	51,198	63,315
一其他	– Others	980,815	1,038,187
貿易融資	Trade finance	5,501,227	4,547,376
在香港以外使用之貸款	Loans for use outside Hong Kong	6,105,075	659,543
		68,299,287	60,190,657

(ii) 按區域分類之客戶貸款總額 於二零零五年十二月三十一日及二零零 四年十二月三十一日,本集團90%以上 客戶貸款、減值/不履約及逾期貸款之 交易方均位於香港。編撰本分析時,並 未計及與交易方處於不同國家之另一方 所作擔保之轉移風險。

(ii) Gross loans and advances to customers – By geographical

At 31 December 2005 and 31 December 2004, over 90% of the Group's loans and advances to customers, impaired/nonperforming loans and overdue loans were made to counterparties located in Hong Kong. In determining this analysis, it has not been taken into account of transfer of risk with respect to claims guaranteed by a party in a country different from that of the counterparty.

# Supplementary Financial Information

# 4 分類資料(續)

#### (b) 跨境申索

本集團按地區分析跨境申索。編撰本分析時, 已計及與交易方處於不同國家之另一方所作 擔保之任何轉移風險。佔總跨境申索10%以 上之地區列示如下:

# 4 SEGMENTAL INFORMATION (continued)

#### (b) Cross-border claims

The Group analyses cross-border claims by geographical area. In determining this analysis, it has been taken into account of any transfer of risk with respect to claims guaranteed by a party in a country different from that of the counterparty. Those areas which constitute 10% or more of the aggregate cross-border claims are as follows:

		本集團			
		Group			
		銀行同業及			
		其他金融機構			
		Banks and	公營機構		
		other	Public		
		financial	sector	其他	總計
		institutions	entities	Others	Total
		百萬港元	百萬港元	百萬港元	百萬港元
		HK\$ million	HK\$ million	HK\$ million	HK\$ million
於二零零五年十二月三十一日	As at 31 December 2005				
亞太區(不包括香港)	Asia Pacific excluding Hong Kong	10,659	483	8,569	19,711
北美及南美	North and South America	1,001	438	5,776	7,215
中東及非洲	Middle East and Africa	609	-	792	1,401
歐洲	Europe	20,334	97	1,049	21,480
E/// II	Larope	20,554		1,043	21,400
於二零零四年十二月三十一日	As at 31 December 2004				
亞太區(不包括香港)	Asia Pacific excluding Hong Kong	12,045	569	4,702	17,316
北美及南美	North and South America	838	303	3,865	5,006
歐洲	Europe	9,698	2,146	1,181	13,025
	•	*	· · · · · · · · · · · · · · · · · · ·		

# 附加財務資料 Supplementary Financial Information

# 逾期、重整貸款及收回資產

# 5 OVERDUE, RESCHEDULED ADVANCES AND **REPOSSESSED ASSETS**

- (a) 本集團客戶貸款之逾期部份總額分析如下:
- (a) The gross amount of the Group's advances to customers which have been overdue are analysed as follows:

					本集團 Group		個別	
		總貸款 Gross advances 千港元 HK\$'000	佔客戶貸款 百分比 Percentage of advances to customers	抵押品市值 Market value of collateral 千港元 HK\$'000	有抵押 金額 Secured amount 千港元 HK\$'000	無抵押 金額 Unsecured amount 千港元 HK\$'000	減值準備 Individual	專項撥備 Specific provision 千港元 HK\$'000
於二零零五年 十二月三十一日	At 31 December 2005							
六個月或以下但 超過三個月 一年或以下但	Six months or less but over three months One year or less but	105,922	0.2%	50,134	26,060	79,862	41,454	-
超過六個月超過一年	over six months  Over one year	94,553 136,180	0.1% 0.2%	22,797 21,114	12,039 13,326	82,514 122,854	69,171 107,994	- -
		336,655	0.5%	94,045	51,425	285,230	218,619	-
於二零零四年 十二月三十一日	At 31 December 2004							
六個月或以下但 超過三個月 一年或以下但	Six months or less but over three months One year or less but	35,488	0.1%	44,299	28,544	6,944	-	8,311
超過六個月	over six months	17,875	0.0%	21,287	14,308	3,567	_	4,133
超過一年	Over one year	425,329	0.7%	126,326	109,407	315,922	_	253,572
		478,692	0.8%	191,912	152,259	326,433	-	266,016

# 附加財務資料 Supplementary Financial Information

# 5 逾期、重整貸款及收回資產(續)

### (b) 本集團商業票據之逾期部份 總額分析如下:

# 5 OVERDUE, RESCHEDULED ADVANCES AND REPOSSESSED ASSETS (continued)

(b) The gross amount of the Group's trade bills which have been overdue are analysed as follows:

## 本集團 Group

		advances	佔客戶貸款 百分比 Percentage of advances to customers	抵押品市值 Market value of collateral 千港元 HK\$'000	有抵押 金額 Secured amount 千港元 HK\$'000	無抵押 金額 Unsecured amount 千港元 HK\$'000	個別 減值準備 Individual impairment allowance 千港元 HK\$'000	專項撥備 Specific provision 千港元 HK\$'000
於二零零五年	At 31 December 2005							
十二月三十一日 六個月或以下但	Six months or less but							
超過三個月	over three months	1,440	0.0%	2,295	1,440	_	1,440	_
一年或以下但	One year or less but	,		,	,		, -	
超過六個月	over six months	1,864	0.0%	-	-	1,864	1,962	-
超過一年	Over one year	-	0.0%	_	_	_	-	-
		3,304	0.0%	2,295	1,440	1,864	3,402	-
於二零零四年 十二月三十一日	At 31 December 2004							
六個月或以下但	Six months or less but							
超過三個月	over three months	_	-	_		_	-	-
一年或以下但	One year or less but							
超過六個月 超過一年	over six months Over one year	_	_	_	_	_	_	_
KE NE I	Over one year							
		-	-	_	-	-	_	_

於二零零五年十二月三十一日及二零零四年 十二月三十一日,並無逾期超過三個月之銀 行同業及其他金融機構貸款及債券。 At 31 December 2005 and 31 December 2004, there were no advances to banks and other financial institutions and debt securities which were overdue for over three months.

# Supplementary Financial Information

# 逾期、重整貸款及收回資產(續)

# 5 OVERDUE, RESCHEDULED ADVANCES AND REPOSSESSED ASSETS (continued)

#### (c) 重整貸款

#### (c) Rescheduled advances

本集團 Group

			佔客戶貸款 百分比		佔客戶貸款 百分比
		2005 千港元 HK\$'000	Percentage of advances to customers	2004 千港元 HK\$'000	Percentage of advances to customers
重整客戶貸款	Rescheduled advances to customers	68,749	0.1%	115,945	0.2%

根據修訂後還款條款逾期超過三個月之重整 貸款已列入上文(a)段之逾期貸款分析內。

於二零零五年十二月三十一日及二零零四年 十二月三十一日,並無重整銀行同業及其他 金融機構之貸款。

Rescheduled advances which have been overdue for more than three months under the revised repayment terms are included in the analysis of overdue advances in (a) above.

At 31 December 2005 and 31 December 2004, there were no rescheduled advances to banks and other financial institutions.

# (d) 其他逾期資產

#### (d) Other overdue assets

		本負	本集團		
		Gro	oup		
		2005 千港元 HK\$'000	2004 千港元 HK\$'000		
應計利息 一六個月或以下但超過三個月 一一年或以下但超過六個月 一超過一年	Accrued interest  - Six months or less but over three months  - One year or less but over six months  - Over one year	105 - 2	299 193 188		
重整資產	Rescheduled assets	107 152	680 370		
		259	1,050		

### (e) 收回資產

於二零零五年十二月三十一日,本集團之收 回資產之估計市值為9,110,000港元(二零零四 年:25,003,000港元)。

### (e) Repossessed assets

At 31 December 2005, the estimated market value of the repossessed assets of the Group amounted to HK\$9,110,000 (2004: HK\$25,003,000).

# Supplementary Financial Information

#### 6 風險管理

本集團已釐定一系列關於辨識、釐定、控制及監察 風險因素(包括信貸、流動資金、市場、息率、營 運和法律及規管風險)之策略及步驟。管理層及相 關功能委員會定期評審該等策略及步驟,而本集團 之內部稽核部亦會進行定期審查,確保能符合該等 策略及步驟。

#### (a) 信貸風險管理

信貸風險乃指本集團之借款人或交易方未能 或不願意履行其還款責任之風險。本集團已 制訂多項標準、政策及程序,並設立指定職 能部門控制及監察有關風險。

本集團深明信貸風險管理必須妥善有效,方可取得業務增長及提高本集團之資源效益。 管理層編製各項信貸政策及系統以識辨、集團 定及監控各項信貸風險。該過程確保本集團 對信貸諾持審慎態度,及早察覺及解決共潛 在問題,使損失降至最低。隨著合併後本銀 行擴大對中小企業之借貸業務,本銀行採取 或修訂適合此等風險監控之信貸政策及實務, 以維持有利之信貸水平及配合本銀行日漸滲 入中小企業領域之方向。

本集團高層次之信貸政策方針,由相關功能委員會負責制定、審閱及定期更新,發展,有問題則由董事會權衡市場及規管發展,加完配合日常審批情況及業務發展等因對實施,與一個人。 程序及慣例(隨著不斷改進、更新、資產品等的、 程序及慣例(隨著不斷改進、更新、資產品等批政策及補充借貸產品等批政策及補充借貸產品等的 以供內部控制及規管。鑑於Basel II資本協則 以供內部控制及規管。鑑於Basel II資本協則 以供內部控制及規管。鑑於Basel II資本 以供內部控制及規管。

#### 6 RISK MANAGEMENT

The Group has established policies and procedures for the identification, measurement, control and monitoring of risk factors (including credit, liquidity, market, interest rate, operational, legal and compliance risks). The management and the relevant functional committees review these policies and procedures on a regular basis, and the Group's Internal Audit Department also performs regular checks to ensure due compliance with policies and procedures.

#### (a) Credit risk management

Credit risk is the risk that a borrower or counterparty of the Group will be unable or unwilling to honour a repayment obligation. The Group has standards, policies and procedures and designated functional departments in place to control and monitor these risks.

The Group recognizes that sound credit risk management is essential to business growth and maximization of the return on Group's resources employed. The management has set credit policies and system to identify, measure, monitor and control risks inherent in the operation of various lending business. This process ensures prudence and enables potential problems to be detected and tackled earlier than otherwise, thereby minimizing business loss. With the enlarged lending operation of the Bank to SMEs after merging, credit policies and practice apposite to their risk monitoring are adopted or modified to maintain the desired credit standard and to cope with the Bank's increasing penetration into the SME sector.

High-level credit policies of the Group are set, reviewed and constantly updated by the relevant functional committees, and for prominent issues, by the Board of Director to take balanced accounts of the dynamic market situation, regulatory development, the Group's usual prudent lending practices and the latest business strategies. All these credit policies, processes and practices, as they are developed, updated, reviewed and revised, are written into Credit Manuals and supplementary lending product manuals for internal control and compliance purposes. Given the Basel II capital accord to be implemented in 2007, the Group has been adjusting its credit risk management practice in line with relevant guidelines releases of the Hong Kong Monetary Authority.

Credit authorities are delegated to individual approvers for maintaining efficiency and competitiveness. Except for small business loans and consumer loans, no business originator can singly approve any loan. The Group generally requires 'dual' approval whereby loan proposals shall require the approval by the Business Line and Credit Function jointly. Credit Function approvers also sit prominently in the Bank's Credit Committee, which approve all credit policies and large loans. Only the loan proposals approved by Credit Committee would be submitted to CEO's signature where it is needed

# Supplementary Financial Information

#### 風險管理(續) 6

#### (a) 信貸風險管理(續)

信貸風險管理部門乃本銀行授權執行信貸政 策之中央部門。此外,該部門亦提供獨立信 貸評估、審批後信貸管理及其他信貸監控等, 務求信貸過程符合管理層制訂之信貸政策及 指引。除獨立信貸評估及分層審批過程外, 信貸風險管理部亦就特定貸款組合或營運單 位進行定期信貸審核。為了保持獨立性,本 銀行信貸風險管理部直接向獨立於業務之副 總經理負責。

管理層竭盡所能,致力監控貸款組合之質素 及行為。本集團於二零零零年最後一季首次 引入內部信貸風險評級制度,以監察本集團 之貸款組合素質。新15級制度基於Basel II要 求而制定並於合併後投入運作,以整合兩家 銀行合併前各自已存在之信貸評級模式。經 過多年內部數據累積後,預期本集團將可更 進一步利用信貸統計數據,計算拖欠還款之 機會率,及實踐其他信貸風險管理程序(而新 信貸評級模式將成為其主要部分)。

# (b) 流動資金風險管理

流動資金風險乃指本集團於財務責任到期時 未能償債之風險。因此,流動資金風險管理 可確保本集團具備充足之現金流,務求以具 成本效益之方法應付一般及突發情況下之任 何財務責任,並同時遵守一切監管規定。為 管理流動資金風險,本集團已制定資產及流 動資金管理政策,並經由相關功能委員會審 閱,及得到董事會批核。本集團每日均緊密 管理及預測流動資金流向,務求讓財資部及 相關功能委員會按照市況波動迅速行動,並 且及時實行應變計劃。本集團按時做壓力測 試,以評估或然融資需求及採取相應補救措 施。本集團繼續發掘及拓展多項融資渠道, 以充分把握業務擴充機會。母公司中國工商 銀行在加強本銀行流動資金能力上提供之支 持,足證本銀行有雄厚資金實力。於截至二 零零五年十二月三十一日,本集團擁有總額 達約二佰五十億港元已發行存款證,為長期 資金提供抵押。

二零零五年之流動資金狀況依然充裕,平均 流動資金比率為36.5%(二零零四年平均: 37.8%),遠高於最低25%之法定要求。

#### RISK MANAGEMENT (continued)

#### (a) Credit risk management (continued)

Credit Risk Management Department is the centralized department in the Bank mandated to carry out credit policies. It performs independent credit assessment, post-approval credit administration and other credit control functions to ensure that the credit process complies with credit policies and guidelines laid down by the management. Apart from the independent credit assessment and matrix approval process, regular credit audits are conducted on specific loan portfolio or operating units in the credit process. To maintain its independence, the Credit Risk Management Department of the Bank has a direct reporting line to a Deputy General Manager independent of business.

The management spares no efforts in monitoring the quality and behavior of the loan portfolio. The Group's internal credit risk grading system was first introduced in the last guarter of 2000 to track the health of the Group's loan portfolio. A new 15-grade credit rating system built on Basel II - complaint attributes is adopted after the merger to align the two separate credit rating models of the two Banks that existed before the merger. With internal data being constantly enriched through years of experience, it is expected that the Group could make further use of the credit statistics to profile and track down credit risk migration, to measure loan default probabilities and to practise other credit risk management processes, of which the new credit rating model is substantially an integral part.

# (b) Liquidity risk management

Liquidity risk is the risk that the Group cannot meet its financial obligations as and when they fall due. Liquidity risk management is therefore to ensure adequate cash flows to meet all financial obligations under both normal and contingency circumstances in a cost-effective manner and within regulatory requirements. To manage liquidity risk, the Group has established asset and liquidity management policies which are reviewed by the relevant functional committees, with prominent issues approved by the Board of Directors. Liquidity is also managed and forecast on a daily basis to enable Treasury and Markets ("T&M") and the relevant functional committee to act proactively according to changing market conditions and to implement contingency plans on a timely basis. Stress tests are regularly performed to assess contingent funding needs, for which corresponding remedial measures are planned. The Group continues to explore and diversify funding channels to capitalise on opportunities for the Group's business expansion. Concrete funding availability is proven from the parent company, ICBC in strengthening our liquidity capability. As at 31 December, 2005, the Group has a total of approximately HKD25 billion certificates of deposit issued to secure longer term funding.

The liquidity position remained affluent throughout 2005 with an average liquidity ratio at 36.5% (Average for 2004: 37.8%), which was well above the statutory requirement of 25%.

# Supplementary Financial Information

#### 6 風險管理(續)

#### (c) 資本管理

本集團透過管理其資本,以有效執行其策略性業務計劃,及支持其增長及投資。本集團於二零零五年十二月三十一日之資本基礎水平及資本比率保持穩健,資本充足比率遠高於法定最低要求。本集團於二零零五年十二月三十一日之經調整一級及總資本充足比率分別為9.6%及15.7%。本集團不時調整其業務策略以優化其風險回報組合。

#### (d) 市場風險管理

市場風險是指資產、負債及資產負債表外持 倉額之市場息率及價格出現變動而導致之盈 虧風險。一般而言,本集團之市場風險與外 匯、債券及衍生工具之持倉額相關。大部分 在資產負債表外之衍生工具持倉額源自執行客戶指令及用作對沖之持倉額。

此外,多項可靠的財資系統已獲採用,以進 一步加強監管及監管各個職能。

於截至二零零五年十二月三十一日止期間,本集團源自市場風險相關業務之平均每日收益為324,000港元(二零零四年:130,000港元),而每日收益之標準偏差為573,000港元(二零零四年:484,000港元)。本集團逐步增加其市場風險活動,以輔補一直以來依賴貸款資產帶來收入。

#### 6 RISK MANAGEMENT (continued)

#### (c) Capital management

The Group manages its capital to execute its strategic business plans and support its growth and investments in an efficient way. The Group's level of capital base and capital ratio as at 31 December 2005 remained strong, with capital adequacy ratios well above the regulatory requirements. The Group's adjusted Tier 1 and total capital adequacy ratios were 9.6% and 15.7%, respectively as at 31 December 2005. The Group adjusts its business strategy from time to time to optimize its risk-return profile.

#### (d) Market risk management

Market risk is the risk that market rates and prices on assets, liabilities and off-balance sheet positions change, thus causing profits or losses. Generally, the Group's market risk is associated with its positions in foreign exchange, debt securities and derivatives. Most off-balance sheet derivative positions arise from the execution of customer-related orders and positions taken for hedging purpose.

Market risk exposure for different types of transactions is managed within risk limits and guidelines approved by the management and the Asset and Liability Management Committee ("ALCO"), and for prominent issues, by the Board of Directors. Exposures are measured and monitored against limits on positions, stop-loss, value-at-risk, sensitivity, delta, gamma, etc. Daily risk monitoring is carried out by an independent Middle Office Department, which ensures all dealing activities are conducted within approved limits. The Group's market risk exposures are reviewed by the ALCO and the Risk Management Committee. All exceptions to limits are reported to the ALCO. Stress tests are performed regularly to estimate the possible losses under extreme circumstances. The Group's Internal Audit Department also performs regular review and testing on dealing activities to ensure compliance with all internal guidelines.

Besides, various reputable treasury systems are being used to further strengthen the functions of control and monitoring.

The average daily revenue earned from the Group's market risk related activities during the period ended 31 December, 2005 was HK\$324,000 (2004: HK\$130,000) and the standard deviation for such daily revenue was HK\$573,000 (2004: HK\$484,000). The Group gradually increases its market risk activities to complement its conventional reliance on loan assets for revenue.

### 6 風險管理(續)

### (d) 市場風險管理(續)

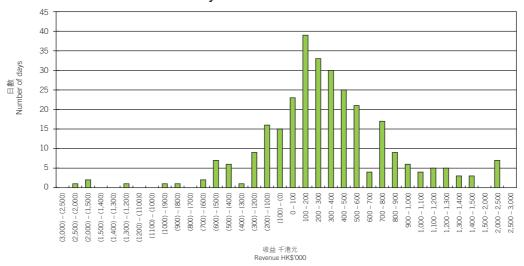
下列統計圖表列示本集團源自市場風險活動 之每日收益於二零零五年及二零零四年之分 佈情況。

### 6 RISK MANAGEMENT (continued)

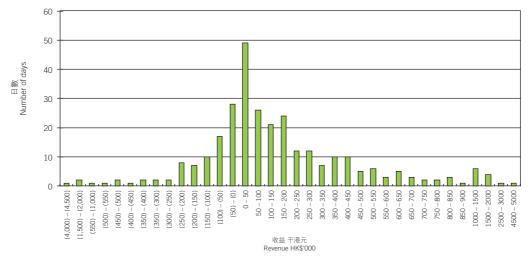
#### (d) Market risk management (continued)

The following histograms show the frequency distribution of daily revenues related to market risk activities of the Group in 2005 and 2004

截至二零零五年十二月三十一日止年度 For the year ended 31 December 2005



截至二零零四年十二月三十一日止年度 For the year ended 31 December 2004



# Supplementary Financial Information

#### 6 風險管理(續)

#### (e) 利率風險管理

利率風險乃指由於市場利率變動而對本集團 盈利狀況造成不利影響之風險。利率風險主 要源自期限錯配和計息資產及負債及收益曲 線變動。利率風險亦根據資產及負債委員會 批准及監控之風險限制管理,中枱風險管理 部亦會參與。

本集團透過資產負債表內和外之利率對沖工 具管理其利率風險。對沖業務之有效性定期 根據香港會計準則第39號之規定定期進行評 估。本集團之利率風險倉盤進一步定期報告 予風險管理委員會並由其仔細審查。

用以購買港元資產之外幣資金,一般會採用掉期或遠期貨幣兑換合約,以中和外匯風險。

#### (f) 營運風險管理

營運風險管理指因不足夠或失誤之內部程序、 人員、系統及外部事件而造成突如其來之別 務虧損之風險。每家商業機構均存在營運風險,分佈於各個不同層面。已採取更多之透 實施全面之內部監控制度,投購充足保險及 設置境外電腦後備設施,加上應變計劃及定 設置境外電腦後備設施,加上應變計劃及定 期測試,可減低該等風險。此外,本集團之 稽核部能有效偵察營運程序之任何違規情況, 亦可獨立而客觀地找出各營運層面不足及不 完善的地方。

#### (g) 法律及規管風險管理

法律及規管風險乃本集團因違反或不符合所 有與經營業務有關之適用法律、規則、內部 政策而可能遭受之法律及法規制裁、財務虧 損或名譽損失。

法律及合規職員就法律及法規發展給予管理層意見及協助其建立政策、程序及監控系統以確保符合法律及法規要求。該等職員會執行定期合規檢查,以使本集團能識別任何潛在違規事項及及時採取補救措施。該等職員亦每月發佈公告及至少每季度安排培訓以豐富全體職員法律及法規規定之知識,並就違規事項及法律及法規發展向風險管理委員會作出定期報告。

#### 6 RISK MANAGEMENT (continued)

#### (e) Interest rate risk management

Interest rate risk is the risk that the Group's position may be adversely affected by a change in market interest rates. Interest rate risk arises mainly from the maturity mismatch of interest bearing assets and liabilities and yield curve movement. Interest rate risk exposure is managed within risk limits approved and monitored by ALCO with the participation of the Middle Office Department.

The Group manages its interest rate risk by way of entering into on or off balance sheet interest risk hedging instruments. The effectiveness of the hedging activities is assessed regularly in accordance with the Hong Kong Accounting Standard 39. The Group's interest rate risk position is further regularly reported to and scrutinized by the Risk Management Committee.

Foreign currency funding used to fund Hong Kong dollar assets is normally hedged using currency swaps or forward exchange contracts to neutralize foreign exchange risk.

#### (f) Operational risk management

Operational risk is the risk of unexpected financial losses resulting from inadequate or failed internal processes, people, systems and from external events. It is inherent to every business organization and covers a wide spectrum of issues. Enhanced efforts in identifying and understanding the underlying operational risks in processes are taken. Such risk is mitigated through the implementation of comprehensive internal control systems, adequate insurance cover, offshore computer back-up sites and contingency plans with periodic drills. The Group's Internal Audit Department also plays an important role in detecting any deviations from operating procedures and identifying weaknesses at all operating levels independently and objectively.

#### (g) Legal and compliance risk management

Legal and compliance risk is the prospective risk of legal and regulatory sanctions, financial loss, or reputation loss that the Group may suffer as a result for violations of, or non-compliance with, all applicable laws, regulations, internal policies with respect to the conduct of business.

Legal and compliance staff members advise the management on the legal and regulatory developments and assist them in establishing policies, procedures and monitoring program to ensure compliance with the legal and regulatory requirements. They conduct regular compliance checking so that the Group can identify any potential non-compliance issue and take remedial action on a timely basis. They also issue monthly bulletin and arrange training at least quarterly to enrich the knowledge of all staff in the legal and regulatory requirements. Furthermore, regular reports on non-compliance issue and the legal and regulatory developments are made to the Risk Management Committee.

# 股東週年大會通告

# Notice of Annual General Meeting

茲通告中國工商銀行(亞洲)有限公司(「本銀行」)定於二 零零六年四月二十七日(星期四)上午十時正假座香港中 環花園道三號中國工商銀行大廈三十三樓舉行股東週年 大會,以討論下列事項:

- 一、 省覽截至二零零五年十二月三十一日止年度之經審 核賬項及董事會與核數師之報告書。
- 二、 宣佈派發末期股息。
- 三、選舉董事。
- 四、 通過截至二零零五年十二月三十一日止年度之董事
- 五、 委聘羅兵咸永道會計師事務所為本銀行之核數師, 並授權董事會釐定其酬金。

考慮及酌情以特別事項方式通過下列普通決議案(不論 是否予以修訂):

#### 六、「動議

- (a) 在下文(b)段之規限下,一般及無條件地批准 本銀行董事會於有關期間(按下文之定義)內, 行使本銀行一切權力以配發、發行及處理本 銀行股本中之額外股份,及作出或授出將須 或可能須行使上述權力之售股建議、協議或 購股權(包括可轉換為本銀行股份之認股權證、 債券及公司債券);
- (b) 本銀行董事會根據本文第(a)段所述之批准而 配發或同意有條件或無條件配發(不論是否根 據購股權或其他方式)本銀行股本中之股份總 額(根據(i)供股(按下文之定義);(ii)因根據本 銀行任何認股權證或可轉換為本銀行股份之 證券之條款行使認購權或換股權;(iii)根據本 銀行組織章程細則不時進行之任何以股代息 或類似安排,以配發股份代替股份的全部或 部份股息;或(iv)根據任何購股權計劃或當時 授納之類似安排,以向本銀行及/或其附屬 公司之僱員授予或發行本銀行股份或認購本 銀行股份權利除外),不得超過本銀行於本決 議案通過之日已發行股本面值總額之20%, 而上述批准亦受此數額限制;及

#### (c) 就本決議案而言:

「有關期間 | 乃指由本決議案通過之日起至下 列任何一項較早發生之期間:

(i) 本銀行下屆股東週年大會結束時;

NOTICE IS HEREBY GIVEN that the Annual General Meeting of the Members of Industrial and Commercial Bank of China (Asia) Limited (the "Bank") will be held at 33/F., ICBC Tower, 3 Garden Road, Central, Hong Kong on Thursday, 27 April 2006 at 10:00 a.m. for the following purposes:

- To receive and consider the audited Statement of Accounts and the Reports of the Directors and of the Auditors for the year ended 31 December 2005.
- To declare a final dividend.
- 3 To elect Directors.
- To approve the payment of Directors' fees for the year ended 31 December
- To appoint PricewaterhouseCoopers as the Auditors of the Bank and to authorize the Directors to fix their remuneration.

To consider and, if thought fit, pass with or without amendments the following Ordinary Resolutions by way of special business:

#### "THAT

- (a) subject to paragraph (b) below, the exercise by the Board of Directors of the Bank during the Relevant Period (as defined below) of all the powers of the Bank to allot, issue and deal with additional shares in the capital of the Bank, and to make or grant offers, agreements or options (including warrants, bonds and debentures convertible into shares of the Bank) which would or might require the exercise of such powers, be and is hereby generally and unconditionally approved;
- (b) the aggregate nominal amount of shares in the capital of the Bank allotted or agreed conditionally or unconditionally to be allotted (whether pursuant to an option or otherwise) by the Board of Directors of the Bank pursuant to the approval in paragraph (a) above, otherwise than pursuant to (i) a Rights Issue (as defined below); (ii) the exercise of rights of subscription or conversion under the terms of any warrants of the Bank or any securities which are convertible into shares of the Bank; (iii) any script dividend or similar arrangement providing for the allotment of shares in lieu of the whole or part of a dividend on shares of the Bank pursuant to the Articles of Association of the Bank from time to time: or (iv) any option scheme or similar arrangement for the time being adopted for the grant or issue to employees of the Bank, and/or any of its subsidiaries of shares or rights to acquire shares of the Bank, shall not exceed 20% of the aggregate nominal amount of the share capital of the Bank in issue as at the date of passing of this Resolution and the said approval shall be limited accordingly; and
- (c) for the purpose of this Resolution:
  - "Relevant Period" means the period from the passing of this Resolution until whichever is the earlier of:
  - the conclusion of the next Annual General Meeting of the Bank;

# 股東週年大會通告

# Notice of Annual General Meeting

- (ii) 依照本銀行之組織章程細則或公司條例 規定本銀行須召開下屆股東週年大會期 限屆滿之日:或
- (iii) 本決議案所授予之權力經由本銀行股東 在股東大會上通過普通決議案將之撤銷 或修訂之日。

「供股」乃指於本銀行董事會在指定之期間內,向某一指定記錄日期名列於股東名冊內之本銀行股份持有人,按其當時持股比例或股份類別提呈發售本銀行股份(惟本銀行董事可在必要或權宜時就零碎股權或經考慮適用於本銀行之任何地區之法例所定之任何限制或責任,或任何認可管制機構或證券交易所之規定,取消此方面之權利或另作安排)。」

#### 七、「動議

- (a) 在下文(b)段之規限下,一般及無條件地批准 本銀行董事會於有關期間(按下文之定義)內, 在符合所有適用法例及不時修訂之香港聯合 交易所有限公司證券上市規則之規定下,行 使本銀行一切權力購回本銀行股本中之股份;
- (b) 本銀行根據上文(a)段所述之批准可能購回之本銀行股本中之股份面值總額,不得超過本銀行於本決議案通過之日已發行股本面值總額之10%,而上述批准亦須受此數額限制;及
- (c) 就本決議案而言:

「有關期間」乃指由本決議案通過之日起至下 列任何一項較早發生之期間:

- (i) 本銀行下屆股東週年大會結束時;
- (ii) 依照本銀行之組織章程細則或公司條例 規定本銀行須召開下屆股東週年大會期 限屆滿之日:或
- (iii) 本決議案所授予之權力經由本銀行股東 在股東大會上通過普通決議案將之撤銷 或修訂之日。」
- 八、「動議待載列於召開本大會之通告(「本通告」)(本 決議案為其一部份)內之第六及第七項普通決議案 獲通過後,擴大根據本通告所載列之第六項決議案

- (ii) the expiration of the period within which the next Annual General Meeting of the Bank is required by the Articles of Association of the Bank or the Companies Ordinance to be held: or
- (iii) the revocation or variation of the authority given under this Resolution by an ordinary resolution of the shareholders of the Bank in general meeting.

"Rights Issue" means an offer of shares of the Bank open for a period fixed by the Board of Directors of the Bank to holders of shares of the Bank whose names appear on the register of members of the Bank on a fixed record date in proportion to their then holdings of such shares or class thereof (subject to such exclusions or other arrangements as the Directors of the Bank may deem necessary or expedient in relation to fractional entitlements or having regard to any restrictions or obligations under the laws of, or the requirements of any recognized regulatory body or any stock exchange in, any territory applicable to the Bank)."

#### 7. "**THAT**

- (a) subject to paragraph (b) below, the exercise by the Board of Directors of the Bank during the Relevant Period (as defined below) of all the powers of the Bank to repurchase shares in the capital of the Bank, subject to and in accordance with all applicable laws and the requirements of the Rules Governing the Listing of Securities on The Stock Exchange of Hong Kong Limited as amended from time to time, be and is hereby generally and unconditionally approved;
- (b) the aggregate nominal amount of shares in the capital of the Bank which may be repurchased by the Bank pursuant to the approval in paragraph (a) above shall not exceed 10% of the aggregate nominal amount of the issued share capital of the Bank as at the date of passing of this Resolution, and the said approval shall be limited accordingly; and
- (c) for the purpose of this Resolution:

"Relevant Period" means the period from the passing of this Resolution until whichever is the earlier of:

- the conclusion of the next Annual General Meeting of the Bank:
- (ii) the expiration of the period within which the next Annual General Meeting of the Bank is required by the Articles of Association of the Bank or the Companies Ordinance to be held: or
- (iii) the revocation or variation of the authority given under this Resolution by an ordinary resolution of the shareholders of the Bank in general meeting."
- 8. "THAT, conditional upon the passing of the Ordinary Resolution Nos. 6 and 7 as set out in the notice convening this Meeting of which this Resolution forms part (the "Notice"), the general mandate granted to the Directors of the Bank and for the time being in force to exercise the

# 股東週年大會通告

# Notice of Annual General Meeting

所授予本銀行董事根據其時生效之一般性授權,以 配發、發行及處理本銀行額外股份之權力,將相當 於本銀行根據本通告所載列之第七項決議案所授出 之授權而購回之本銀行股本之股份總面值納入其中, 惟購回股份之數額不得超過本銀行於決議案通過之 日已發行股本面值總額之10%。」

> 承董事會命 公司秘書 鄭佩玲

香港,二零零六年三月二十一日

附註:

- 有權出席大會並於會上投票之股東均有權委派一名或最多 (a) 兩名受委代表代其出席及投票表決。倘超過一名受委代表 獲委任,則須就獲委任之每名受委代表列明股份之數目及 類別。受委代表毋須為本銀行之股東。
- 代表委任表格, 連同經簽署之授權書或其他授權文件(如 有) 或經由公證人簽署證明之有關授權書,須於大會或其 任何續會指定舉行時間四十八小時前交回本銀行之股份過 戶登記處,登捷時有限公司,地址為香港灣仔皇后大道東 二十八號金鐘匯中心二十六樓,方為有效。填妥及交回代 表委任表格後,股東仍可親自出席大會或其任何續會,並 於會上投票。
- 本銀行將由二零零六年四月二十一日(星期五)至二零零 六年四月二十七日(星期四)(包括首尾兩天),暫停辦理 股份過戶登記手續。為符合資格享有是次股息分派,過戶 表格連同有關股票,須於二零零六年四月二十日(星期四) 下午四時正前送抵本銀行之股份過戶登記處登捷時有限公 司,地址為香港灣仔皇后大道東二十八號金鐘匯中心二十
- 一份載有關於重選董事之詳情以及香港聯合交易所有限公 司證券上市規則(「上市規則」)規定之有關第七項普通決 議案之説明函件,將連同本銀行二零零五年年報一併寄發 予本銀行之股東。
- 就上述第六及第七項普通決議案,本銀行現正按照公司條 例及上市規則徵求股東批准一般授權,以便本銀行有需要 發行新股份或購回本銀行任何現有股份時,本銀行董事會 可靈活運用酌情權配發及發行最多達本銀行已發行股本20% 之股份,連同本銀行根據第七項普通決議案所述之一般授 權 購回 之股 份數 目( 詳 情載 述於 第六、 七及 八項 普通 決議 案)。

於本通告刊發日期,董事會成員包括執行董事朱琦先生、 黃遠輝先生及張懿先生,非執行董事姜建清博士、王麗 麗女士、陳愛平先生及Damis Jacobus Ziengs先生,以 及獨立非執行董事王于漸教授, SBS, JP、徐耀華先生 及袁金浩先生。

powers of the Bank to allot, issue and deal with additional shares pursuant to the Ordinary Resolution No. 6 set out in the Notice be and is hereby extended by the addition thereto of an amount representing the aggregate nominal amount of shares in the capital of the Bank repurchased by the Bank under the authority granted to the Board of Directors of the Bank pursuant to the Ordinary Resolution No. 7 set out in the Notice, provided that such amount of shares so repurchased shall not exceed 10 per cent. of the aggregate nominal amount of the issued share capital of the Bank at the date of the said Ordinary Resolution."

> By Order of the Board Cheng Pui Ling, Cathy Company Secretary

Hong Kong, 21 March 2006

Notes:

- A member entitled to attend and vote at the meeting is entitled to appoint one or a maximum of two proxies to attend and, on a poll, to vote on his behalf. If more than one proxy is so appointed, the appointment shall specify the number and class of shares in respect of which each such proxy is so appointed. A proxy need not be a member of the Bank.
- To be valid, a form of proxy, together with the power of attorney or other authority (if any) under which it is signed, or a notarially certified copy of such power of attorney, must be lodged with the Bank's Share Registrars, Tengis Limited at 26/F., Tesbury Centre, 28 Queen's Road East, Wanchai, Hong Kong, not less than 48 hours before the time appointed for holding the meeting (or any adjournment thereof) and in default the proxy shall not be treated as valid. Completion and return of a form of proxy will not preclude members from attending in person and voting at the meeting or any adjournment thereof should they so wish.
- The register of members of the Bank will be closed from Friday, 21 April 2006 to Thursday, 27 April 2006, both days inclusive, during which period no transfer of shares will be registered. In order to qualify for the proposed dividend, all transfers, accompanied by the relevant share certificates, must be lodged for registration with the Bank's Share Registrars, Tengis Limited at 26/F., Tesbury Centre, 28 Queen's Road East, Wanchai, Hong Kong before 4:00 p.m. on Thursday, 20 April 2006.
- A circular containing details in respect of the re-election of Directors and an explanatory statement (as required by the Rules Governing the Listing of Securities on The Stock Exchange of Hong Kong Limited (the "Listing Rules")) in relation to the Ordinary Resolution No. 7 will be sent to the Bank's shareholders together with the 2005 Annual Report of the Bank.
- In connection with the Ordinary Resolution Nos. 6 and 7 above, approval is being sought from members, as a general mandate in compliance with the Companies Ordinance and the Listing Rules, so that in the event it becomes desirable for the Bank to issue any new shares or to repurchase any existing shares of the Bank, the Board of Directors of the Bank are given the flexibility and discretion to allot and issue new shares up to 20% of the issued share capital of the Bank, together with such number of shares as may be repurchased by the Bank pursuant to the general mandate under the Ordinary Resolution No. 7, as more particularly described in the Ordinary Resolution Nos. 6, 7 and 8.

As at the date of this notice, the Board of Directors comprises Mr. Zhu Qi, Mr. Wong Yuen Fai and Mr. Zhang Yi as executive directors, Dr. Jiang Jianqing, Ms. Wang Lili, Mr. Chen Aiping and Mr. Damis Jacobus Ziengs as non-executive directors and Professor Wong Yue Chim, Richard, SBS, JP, Mr. Tsui Yiu Wa, Alec and Mr. Yuen Kam Ho, George as independent non-executive directors.

# 分析員 Analyst Coverage

公司名稱 Company Name	姓名 Name	電郵 Email	電話 Tel	傳真 Fax
貝爾斯登亞洲有限公司 Bear Stearns Asia Limited	何偉華 Patrick W. W. Ho	pho@bear.com	2593 2700	2593 2873
法國巴黎百富勤證券有限公司 BNP Paribas Peregrine Securities Limited	陳昔典 Steven S. T. Chan	steven.chan@peregrine.bnpparibas.com	2825 1154	2845 2232
中銀國際研究有限公司 BOCI Research Limited	駱志恒 Anthony Lok	anthony.lok@bocigroup.com	2905 2108	2147 9513
Capital Intelligence (Cyprus) Ltd.	李啟昌 George Lee	george.lee@ciratings.com	2581 0122	2581 2578
時富證券研究有限公司 CASH Research Limited	利新民 Ken Lee	ken.lee@cash.com.hk	2287 8853	2820 0646
嘉誠亞洲有限公司 Cazenove Asia Limited	陳國柱 Grant Chan	grant.chan@cazenove.com	2123 0368	2868 1411
建銀國際 CCB International Securities Ltd	黎少霞 Bonnie Lai	bonniel@ccbintl.com	2532 6191	2918 1885
中國光大資料研究有限公司 China Everbright Research Limited	唐 焱 Tony Tong	tangy@hk.ebchina.com	2530 8310	2537 1065
花旗環球金融亞洲有限公司 Citigroup Global Markets Asia Limited	John Caparusso	john.caparusso@citigroup.com	2501 2797	2521 5350
里昂證券有限公司 CLSA Limited	陳志銘 Dominic Chan	dominic.chan@clsa.com	2600 8510	2845 9844
京華山一國際 (香港) 有限公司 Core Pacific – Yamaichi International (H.K.) Limited	尤浩然 Kent Yau	kent.yau@cpy.com.hk	2826 0004	2536 9916
瑞士信貸(香港) 有限公司 Credit Suisse (Hong Kong) Limited	梁競之 Jay C Luong	jay.luong@credit-suisse.com	2101 7167	2284 7167
群益證券 (香港) 有限 公司 CSC Securities (HK) Limited	陳宋恩 Philip S. Y. Chan	philip_sychan@e-capital.com.hk	2105 1105	2105 1196
DBS 唯高達香港有限公司 DBS Vickers (Hong Kong) Limited	黎潔瑩 Jasmine Lai	jasmine_lai@hk.dbsvickers.com	2971 1926	2521 1812
德意志銀行香港分行 Deutsche Bank AG, Hong Kong Branch	蔡尚慶 Alan Chua	alan.chua@db.com	2203 6231	2203 6921
惠譽國際評級有限公司 Fitch (Hong Kong) Ltd.	連少明 Kate Lin	kate.lin@fitchratings.com	2263 9595	2973 6293
高盛(亞洲) 有限責任公司 Goldman Sachs (Asia) L.L.C.	林達威 Darwin Lam	darwin.lam@gs.com	2978 0528	2978 1681
工商東亞證券亞洲有限公司 CEA Securities Asia Limited	韓致立 Ernie Hon	ehon@icea.com.hk	2231 8703	2525 8473
摩根大通證券 (亞太) 有限公司 J.P. Morgan Securities (Asia Pacific) Limited	陳志豐 Michael Chan	michael.cf.chan@jpmorgan.com	2800 8592	2810 8511
美國雷曼兄弟亞洲投資有限公司 Lehman Brothers Asia Limited	余明麗 Tracy Yu	tracy.yu@lehman.com	2252 6183	2372 5183
美林集團 (亞太區) Merrill Lynch (Asia Pacific) Limited	史思達 Alistair Scarff	alistair_scarff@ml.com	2536 3966	2536 3435
野村國際 (香港) 有限 公司 Nomura International (Hong Kong) Limited	陳永德 Kevin Chan	kevin.chan@hk.nomura.com	2536 1832	2536 1820
南華資料研究有限公司 South China Research Ltd.	龐國鴻 Patrick Pong	patrickp@sctrade.com	2820 6321	2845 5868
新鴻基投資服務有限公司 Sun Hung Kai Investment Services Ltd.	嚴政緯 Kevin Yim	kevin.yim@shkco.com	2822 5022	2822 5502
金鼎綜合 證券 (香港) 有限公司 TIS Securities (HK) Limited	吳豐雅 Beverly F.N. Ng	beverly@tishk.com.hk	2160 2878	2501 5637
滙盈證券有限公司 VC Brokerage Ltd	余永洪 Benny Yu	bennyyu@vcgroup.com.hk	2913 6702	2868 1501
大福資料研究有限公司 Tai Fook Research Limited	李健雄 Paul K. H. Lee	khlee@taifook.com	2801 2637	2869 7737

# Branches, Subsidiaries and Associate

#### 總辦事處

香港中環花園道3號 中國工商銀行大廈33樓 電話:2588 1188 圖文傳真:2805 1160 電訊:73264 ICBCA HX

郵箱:香港郵政總局信箱872號 環球銀行。UBHKHKHH

網址: http://www.icbcasia.com

#### 投資服務中心

香港上環德輔道中317-319號

啓德商業大廈2樓 電話:2534 3077

### 分行 一 香港島區

#### ■ 西環分行

香港西營盤皇后大道西242-244號 電話: 2559 8166

# ■上環分行

香港上環德輔道中317-319號 啓德商業大廈地下F舖 電話: 2543 3866

#### ■皇后大道中分行

香港中環皇后大道中122-126號

電話: 2534 3333

### ■中環分行

香港中環砵典乍街10號地下至2樓

電話: 2840 5840

#### ■堅道分行

香港堅道22號廣堅大廈地下

電話: 2526 6278

### ■灣仔分行

香港灣仔軒尼詩道117-123號

電話: 2527 3711

#### ■軒尼詩道分行

香港銅鑼灣軒尼詩道468號 金聯商業中心地下2A號舖 電話:2834 6148

#### ■跑馬地分行

香港跑馬地景光街23號 電話: 2575 5720

#### **HEADQUARTERS**

33/F., ICBC Tower 3 Garden Road, Central,

Hong Kong

Telephone: 2588 1188 Facsimile: 2805 1166 Telex: 73264 ICBCA HX Post Box: GPO Box 872 SWIFT: UBHKHKHH

Website: http://www.icbcasia.com

#### INVESTMENT SERVICE CENTRE

2/F., Kai Tak Commercial Building,

317-319 Des Voeux Road Central, Sheung Wan,

Hong Kong

Telephone: 2534 3077

#### **BRANCHES** — Hong Kong Island

#### West Point Branch

242-244 Queen's Road West, Sai Ying Pun,

Hong Kong

Telephone: 2559 8166

#### Sheung Wan Branch

Shop F, G/F., Kai Tak Commercial Building, 317-319 Des Voeux Road Central, Sheung Wan,

Hong Kong

Telephone: 2543 3866

#### Queen's Road Central Branch

122-126 Queen's Road Central, Central,

Hong Kong

Telephone: 2534 3333

#### Central Branch

G/F-2/F., 10 Pottinger Street, Central,

Hong Kong

Telephone: 2840 5840

### Caine Road Branch

G/F., Caine Building, 22 Caine Road,

Hong Kong

Telephone: 2526 6278

#### Wanchai Branch

117-123 Hennessy Road, Wanchai,

Hong Kong

Telephone: 2527 3711

### Hennessy Road Branch

Shop 2A, G/F. & Basement, Cameron Commercial Centre, 468 Hennessy Road, Causeway Bay,

Hong Kong

Telephone: 2834 6148

### Happy Valley Branch

23 King Kwong Street, Happy Valley,

Hong Kong

Telephone: 2575 5720

# Branches, Subsidiaries and Associate

#### 銅鑼灣分行

香港銅鑼灣渣甸街50號 渣甸中心A舖 電話: 2504 5888

#### ■電氣道分行

香港天后電氣道113-115號 電話:25700388

#### ■城市花園分行

香港北角電氣道233號 城市中心商場23號舖 電話:28873811

#### ■ 北角分行

香港北角英皇道318-328號 恆英大廈地下B2號舖 電話: 2503 2993

#### ■ 鰂魚涌分行

香港鰂魚涌英皇道1036-1040號地下 電話: 2563 8724

#### ■ 筲箕灣分行

香港筲箕灣道195號 電話:2568 5730

# 分行 一 九龍區

#### ■ 尖沙咀東分行

九龍尖沙咀漆咸道南39號 鐵路大廈地下B鋪 電話:3510 1000

#### ■ 尖沙咀分行

九龍尖沙咀漢口道5-15號 漢口中心地下6-7號舖 電話:2369 5329

#### ■ 佐敦分行

九龍佐敦柯士甸道83號 柯士甸廣場地下1C及1D號舖 電話:2376 1822

■ 油麻地分行九龍油麻地彌敦道542號電話:2771 6060

#### ■ 旺角分行

九龍旺角彌敦道721-725號 華比銀行大廈地下 電話: 2309 7700

#### Causeway Bay Branch

Shop A, G/F., Jardine Center, 50 Jardine's Bazaar, Causeway Bay, Hong Kong Telephone: 2504 5888

#### ....

■ Electric Road Branch 113-115 Electric Road, Tin Hau, Hong Kong Telephone: 2570 0388

#### City Garden Branch

Shop Unit 23, G/F., Maximall, City Garden, 233 Electric Road, North Point, Hong Kong

Telephone: 2887 3811

#### North Point Branch

Shop B2, G/F., Hang Ying House, 318-328 King's Road, North Point, Hong Kong

Telephone: 2503 2993

#### Quarry Bay Branch

G/F., 1036-1040 King's Road, Quarry Bay, Hong Kong

Telephone: 2563 8724

#### Shau Kei Wan Branch

195 Shau Kei Wan Road, Hong Kong

Telephone: 2568 5730

### **BRANCHES** — Kowloon

#### Tsimshatsui East Branch

Shop B, G/F., Railway Plaza, 39 Chatham Road South, Tsimshatsui, Kowloon

Telephone: 3510 1000

#### Tsim Sha Tsui Branch

Shop 6-7, G/F., Hankow Centre, 5-15 Hankow Road, Tsimshatsui, Kowloon

Telephone: 2369 5329

#### Jordan Branch

Shop 1C & 1D, G/F., Austin Plaza, 83 Austin Road, Jordan, Kowloon

Telephone: 2376 1822

#### Yaumatei Branch

542 Nathan Road, Yaumatei, Kowloon

Telephone: 2771 6060

#### Mongkok Branch

G/F., Belgian Bank Building, 721-725 Nathan Road, Mongkok, Kowloon

Telephone: 2309 7700

# Branches, Subsidiaries and Associate

#### ■ 太子分行

九龍旺角彌敦道777號 電話:2380 3008

#### ■ 深水埗分行

九龍深水埗荔枝角道290號地下電話: 2725 5133

#### ■ 南昌街分行

九龍深水埗南昌街81-95號 南昌中心地下10-12號舖 電話:2361 8802

#### ■荔枝角分行

九龍荔枝角長沙灣道833號 長沙灣廣場地下G06號舖 電話:27418787

### ■ 愛民分行

九龍何文田愛民邨商場F18-F19號舖

電話: 2713 9261

#### ■ 土瓜灣分行

九龍土瓜灣道287-289號地下

電話: 2715 1808

#### ■木廠街分行

九龍土瓜灣木廠街12-14號 電話:27145151

#### ■ 新蒲崗分行

九龍新蒲崗寧遠街3-23號 越秀廣場G10號舖 電話:2325 5387

#### ■康寧道分行

九龍觀塘康寧道58號 電話:2797 2683

#### 觀塘分行

九龍觀塘開源道50號 利寶時中心地下 電話: 2342 0103

### 分行 — 新界區

#### ■將軍澳分行

新界將軍澳欣景路8號

新都城中心2期商場2樓2011-2012號舖

電話:3194 3382

#### ■ 葵涌分行

新界葵涌和宜合道63號 麗晶中心A座G02 電話: 2420 9288

#### Prince Edward Branch

777 Nathan Road, Mongkok,

Kowloon

Telephone: 2380 3008

#### Shamshuipo Branch

G/F., 290 Lai Chi Kok Road, Shamshuipo,

Kowloon

Telephone: 2725 5133

#### Nam Cheong Street Branch

Shops 10-12, G/F., Nam Cheong Centre, 81-95 Nam Cheong Street, Shamshuipo,

Kowloon

Telephone: 2361 8802

#### Lai Chi Kok Branch

Shop G06, G/F., Cheung Sha Wan Plaza, 833 Cheung Sha Wan Road, Lai Chi Kok,

Kowloon

Telephone: 2741 8787

#### Oi Man Branch

Shop F18 & F19, Oi Man Commercial Complex,

Oi Man Estate, Homantin,

Kowloon

Telephone: 2713 9261

### To Kwa Wan Branch

G/F., 287-289 To Kwa Wan Road,

Kowloon

Telephone: 2715 1808

#### Mok Cheong Street Branch

12-14 Mok Cheong Street, Tokwawan,

Kowloon

Telephone: 2714 5151

### San Po Kong Branch

Shop G10, Yue Xiu Plaza,

3-23 Ning Yuen Street, San Po Kong,

Kowloon

Telephone: 2325 5387

### Hong Ning Road Branch

58 Hong Ning Road, Kwun Tong,

Kowloon

Telephone: 2797 2683

#### Kwun Tong Branch

G/F., Lemmi Centre,

50 Hoi Yuen Road, Kwun Tong,

Kowloon

Telephone: 2342 0103

#### **BRANCHES** — New Territories

# Tseung Kwan O Branch

Shop Nos. 2011-2012, Level 2, Metro City, Plaza II,

8 Yan King Road, Tseung Kwan O,

New Territories

Telephone: 3194 3382

#### Kwai Chung Branch

Unit G02, Tower A, Regent Centre, 63 Wo Yi Hop Road, Kwai Chung,

New Territories

Telephone: 2420 9288

# Branches, Subsidiaries and Associate

#### ■ 荃灣青山公路分行

新界荃灣青山道423-427號地下 電話: 2492 0167

## ■ 沙咀道分行

新界荃灣沙咀道297-313號 眾安大廈地下4號舖 電話:2439 9278

#### ■ 屯門分行

新界屯門天后路18號

南豐工業城中央服務大樓217號A-F

電話:2466 8161

#### ■ 大興分行

新界屯門大興邨商場21-23號舖 電話: 2462 2400

#### ■元朗分行

新界元朗青山道197-199號地下 電話: 2442 5005

#### ■ 太和分行

新界大埔太和商場2樓216號舖電話:2650 2986

### ■大埔分行

新界大埔廣福道9號 電話:2638 3199

#### ■ 沙田分行

新界沙田中心3樓22J號舖 電話:2693 3330

#### 海外分行

### ■ 開曼群島分行

P.O. Box 501, Scotiabank Centre, 6 Cardinal Avenue, George Town,

Grand Cayman, Cayman Islands,

British West Indies

#### 附屬公司

華商銀行

工銀亞洲金業有限公司

工銀亞洲期貨有限公司 ICBC (Asia) Nominee Limited

工銀亞洲証券有限公司

工銀亞洲信託有限公司

ICBC (Asia) Wa Pei Nominees Limited

ICBC Asia Wa Pei Limited

(前稱華比銀行\*) ICBCA (C.I.) Limited

友聯中國業務管理有限公司

# 聯營公司

中國平安保險(香港)有限公司

\* 僅供識別

#### Tsuen Wan Castle Peak Road Branch

G/F., 423-427 Castle Peak Road, Tsuen Wan, New Territories Telephone: 2492 0167

### Sha Tsui Road Branch

Shop 4, G/F., Chung On Building, 297-313 Sha Tsui Road, Tsuen Wan,

New Territories Telephone: 2439 9278

#### Tuen Mun Branch

217 A-F Central Services Building, Nan Fung Industrial City, 18 Tin Hau Road, Tuen Mun, New Territories Telephone: 2466 8161

#### Tai Hing Branch

Shop 21-23 Tai Hing Commercial Complex, Tai Hing Estate, Tuen Mun, New Territories Telephone: 2462 2400

#### Yuen Long Branch

G/F., 197-199 Castle Peak Road, Yuen Long, New Territories Telephone: 2442 5005

#### Tai Wo Branch

Shop 216, 2/F., Tai Wo Shopping Centre, Tai Wo Estate, Tai Po, New Territories Telephone: 2650 2986

### Tai Po Branch

9 Kwong Fuk Road, Tai Po, New Territories Telephone: 2638 3199

#### Shatin Branch

Shop 22J, Level 3, Shatin Centre, New Territories Telephone: 2693 3330

#### **OVERSEAS BRANCH**

### Cayman Islands Branch

P.O. Box 501, Scotiabank Centre, 6 Cardinal Avenue, George Town, Grand Cayman, Cayman Islands, British West Indies

#### **SUBSIDIARIES**

Chinese Mercantile Bank

ICBC (Asia) Bullion Company Limited

ICBC (Asia) Futures Limited

ICBC (Asia) Nominee Limited

ICBC (Asia) Securities Limited

ICBC (Asia) Trustee Company Limited

ICBC (Asia) Wa Pei Nominees Limited

ICBC Asia Wa Pei Limited

(formerly known as Belgian Bank)

ICBCA (C.Í.) Limited

UB China Business Management Co. Ltd.

### ASSOCIATE

China Ping An Insurance (Hong Kong) Company Limited